UNITED STATES SECURITIES AND EXCHANGE COMMISSION WASHINGTON, D.C. 20549 **FORM 10-K**

(Mark One)

\mathbf{X} ANNUAL REPORT PURSUANT TO SECTION 13 OR 15(d) OF THE SECURITIES EXCHANGE ACT OF 1934

For the fiscal year ended December 31, 2022 OR

TRANSITION REPORT PURSUANT TO SECTION 13 OR 15(d) OF THE SECURITIES EXCHANGE ACT OF 1934

> For the transition period from _ to Commission file number 1-3932

Whirlpool

WHIRLPOOL CORPORATION

(Exact name of registrant as specified in its charter)

Delaware

(State of Incorporation)

2000 North M-63

Benton Harbor, Michigan

(Address of principal executive offices)

Registrant's telephone number, including area code (269) 923-5000

Securities registered pursuant to Section 12(b) of the Act:

Title of each class

Common stock, par value \$1 per share

Securities registered pursuant to Section 12(g) of the Act: NONE

ndicate by	check mark if the	registrant is a well-know	n seasoned issuer.	as defined in Rule	405 of the Securities A	ct.

Indicate by check mark if the registrant is not required to file reports pursuant to Section 13 or Section 15(d) of the Exchange Act.	Yes 🗆	No 🖂	
Indicate by check mark whether the registrant (1) has filed all reports required to be filed by Section 13 or 15(d) of the Exchange Act during the preceding 12 months (or for such shorter period that the registrant was required to file such reports), and (2) has been subject to such filing requirements for the past 90 days.	Yes 🛛	No 🗆	
Indicate by check mark whether the registrant has submitted electronically every Interactive Data File required to be submitted pursuant to Rule 405 of Regulation S-T (§ 232.405 of this chapter) during the preceding 12 months (or for such shorter period that the registrant was required to submit such files).	Yes 🛛	No 🗆	
Indicate by check mark whether the registrant is a large accelerated filer, an accelerated filer, a non-accelerated filer, a smaller reporting company, or an emerging growth company. See the definitions of "large accelerated filer," "accelerated filer," "smaller reporting company," and "emerging growth company" in Rule 12b-2 of the Exchange Act. (Check one)			
Large accelerated filer ⊠ Non-accelerated filer □ (Do not check if a smaller reporting company)	Accelerated filer □ Smaller reporting company □ Emerging growth company □		
If an emerging growth company, indicate by check mark if the registrant has elected not to use the extended transition period for complying with a standards provided pursuant to Section 13(a) of the Exchange Act.	any new or revised finar	ncial accounting	
Indicate by check mark whether the registrant has filed a report on and attestation to its management's assessment of the effectiveness of its internal control over financial reporting under Section 404(b) of the Sarbanes-Oxley Act (15 U.S.C. 7262(b)) by the registered public accounting			

firm that prepared or issued its audit report. Yes 🗵 No 🗆 Indicate by check mark whether the registrant is a shell company (as defined in Rule 12b-2 of the Act). Yes 🗆 No 🖂

The aggregate market value of voting common stock of the registrant held by stockholders not including voting stock held by directors and executive officers of the registrant and certain employee plans of the registrant (the exclusion of such shares shall not be deemed an admission by the registrant that any such person is an affiliate of the registrant) at the close of business on June 30, 2022 (the last business day of the registrant's most recently completed second fiscal quarter) was \$8,282,022,749.

On February 3, 2023, the registrant had 54,502,497 shares of common stock outstanding.

DOCUMENTS INCORPORATED BY REFERENCE Portions of the following documents are incorporated herein by reference into the Part of the Form 10-K indicated:

Document

The registrant's proxy statement for the 2023 annual meeting of stockholders (the "Proxy Statement")

Part of Form 10-K into which incorporated Part III

Trading symbol(s) WHR

Name of each exchange on which registered Chicago Stock Exchange and New York Stock Exchange

No 🗆

Yes 🛛

49022-2692 (Zip Code)

38-1490038

(I.R.S. Employer Identification No.)

WHIRLPOOL CORPORATION

ANNUAL REPORT ON FORM 10-K

For the fiscal year ended December 31, 2022

TABLE OF CONTENTS

PAGE

PARTI		
Item 1.	Business	<u>3</u>
Item 1A.	Risk Factors	<u>15</u> <u>29</u>
Item 1B.	Unresolved Staff Comments	<u>29</u>
Item 2.	Properties	<u>29</u>
Item 3.	Legal Proceedings	<u>29</u>
Item 4.	Mine Safety Disclosures	<u>30</u>
PART II		
Item 5.	Market for Registrant's Common Equity, Related Stockholder Matters and Issuer Purchases of Equity Securities	<u>31</u>
Item 6.	[Reserved]	<u>31</u>
Item 7.	Management's Discussion and Analysis of Financial Condition and Results of Operations	<u>32</u>
Item 7A.	Quantitative and Qualitative Disclosures about Market Risk	<u>55</u>
Item 8.	Financial Statements and Supplementary Data	<u>55</u> 56
Item 9.	Changes in and Disagreements with Accountants on Accounting and Financial Disclosure	<u>121</u>
Item 9A.	Controls and Procedures	<u>121</u>
Item 9B.	Other Information	<u>121</u>
Item 9C.	Disclosure Regarding Foreign Jurisdictions that Prevent Inspections	<u>121</u>
PART III		
Item 10.	Directors, Executive Officers and Corporate Governance	<u>122</u>
Item 11.	Executive Compensation	<u>122</u>
Item 12.	Security Ownership of Certain Beneficial Owners and Management and Related Stockholder Matters	<u>123</u>
Item 13.	Certain Relationships and Related Transactions, and Director Independence	<u>123</u>
Item 14.	Principal Accountant Fees and Services	<u>123</u>
PART IV		
Item 15.	Exhibits, Financial Statement Schedules	<u>124</u>
Item 16.	Form 10-K Summary	<u>124</u>
SIGNATURES		<u>132</u>

PART I

ITEM 1. BUSINESS

Our Company

Improving life at home has been at the heart of our business for 111 years – it is why we exist and why we are passionate about what we do.

Whirlpool Corporation ("Whirlpool"), committed to being the best global kitchen and laundry company, in constant pursuit of improving life at home, was incorporated in 1955 under the laws of Delaware and was founded in 1911. Whirlpool manufactures products in 10 countries and markets products in nearly every country around the world. We have received worldwide recognition for accomplishments in a variety of business and social efforts, including leadership, diversity, innovative product design, business ethics, environmental sustainability, social responsibility and community involvement.

We conduct our business through four operating segments, which we define based on geography. Whirlpool's operating segments consist of North America; Europe, Middle East and Africa ("EMEA"); Latin America and Asia. Whirlpool had approximately \$20 billion in annual net sales and 61,000 employees in 2022.

On January 16, 2023, Whirlpool entered into a contribution agreement with Arçelik A.Ş ("Arcelik") in alignment with Whirlpool's portfolio transformation. Under the terms of the agreement, Whirlpool will contribute its European major domestic appliance business, and Arcelik will contribute its European major domestic appliance businesses into the newly formed entity of which Whirlpool will own 25% and Arcelik 75%, subject to an adjustment mechanism based on certain financial matters. Separately, Whirlpool agreed in principle to the sale of Whirlpool's Middle East and Africa business to Arcelik. These transactions are collectively referred to as the European major domestic appliance business which was classified as held for sale in the fourth quarter of 2022. Whirlpool will retain ownership of its EMEA KitchenAid small domestic appliance business.

The transactions are expected to close in the second half of 2023 and includes Whirlpool's nine production sites located in Italy, Poland, Slovakia, and the UK, as well as Arcelik's two production facilities in Romania. For additional information, see Note 17 to the Consolidated Financial Statements.

As used herein, and except where the context otherwise requires, "Whirlpool," "the Company," "we," "us," and "our" refer to Whirlpool Corporation and its consolidated subsidiaries.

Our Strategic Architecture

Our strategic architecture is the foundational component that drives our shareholder value creation and strategy. Below are the key components of our strategic architecture.

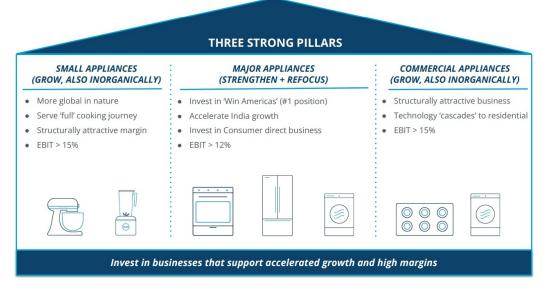


WHY?								
Our Vision	Be the best kitchen & laundry company, in constant pursuit of improving life at home.							
WHAT?								
Our Mission	Earn trust and create demar	nd for our brands in	a digital world.					
Strategic Imperatives		2 ow our Consumer Direct Business	3 Build a Competitive and Resilient Supply Chain					
HOW?								
Leadership Behaviors	 Passion for our consumer Straight talk Bias for action 	Lead with impact Accountability	 Serve Listen Build Lead 					
Our Values	Respect • Integrity • Inclusion & Diversity • One Whirlpool • Spirit of Winning							

Portfolio Transformation

Whirlpool Corporation is committed to delivering significant, long-term value to both our consumers and our shareholders. We are conducting an overall portfolio review which we believe will transform the company into a high growth and high margin business. Reflective of that, we have successfully completed the acquisition of InSinkErator, divestiture of our Russia operations and the strategic assessment of the EMEA business. Our value creating approach is enabled by three strong pillars: small appliances, major appliances in the Americas and India and commercial appliances. And we are committed to investing in businesses that support high growth and high margins.





Reconciliations to equivalent GAAP net earnings measures are not provided as EBIT percentages presented above represent our expectations for these business lines and are not provided with respect to results for any specific period.

We are committed to being the best global kitchen and laundry company. Our global footprint includes a balance of developed countries and emerging markets, including a leading position in many of the key countries in which we operate. Following the expected divestiture of our European major domestic appliance business (anticipated in the second half of 2023), we continue to be well positioned to convert demand into profitable growth.

Our Sustained Investment in Innovation

Whirlpool Corporation has been responsible for a number of first-to-market innovations. These include the first electric wringer washer in 1911, the first residential stand mixer in 1919, the first countertop microwave in 1967, the first energy and water efficient top-load washer in 1998 and the first top-load washer with a removable agitator in 2021, among others. In 2022, *Maytag* brand introduced the Pet Pro System, with a Pet Pro filter in the washer that removes pet hair while a XL lint trap in the dryer traps and removes additional pet hair. Ever mindful of our impact on the planet, our holistic innovation approach uses Design for Sustainability principles in our global platforms and connects product sustainability directly with our business goals. We are proud of our track record of innovation and our progress on sustainable innovation with eco-efficient products that reduce environmental impacts.

We are committed to continue innovating for a new generation of consumers. Our world-class innovation pipeline has driven consistent innovation over the last few years, driven by a passionate culture of employees focused on bringing new technologies to market. In 2022, we launched more than 100 new products throughout the world, demonstrating our commitment to innovation, including the Pet Pro System, our new 26-inch *Brastemp* washer, and multiple new *KitchenAid* small appliances including semi-automatic espresso makers, burr coffee grinders and a shave ice stand mixer attachment.

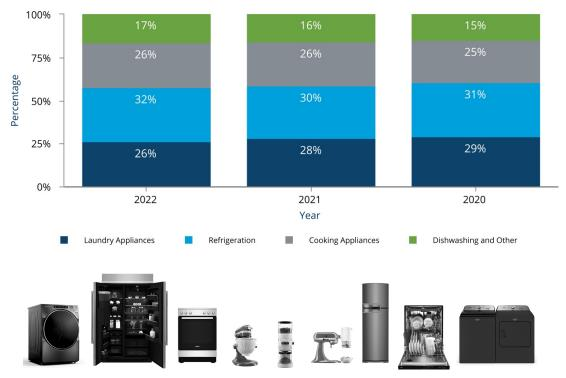
As the shift to digital continues, consumers continue to desire connected appliances which fit seamlessly into the larger home ecosystem. As a leading connected appliance manufacturer, we are excited to bring new connected products and technologies to market, including voice control with a compatible smart home assistant, food recognition and automatic laundry detergent replenishment and over-the-air updates to qualified connected appliances. Whether developed internally or with



one of our many collaborators, we believe these digitally-enabled products and services will increasingly enhance the appliance experience for our consumers, as demonstrated by our highly rated mobile apps.

Whirlpool manufactures and markets a full line of major home appliances and related products. Our principal products are laundry appliances (including commercial laundry appliances), refrigerators and freezers, cooking appliances, and dishwashers. Additionally, the Company has a robust portfolio of small domestic appliances, including the *KitchenAid* stand mixer. In the fourth quarter of 2022, we completed the acquisition of InSinkErator, expanding our portfolio of products to include food waste disposers and instant hot water dispensers for home and commercial use. InSinkErator net sales are reported under the 'Other' product category which are aggregated under the 'Dishwashing and Other' category on the chart below.

The following chart provides the percentage of net sales for each of our product categories which accounted for 10% or more of our consolidated net sales over the last three years:



Product Categories as % of Net Sales

Best Brand Portfolio

We have the best brand portfolio in the industry, with multiple brands with more than \$1 billion in revenue. In an increasingly digital world, the Company is driving purposeful innovation to meet the evolving needs of consumers through its iconic brand portfolio.





Whirlpoo

We aim to position these desirable brands across many consumer segments. Our sales are led by our global brands *Whirlpool* and *KitchenAid*. *Whirlpool* is trusted throughout the world as a brand that delivers innovative care daily. Our *KitchenAid* brand brings a combination of innovation and design that inspires and fuels the passion of chefs, bakers and kitchen enthusiasts worldwide. These two brands offer differentiated products that provide exceptional performance and desirable features while remaining affordable to consumers.

Additionally, we have a number of strong regional and local brands, including *Maytag*, *Consul*, *Brastemp*, *Amana*, *Bauknecht*, *JennAir*, *Hotpoint**, *Indesit*, *InSinkErator* and *Yummly*. These brands add to our impressive depth and breadth of kitchen and laundry product offerings and help us provide products that are tailored to local consumer needs and preferences. Our best brand portfolio in the industry, paired with our robust investment in research and development and consumer insights, positions us well to meet trends in consumer preferences and market demand. Following our InSinkErator acquisition, Whirlpool expects to generate additional revenue through a recurring sales profile primarily from its strong brand and position, and an expansion of the *InSinkErator* brand into new countries and product offerings.

Best Cost Position

We have a culture of cost optimization and productivity, which we call productivity for growth, and it includes continuous focus on cost efficiency. Since 2017, we have delivered substantial gains through reduced complexity in all aspects of our business: research, design, reduced architectures, and reduced footprint. The regional scale enables our local-for-local production model. We are focused on producing as efficiently as possible and at scale throughout the world.

As the macro environment continues to change, we believe our demonstrated ability to execute cost takeout allows us to effectively cope with macroeconomic challenges, and we see additional opportunities to further streamline our cost structure. Throughout 2022 we continued to manage our fixed cost base across manufacturing, logistics and selling, general and administrative expenses while at the same time continuing our portfolio transformation through the divestiture of our Russia business and InSinkErator acquisition. Additionally, we completed the strategic assessment of our EMEA business which resulted in classification of our European major domestic appliance business as held for sale during the fourth quarter of 2022. We are also on a journey to reduce the complexity of our design and product platforms. We believe this initiative, among many others, will enable us to utilize increased modular production and improved scale in global procurement.

We believe our cost position is clearly differentiated in the appliance industry and we are committed to even further improvement, creating strong levels of value for our shareholders, regardless of the external environment.

*Whirlpool ownership of the Hotpoint brand in the EMEA and Asia Pacific regions is not affiliated with the Hotpoint brand sold in the Americas.



Value Creation Framework

Our long-term value creation framework is built upon the strong foundation we have in place: our industry-leading brand portfolio and robust product innovation pipeline, supported by our global operating platform and executed by our exceptional employees throughout the world.

Our long-term value-creation goals reflect our agile and resilient business model, which enables us to succeed in any operating environment.

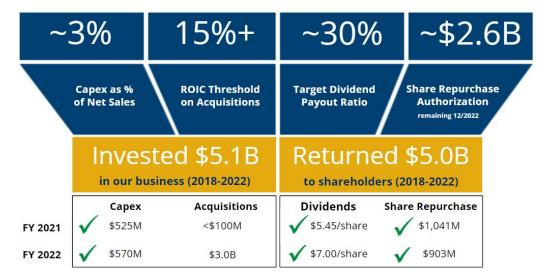
We measure these value-creation components by focusing on the following key metrics:



Reconciliations to the equivalent GAAP measures — net sales, net earnings, return on assets "ROA" and cash provided by (used in) operating activities — for the forward-looking value-creation metrics above and below are not provided as they rely on market factors and other assumptions outside of our control.

Capital Allocation Strategy

We take a balanced approach to capital allocation by focusing on the following key metrics:



We remain confident in our ability to effectively manage our business through supply chain constraints, cost inflation and other macroeconomic factors and expect to continue delivering long-term value for our shareholders.



Regional Business Summary

North America	•	In the United States, we market and distribute major home appliances and other consumer products primarily under the <i>Whirlpool, KitchenAid,</i> <i>Maytaq, Amana, JennAir, affresh, Swash, everydrop</i> and <i>Gladiator</i> brand names primarily to retailers, distributors and builders, as well as directly to consumers. We also market small domestic appliances under the <i>KitchenAid</i> brand name to retailers, distributors and directly to consumers. Additionally, in the fourth guarter of 2022 we acquired InSinkErator, the world's largest manufacturer of food waste disposers and instant hot water dispensers.
	•	We also market Yummlv. a recipe app in the United States, through the Yummly brand website and phone application stores.
	•	In Canada, we market and distribute major home appliances primarily under the <i>Whirlpool, KitchenAid, Maytag, JennAir, Amana and Speed</i> <i>Queen</i> brand names and small domestic appliances under the <i>KitchenAid</i> brand to retailers, distributors, builders, and directly to consumers.
	•	We sell some products to other manufacturers, distributors, and retailers for resale in North America under those manufacturers' and retailers' respective brand names.
Europe, Middle East and Africa (EMEA)	•	In Europe, we market and distribute our major domestic appliances to
		retailers. distributors and directly to consumers under the <i>Whirlpool</i> . Indesit. Hotpoint*. Bauknecht. Ignis. Maytag and Privileg brand names. We also market maior domestic appliances and small domestic appliances under the <i>KitchenAid</i> brand name primarily to retailers and distributors, as well as directly to consumers.
	•	We market and distribute products under the Whirlpool. Bauknecht.
		Mavtag. Indesit. Amana and Ignis brand names to distributors and dealers in Africa and the Middle East. We sold our Turkey manufacturing entity in the second quarter of 2021 and sold our Russian operations in the third quarter of 2022. During the fourth quarter of 2022, our European major domestic appliance business was classified as held for sale.
Latin America	•	In Latin America, we produce, market and distribute our major home
		appliances, small domestic appliances and other consumer products primarily under the <i>Consul. Brastemp. Whirlpool. KitchenAid. Acros.</i> <i>Mavtaq</i> and <i>Eslabon de Luio</i> brand names primarily to retailers, distributors and directly to consumers.
and a	•	We serve the countries of Brazil, Mexico. Bolivia, Paraquay, Uruquay, Argentina, Columbia, Chile, and certain Caribbean and Central America countries, via sales and distribution through accredited distributors.
	•	In 2022, we opened a new manufacturing facility in Argentina which will produce washing machines primarily for the Brazilian marketplace.
Asia	•	In Asia, we market and distribute our major home appliances and small domestic appliances in multiple countries, notably in India.
	•	We market and distribute our products in Asia primarily under the <i>Whirlpool</i> . <i>Mavtaq</i> . <i>KitchenAid</i> . <i>Ariston</i> . <i>Indesit</i> . <i>Bauknecht</i> and <i>Elica</i> brand names through a combination of direct sales to appliance retailers and chain stores and through full-service distributors to a large network of retail stores.
	•	In May 2021, we sold our majority interest in Whirlpool China and subsequently retained a non-controlling interest. Whirlpool China continues to sell <i>Whirlpool</i> -branded products through a licensing agreement in China. In September 2021, we acquired an additional interest in Elica PB India.
and the second sec	•	In 2022, we opened a new manufacturing line in India which will produce front load washing machines primarily for India.

* Whirlpool ownership of the Hotpoint brand in the EMEA and Asia Pacific regions is not affiliated with the Hotpoint brand sold in the Americas.

Competition

Competition in the major home appliance industry is intense, including competitors such as BSH (Bosch), Electrolux, Haier, Hisense, LG, Mabe, Midea, Panasonic and Samsung, many of which are increasingly expanding beyond their existing manufacturing footprint. The competitive environment includes the impact of a changing retail environment, including the shifting of consumer purchase practices towards e-commerce and other channels. Moreover, our customer base includes large, sophisticated trade customers who have many choices and demand competitive products, services and prices, and many of whom have their own brands which compete with our products. We believe that we can best compete in the current environment by focusing on introducing new and innovative products, building strong brands, enhancing trade customer and consumer value with our product and service offerings, meeting or exceeding our emissions and product efficiency commitments, optimizing our regional footprint and trade distribution channels, increasing productivity, improving quality, lowering costs, and taking other efficiency-enhancing measures.

Seasonality

The Company's quarterly revenues have historically been affected by a variety of seasonal factors, including holiday-driven promotional periods. Historically, the Company's total revenue and operating margins have been highest in the third and fourth quarter. In 2022, 2021, and 2020, we realized a seasonality pattern that differed from historical periods due to the COVID-19 pandemic, supply chain disruptions, and other macroeconomic factors. In 2023, the Company expects the seasonal pattern of revenue and operating margins to be more heavily weighted to the second half of the year, compared to historical norms.

Raw Materials and Purchased Components

Our supplier performance is essential to our business. Some supply disruptions and unanticipated costs may be incurred in transitioning to a new supplier if a prior single supplier relationship was abruptly interrupted or terminated. In the event of a disruption, we believe that we would be able to leverage our global scale to qualify and use alternate materials, though sometimes at premium costs. In 2022 and 2021, our industry was impacted by supply constraints with our suppliers, factories, and logistics providers, based in significant part on geopolitical developments and macroeconomic factors beyond our control. More specifically, in the fourth quarter of 2022, we experienced a one-off supply chain disruption driving revenue decline in the North America operating segment. We believe we have the organization well positioned to succeed throughout the year and to benefit from mid to long term opportunities.

Working Capital

The Company maintains varying levels of working capital throughout the year to support business needs and customer requirements through various inventory management techniques, including demand forecasting and planning. See the Financial Condition and Liquidity section of the "Management's Discussion and Analysis" section of this Annual Report on Form 10-K for additional information on our working capital requirements and processes.

Trademarks, Licenses and Patents

We consider the trademarks, copyrights, patents, and trade secrets we own, and the licenses we hold, in the aggregate, to be a valuable asset. Whirlpool is the owner of a number of trademarks in the United States and foreign countries. The most important trademarks to North America are Whirlpool, Maytag, JennAir, KitchenAid, InSinkErator, Yummly and Amana. The most important trademarks to EMEA are Whirlpool, KitchenAid, Bauknecht, Indesit, Hotpoint* and Ignis. The most important trademarks to Latin America are Consul, Brastemp, Whirlpool, KitchenAid and Acros. The most important trademark to Asia is Whirlpool.

* Whirlpool ownership of the Hotpoint brand in the EMEA and Asia Pacific regions is not affiliated with the Hotpoint brand sold in the Americas.

We receive royalties from licensing our trademarks to third parties to manufacture, sell and service certain products bearing the *Whirlpool, Maytag, KitchenAid* and *Amana* brand names. We continually apply for and obtain patents globally. The primary purpose in obtaining patents is to protect our designs, technologies, products and services.

Government Regulation and Protection of the Environment

At Whirlpool, we believe our vision to be the world's best kitchen and laundry company, in constant pursuit of improving life at home, is an urgent call to action. Our commitment to sustainability is guided by this belief and brought to life through the choices and investments we make: to protect our shared environment, to support our employees' continuous growth and ensure their safety, and to always do our best to uplift our communities. And we are uniquely placed to achieve that.

We know that an environmentally sustainable Whirlpool is a more competitive Whirlpool - a company better positioned for long-term success. Our Environmental, Social and Governance (ESG) strategy is an integral part of our long-term, globally aligned strategic imperatives and operating priorities. It is deeply embedded in our vision, mission and values as an organization. We continuously seek to identify ways to broaden our commitments to ESG efforts and make progress on our goal of making our homes, our communities and our operations better today and in the future.

We are committed to developing innovative products that drive efficiencies in water and energy use and save our consumers' time. Because we consider consumer preferences and cultural influences, and differences in infrastructure and availability of resources (such as water and energy) in regions where we operate, our approach and impact vary by region. In developed countries such as the U.S. and in Europe, our journey in providing efficient appliances has been one of continuous success over decades of delivering on innovation while not sacrificing performance. In developing countries we are committed to providing solutions specific to those areas, while minimizing the water and energy use of those products. It is these purposeful innovations that have improved the lives of millions of our consumers in meaningful ways. We are also committed to a 20 percent reduction in emissions linked to the use of our products (scope 3 category 11) across the globe by 2030, compared to 2016 levels. This target has been approved by the Science Based Targets initiative, and builds on the Company's earlier reduction in emissions across all scopes since 2005.

In 2021, the Company announced a global commitment to reach a net zero emissions target in its plants and operations (scopes 1 and 2) by 2030, which will cover more than 30 of Whirlpool Corporation's manufacturing sites and its large distribution centers around the world. We expect to achieve this target by generating and consuming renewable energy, including installation of wind turbines, solar panels and investing in off-site renewables through virtual power purchase agreements, improvements in energy efficiency and leveraging carbon removal to offset emissions that cannot be avoided. The Company has also entered into a second Virtual Purchase Power Agreement (VPPA), which represents an additional 53 megawatts of clean, renewable wind energy over the next 12 years and accelerates the Company's progress to cover 100 percent renewable electricity for its U.S. plant operations. The Company is also taking actions to reduce waste material across all global manufacturing facilities.

We continued a carbon offsetting initiative based on our use of advanced formulation blowing agents with lower global warming potential in refrigerators produced in North America. These conversions allow us to generate tradable environmental assets and operate in the voluntary carbon offsets market by following an approved American Carbon Registry (ACR) methodology. ACR is a leading carbon offset program that has developed environmentally rigorous, science-based offset methodologies for years. Our ACR-registered carbon offsets are sold to external buyers via a broker, and the funds are used to further our initiatives in reducing our carbon footprint through sustainable product development and emissions offsetting. The amount received for ACR credit sales in 2022 was immaterial, though it is expected to increase in the future. Offset activation, verification, and brokerage was also immaterial and is not expected to be material in 2023.

We comply with all laws and regulations regarding protection of the environment, and in many cases where laws and regulations are less restrictive, we have established and are following our own

standards, consistent with our commitment to environmental responsibility. These compliance requirements tend to pair well with our ESG focus and we believe that we are in compliance, in all material respects, with presently applicable governmental provisions relating to environmental protection in the countries in which we have manufacturing operations. Compliance with these environmental laws and regulations did not have a material effect on capital expenditures, earnings, or our competitive position during 2022 and is not expected to be material in 2023.

The entire major home appliance industry, including Whirlpool, must contend with the adoption of stricter government energy and environmental standards. These standards have been phased in over the past several years and continue to be phased in, and include the general phase-out of ozone-depleting chemicals used in refrigeration, and energy and related standards for selected major appliances, regulatory restrictions on the materials content specified for use in our products by some jurisdictions and mandated recycling of our products and packaging materials at the end of their useful lives. Compliance with these various standards, as they become effective, will increase costs or require some product redesign. However, we believe, based on our understanding of the current state of proposed regulations, that we will be able to develop, manufacture, and market products that comply with these regulations.

Various municipal, state, and federal regulators have discussed, proposed, or enacted new regulations or bans on appliances that utilize natural gas citing climate change and other regulatory concerns, which would impose transition costs and impact our product mix and product offerings, among other impacts. We also believe that transition to a lower-carbon economy presents opportunities for our business, given our broad-based product portfolio of resource-efficient appliances, including a full line of electric, natural gas and induction-based appliances.

Our operations are also subject to numerous legal and regulatory requirements concerning product energy usage, data privacy, cybersecurity, employment conditions and worksite health and safety. These requirements often provide broad discretion to government authorities, and they could be interpreted or revised in ways that delay production or make production more costly. The costs to comply, or associated with any noncompliance, are, or can be, significant and vary from period to period.

Specific to data privacy and cybersecurity, our Board exercises oversight for our global information security and privacy programs. This includes understanding our business needs and associated risks, and reviewing management's strategy and recommendations for managing cybersecurity and privacy risks. In line with this oversight responsibility, the Audit Committee receives reports on cyber program effectiveness periodically, and the Board of Directors receives a full presentation annually on cybersecurity related trends and program updates. For our employees globally, we maintain a cybersecurity and privacy training program that includes training, simulated phishing exercises, and regular publications on our Company portal. Additionally, we maintain a privacy program that manages compliance to privacy regulations globally.

Human Capital Management

At Whirlpool, our values guide everything we do. We have created an environment where open and honest communication is the expectation, not the exception. We hold our employees to this standard and offer the same in return. Our Integrity Manual was created to help our employees follow our commitment to win the right way. Additionally, our Supplier Code of Conduct formalizes the key principles under which Whirlpool's suppliers are required to operate.

Our Human Capital Strategy is built around three pillars:

Agile Organization

Our employees are a critical driver of Whirlpool's global business results. On December 31, 2022, Whirlpool employed approximately 61,000 employees across 48 countries, with 32% located within the United States. Outside of the United States, our largest employee populations were located within Brazil and Mexico. We regularly monitor various key performance indicators around the human capital priorities of attracting, retaining, and engaging our global talent. In addition, we

enable the execution of our strategic priorities by providing all employees with access to learning opportunities to improve critical skills, and to develop professional and leadership acumen.

Great People

We have a long tradition of measuring employee engagement through our employee engagement pulse surveys. We continued to use frequent global pulse surveys with coverage of broader engagement and well-being topics.

Development of leadership acumen within Whirlpool Corporation is critical in ensuring People Leaders at all levels are capable and confident in their ability to bring out the best in our people. At Whirlpool, we believe in "Leaders Teaching Leaders" where our senior leaders are expected to step up and embrace their role in developing our next generation of leaders. As a result, all of our formal leadership development programs are internally designed and facilitated by Whirlpool leaders themselves. The benefits of this strategy are multi-fold; our senior leaders grow continually by playing the role of teachers, our next-level leaders learn from their role models' personal experiences and in turn, our organization builds a leadership engine. Leadership development is a crucial component of our overall organizational strategy, and will continue to be an area of focus in the coming years.

Whirlpool offers a variety of programs globally to protect the health and safety of our employees. While we maintain targets for year-over-year reduction of the total recordable incident rate and serious injuries, our goal is always zero.

Whirlpool has a proud history of providing our employees with comprehensive and competitive benefits packages and we continue to invest in our employees' health and well being. In 2022, we launched a global well-being strategy focused on six main well-being pathways – Be healthy; Be you; Be balanced; Be curious; Be prepared; and Be connected, to further empower and support our employees to "Be Well" in all aspects of their lives. In addition, we enabled access for all our employees to clinical counselors and guidance on relationships, finances, retirement planning, legal issues and emotional needs. All global employees, regardless of their full-time or part-time status, are eligible for this free well-being benefit.

Winning Culture

Our culture is underpinned by our enduring values, which have long been pillared by inclusion and diversity. Whirlpool has a history of prioritizing issues such as gender and racial equality among our people. For the past 19 years, Whirlpool Corporation has achieved a perfect 100 on the Corporate Equality Index, marking nearly two decades of commitment to inclusion in the workplace. This broad organizational commitment was again demonstrated in 2022 with extensive participation in our global inclusion month. Additionally, Whirlpool's employee resource groups (ERGs) continue to raise awareness for an inclusive culture, representing eight under-represented groups in North America; two in our Europe, Middle East and Africa region; four in the Latin America region; and one in Asia.

In 2022, we progressed in our Pledge to Equality and Fairness for our Black Colleagues in the United States, which we established in 2020. At its core, the pledge is our way to activate change and make our company and the communities where we operate better places to work and live for our black colleagues. The pledge is a multi-year action plan, comprising 16 work streams, each led by a senior leader, and overseen by a steering committee of Executive Committee members. In 2022, we continued our rollout of Unconscious Bias and Empathy training for all people leaders, with 91% of U.S.-based people leaders participating. After breaking ground on the multi-family housing development in Benton Harbor, Michigan in 2021, where our Global Headquarters are located, that work continued throughout 2022 and we are excited to welcome residents to their new homes in 2023 as part of our housing commitment to attract diverse occupants as residents of the community. While our actions focus on our "four walls" and our local communities, we hope that these actions will have a ripple effect on society at large.

For additional information, please see Whirlpool's website (www.whirlpoolcorp.com), and forthcoming 2023 Proxy Statement and 2022 Sustainability Report. The contents of our



Sustainability Report and the Company's website are not incorporated by reference into this Annual Report on Form 10-K or in any other report or document we file with the SEC.

Other Information

For information about the challenges and risks associated with our foreign operations, see "Risk Factors" under Item 1A.

Whirlpool is a major supplier of laundry, refrigeration, cooking and dishwasher home appliances to Lowe's, a North American retailer. Sales to Lowe's represented approximately 14%, 13%, and 13% of our consolidated net sales in 2022, 2021 and 2020, respectively. Lowe's represented approximately 37% and 21% of our consolidated accounts receivable as of December 31, 2022 and 2021, respectively. The proportional increase in Lowe's accounts receivable balance is due to a decrease in consolidated accounts receivable driven by European major domestic appliance business transferred to held for sale. Lowe's accounts receivable has decreased by 9% from the prior year. For additional information, see Note 16 to the Consolidated Financial Statements.

For information on our global restructuring plans, and the impact of these plans on our operating segments, see Note 14 to the Consolidated Financial Statements.

Information About Our Executive Officers

The following table sets forth the names and ages of our executive officers on February 10, 2023, the positions and offices they held on that date, and the year they first became executive officers:

Name	Office	First Became an Executive Officer	Age
Marc R. Bitzer	Chairman of the Board and Chief Executive Officer	2006	58
James W. Peters	Executive Vice President and Chief Financial Officer and President, Whirlpool Asia	2016	53
João C. Brega	Executive Vice President and President, Whirlpool Latin America	2012	59
Gilles Morel	Executive Vice President and President, Whirlpool Europe, Middle East & Africa	2019	57

The executive officers named above were elected by our Board of Directors to serve in the office indicated until the first meeting of the Board of Directors following the annual meeting of stockholders in 2023 and until a successor is chosen and qualified or until the executive officer's earlier resignation or removal. Each of our executive officers has held the position set forth in the table above or has served Whirlpool in various executive or administrative capacities for at least the past five years, except for Mr. Morel. Prior to joining Whirlpool in April 2019, Mr. Morel served for two years as CEO of Northern and Central Europe for Groupe Savencia. Prior to that, he worked for 27 years at Mars Inc. in various leadership positions, most recently as Regional President, Europe & Eurasia for Mars Chocolate.

On January 31, 2023, Joseph T. Liotine, President and Chief Operating Officer of the Company, transitioned to an advisory role. Mr. Liotine will serve in this role through March 31, 2023 and then depart the Company. Marc R. Bitzer, Chairman and CEO, has assumed direct responsibility for global operations.

The Company has also announced that João Brega will retire from his position as Executive Vice President and President, Whirlpool Latin America effective March 31, 2023, after 27 years of service with the Company. As part of a planned transition, Juan Carlos Puente, Senior Vice President and President, LAR North, will succeed Mr. Brega in the role effective April 1, 2023.

Available Information

Financial results and investor information (including Whirlpool's Form 10-K, 10-Q, and 8-K reports) are accessible at Whirlpool's investor website: investors.whirlpoolcorp.com. Copies of our Form 10-K, 10-Q, and 8-K reports and amendments, if any, are available free of charge through our website on the same day they are filed with, or furnished to, the Securities and Exchange Commission.

We routinely post important information for investors on our website, whirlpoolcorp.com, in the "Investors" section. We also intend to update the Hot Topics Q&A portion of this website as a means of disclosing material, non-public information and for complying with our disclosure obligations under Regulation FD. Accordingly, investors should monitor the Investors section of our website, in addition to following our press releases, SEC filings, public conference calls, presentations and webcasts. The information contained on, or that may be accessed through, our website is not incorporated by reference into, and is not a part of, this document.

ITEM 1A. RISK FACTORS

This report contains statements referring to Whirlpool that are not historical facts and are considered "forward-looking statements" within the meaning of the Private Securities Litigation Reform Act of 1995. These statements, which are intended to take advantage of the "safe harbor" provisions of the Private Securities Litigation Reform Act of 1995, are based on current projections about operations, industry conditions, financial condition and liquidity. Words that identify forward-looking statements include words such as "may," "could," "will," "should," "possible," "plan," "predict," "forecast," "potential," "anticipate," "estimate," "expect," "project," "intend," "believe," "may impact," "on track," "guarantee", "seek" and the negative of these words and words and terms of similar substance used in connection with any discussion of future operating or financial performance, an acquisition or merger, or our businesses. In addition, any statements that refer to expectations, projections, or other characterizations of future events or circumstances, including any underlying assumptions, are forward-looking statements. Those statements are not guarantees and are subject to risks, uncertainties, and assumptions that are difficult to predict. Therefore, actual results could differ materially and adversely from these forward-looking statements.

We have listed below what we believe to be the most significant strategic, operational, financial, legal and compliance, and general risks relating to our business.

STRATEGIC RISKS

We face intense competition in the major home appliance industry and failure to successfully compete could negatively affect our business and financial performance.

Each of our operating segments operates in a highly competitive business environment and faces intense competition from a significant number of competitors, many of which have strong consumer brand equity. Several of these competitors, such as those set forth in the Business section of this annual report on Form 10-K, are large, well-established companies, ranking among the Global Fortune 500. We also face competition that may be able to quickly adapt to changing consumer preferences, particularly in the connected appliance space, or may be able to adapt more quickly to changes brought about by the global pandemic, supply chain constraints, inflationary pressures, currency fluctuations, geopolitical uncertainty, increased interest rates or other factors. Moreover, our customer base includes large, sophisticated trade customers who have many choices and demand competitive products, services and prices, and which have and may in the future merge, consolidate, form alliances or further increase their relative purchasing scale. Competition in the global appliance industry is based on a number of factors including selling price, product features and design, consumer taste, performance, innovation, reputation, energy efficiency, service, quality, cost, distribution, and financial incentives, such as promotional funds, sales incentives, volume rebates and terms. Many of our competitors are increasingly expanding beyond their existing manufacturing footprints. Our competitors, especially global competitors with low-cost sources of supply, vertically integrated business models and/or highly protected home countries outside the United States, have aggressively priced their products and/or introduced new products to increase



market share and expand into new geographies. Many of our competitors have established and may expand their presence in the rapidly changing retail environment, including the shifting of consumer purchasing practices towards e-commerce and other channels, and the increasing global prevalence of direct-to-consumer sales models. In addition, technological innovation is a significant competitive factor for our products, as consumers continually look for new product features that save time, effort, water and energy. If we are unable to successfully compete in this highly competitive environment, our business and financial performance could be negatively affected.

The loss of, or substantial decline in, volume of sales to any of our key trade customers, major buying groups, and/or builders could adversely affect our financial performance.

We sell to a sophisticated customer base of large trade customers, including large domestic and international trade customers, that have significant leverage as buyers over their suppliers. Most of our products are not sold through long-term contracts, allowing trade customers to change volume among suppliers like us. As the trade customers continue to become larger through merger, consolidation or organic growth, they may seek and have sought to use their position to improve their profitability by various means, including improved efficiency, lower pricing, and increased promotional programs. As has occurred in the past, if we are unable to meet their demand requirements, our volume growth and financial results could be negatively affected. We also continue to pursue direct-to-consumer sales globally, including the launch of direct-to-consumer sales on most of our brand websites in recent years, which may impact our relationships with existing trade customers. The loss or substantial decline in volume of sales to our key trade customers, major buying groups, builders, or any other trade customers to which we sell a significant amount of products, has and in the future could adversely affect our financial performance. Additionally, the loss of market share or financial difficulties, including bankruptcy and financial restructuring, by these trade customers could have a material adverse effect on our financial statements.

Failure to maintain our reputation and brand image could negatively impact our business.

Our brands have worldwide recognition, and our success depends on our ability to maintain and enhance our brand image and reputation. Maintaining, promoting and growing our brands depends on our marketing efforts, including advertising and consumer campaigns, as well as product innovation. We could be adversely impacted if we fail to achieve any of these objectives or if, whether or not justified, the reputation or image of our company or any of our brands is tarnished or receives negative publicity. In addition, adverse publicity about regulatory or legal action against us, product safety, data privacy breaches or quality issues, inability to meet our net zero or other sustainability goals, or negative association with any brand could damage our reputation and brand image, undermine our customers' confidence in us and reduce long-term demand for our products, even if the regulatory or legal action is unfounded or not material to our operations.

In addition, our success in maintaining, extending and expanding our brand image depends on our ability to adapt to a rapidly changing media environment, including an ever-increasing reliance on social media and online dissemination of advertising campaigns. Inaccurate or negative posts or comments about us on social networking and other websites that spread rapidly through such forums could seriously damage our reputation and brand image. If we do not protect, maintain, extend and expand our brand image, then our financial statements could be materially adversely affected.

An inability to effectively execute and manage our business objectives and global operating platform initiative could adversely affect our financial performance.

The highly competitive nature of our industry requires that we effectively execute and manage our business objectives including our global operating platform initiative. Our global operating platform initiative aims to reduce costs, expand margins, drive productivity and quality improvements, accelerate our rate of innovation, generate free cash flow and drive shareholder value. An inability to effectively control costs and drive productivity improvements could adversely affect our profitability. In addition, an inability to provide high-quality, innovative products could adversely affect our ability



to maintain or increase our sales, which could negatively affect our revenues and overall financial performance.

Our ability to understand consumers' preferences and to timely identify, develop, manufacture, market, and sell products that meet customer demand could significantly affect our business.

Our success is dependent on anticipating and appropriately reacting to changes in consumer preferences, including the shifting of consumer purchasing practices towards e-commerce, direct-to-consumer and other channels, and on successful new product development, including in the ecoefficiency space, the connected appliance space and the digital space (for example, our Yummly recipe app), and process development and product relaunches in response to such changes. Our future results and our ability to maintain or improve our competitive position will depend on our capacity to gauge the direction of our key product categories and geographic regions and upon our ability to successfully and timely identify, develop, manufacture, market, and sell new or improved products in these changing environments.

Our intellectual property rights are valuable, and any inability to protect them could reduce the value of our products, services and brands.

We consider our intellectual property rights, including patents, trademarks, copyrights and trade secrets, and the licenses we hold, to be a significant and valuable aspect of our business. We attempt to protect our intellectual property rights through a combination of patent, trademark, copyright and trade secret laws, as well as licensing agreements and third-party nondisclosure and assignment agreements, as well as agreements and policies with our employees and other parties (including non-compete agreements which may become subject to future regulatory action impacting many companies). Our failure to obtain protection for or adequately protect our trademarks, products, new features of our products, or our processes may diminish our competitiveness.

We have applied for intellectual property protection in the United States and other jurisdictions with respect to certain innovations and new products, design patents, product features, and processes. We cannot be assured that the U.S. Patent and Trademark Office or any similar authority in other jurisdictions will approve any of our patent applications. Additionally, the patents we own could be challenged or invalidated, others could design around our patents or the patents may not be of sufficient scope or strength to provide us with any meaningful protection or commercial advantage. Further, the laws of certain foreign countries in which we do business, or contemplate doing business in the future, do not recognize intellectual property rights or protect them to the same extent as United States law. These factors could weaken our competitive advantage with respect to our products, services, and brands in foreign jurisdictions, which could adversely affect our financial performance.

Moreover, while we do not believe that any of our products infringe on enforceable intellectual property rights of third parties, others have in the past and may in the future assert intellectual property rights that cover some of our technology, brands, products, or services. Any litigation regarding patents or other intellectual property could be costly and time-consuming and could divert the attention of our management and key personnel from our business operations. Claims of intellectual property infringement might also require us to enter into costly license agreements or modify our products or services. We also may be subject to significant damages, injunctions against the development and sale of certain products or services, or limited in the use of our brands.

OPERATIONAL RISKS

We face risks associated with our divestitures, acquisitions, other investments and joint ventures.

From time to time, we make strategic divestitures, acquisitions, investments and participate in joint ventures. For example, in 2022, we divested our operations in Russia and acquired our InSinkErator business from Emerson Electric Co.. During the fourth quarter of 2022, we also classified our



European major domestic appliance business as held for sale, and signed an agreement in January 2023 to contribute our European major domestic appliance business to a newly formed entity with Arcelik. In 2021, we divested our majority interest in Whirlpool China (formerly Hefei Sanyo) and sold our manufacturing entity in Turkey. These transactions, and other transactions that we have entered into or which we may enter into in the future, can involve significant challenges and risks, including that the transaction does not advance our business strategy or fails to produce a satisfactory return on our investment. We have encountered and may encounter difficulties in integrating acquisitions with our operations, undertaking post-acquisition restructuring activities, applying our internal control processes to these acquisitions, managing strategic investments, and in overseeing the operations, systems and controls of acquired companies. Integrating acquisitions and carving out divestitures is often costly, may be dilutive to earnings and may require significant attention from management. There might also be differing or inadequate cybersecurity and data protection controls, which could impact our exposure to data security incidents and potentially increase anticipated costs or time to integrate the business. Furthermore, we may not realize the degree, or timing, of benefits we anticipate when we first enter into a transaction. While our evaluation of any potential transaction includes business, legal and financial due diligence with the goal of identifying and evaluating the material risks involved, our due diligence reviews have not always in the past and may not always in the future identify all of the issues necessary to accurately estimate the cost and potential loss contingencies of a particular transaction, including potential exposure to regulatory sanctions resulting from an acquisition target's previous activities, costs associated with any quality issues with an acquisition target's legacy products or difficulties and costs associated with obtaining necessary regulatory approvals. In addition, certain liabilities have in the past and may be retained by Whirlpool when closing a facility, divesting an entity or selling physical assets, and certain of these retained liabilities have been in the past and may be in the future material. For example, we agreed to retain certain liabilities relating to Embraco antitrust, tax, environmental, labor and products in connection with the Embraco sale. In addition, the current and proposed changes to the U.S. and foreign regulatory approval process and requirements in connection with an acquisition may cause approvals to take longer than anticipated to obtain, not be forthcoming or contain burdensome conditions, which may jeopardize, delay or reduce the anticipated benefits of the transaction to us and could impede the execution of our business strategy.

The ability of our suppliers to deliver parts, components and manufacturing equipment to our manufacturing facilities according to schedule and quality required may impact our ability to manufacture without disruption and could affect product availability and sales.

We use a wide range of materials and components in the global production of our products, which come from numerous suppliers around the world. Because not all of our business arrangements provide for guaranteed supply, and our suppliers also are subject to the economic, social and political conditions in the countries in which they operate and, moreover, some key parts may be available only from single-source unaffiliated third-party suppliers or a limited group of suppliers, we are subject to supply chain risk. In addition, certain proprietary component parts used in some of our products are provided by single-source unaffiliated third-party suppliers. We would be unable to obtain these proprietary components for an indeterminate period of time if these single-source suppliers were to cease or interrupt production or otherwise fail to supply these components to us as agreed, which could adversely affect our product sales and operating results.

Our operations and those of our suppliers are subject to disruption for a variety of unexpected reasons, including, but not limited to, COVID-19-related disruptions, sudden changes in business conditions, supplier plant shutdowns or slowdowns, transportation delays due to port delays or any disruption on the supply chain, work stoppages, labor shortages, labor relations, global geopolitical instability, price inflation, governmental regulatory and enforcement actions, intellectual property claims against suppliers, disputes with suppliers, distributors or transportation providers, financial issues such as supplier bankruptcy, information technology failures, hazards such as fire, earthquakes, flooding, or other natural disasters, including due to climate change, and increased homeland security requirements in the U.S. and other countries. For example, we expect to continue to be impacted by supply chain issues, due to factors largely beyond our control: a global shortage of certain components, such as semiconductors, a strain on raw material and input cost inflation, all of which began easing towards the end of 2022, but could escalate again in future quarters. These

issues have and could delay importation and increase the cost of products and/or components or require us to locate alternative providers to avoid disruption to customers. These alternatives have not always been and in the future may not be available on short notice and have and in the future could result in higher transit costs and stock availability, which could have an adverse impact on our business and financial statements. Additionally, we are subject to our suppliers' capabilities to accurately forecast and manage their production and supply chains and consistently supply us with parts and other raw materials, which can impact our operations given the combination of potential issues including sourcing thousands of parts globally from numerous suppliers in multiple countries.

The inability to timely convert our backlog due to supply chain disruptions subjects us to pricing and product availability risks and its conversion into revenue. If our suppliers are unable to effectively recover parts and components and we are unable to effectively manage the impacts of price inflation and timely convert our backlog, our results of operations, financial condition and cash flows could materially and adversely be affected.

The lack of availability of any parts, components or equipment has and could result in production delays and sales disruptions, as well as our ability to fulfil contractual obligations. Unexpected disruption risks as such can not be completely eliminated due to our reliance on suppliers' performance to consistently build and ship products to customers.

Our ability to continue to identify and to eliminate single failure points within the supply chain remains one of our priorities in order to reduce risks related to third party suppliers and macroeconomic, environmental, political or social potential unforecastable disruptions.

Insurance for certain disruptions may not be available, affordable or adequate. The effects of climate change, including extreme weather events, longterm changes in temperature levels and water availability may exacerbate these risks. Such disruption has in the past and could in the future interrupt our ability to manufacture certain products. Any significant supply chain disruption for the reasons stated above or otherwise could have a material adverse impact on our financial statements.

Our financial condition and results of operations have been impacted and may in the future be adversely affected by the ongoing COVID-19 pandemic.

We continue to closely monitor the impact of the global COVID-19 pandemic on all aspects of our operations and regions, including its effect on our consumers, operations, employees, trade customers, suppliers and distribution channels. Beginning in 2020, the pandemic created significant business disruption and economic uncertainty which adversely impacted and continues to adversely impact our manufacturing operations, supply chain, and distribution channels. While the immediate impacts of the COVID-19 pandemic have been assessed, the long-term magnitude and duration of the disruption, including supply chain disruption, and resulting impact in global business activity remains uncertain. Many factors that have impacted us and others that may impact us in the future, such as timing and availability of effective treatments and vaccines, as well as vaccination rates among the population in the United States and many of the countries in which we operate, and new variants of COVID-19 are out of our control. The adverse impact of the pandemic is expected to continue and may materially affect our financial statements in future periods.

We have not yet determined with certainty the extent to which our existing insurance will respond to pandemic-related impacts. In addition, we cannot predict the impact that COVID-19 will have on our trade customers, suppliers, consumers, and each of their financial conditions; however, any material effect on these parties could adversely impact us. The impact of COVID-19 may also exacerbate other risks discussed elsewhere in Item 1A. Risk Factors in this Annual Report on Form 10-K, any of which could have a material adverse effect on our financial statements.

We face risks associated with our presence in emerging markets.

Our growth plans include efforts to increase revenue from emerging markets, including through acquisitions. Local business practices in these countries may not comply with U.S. laws, local laws or other laws applicable to us or our compliance policies, and non-compliant practices may result in



increased liability risks. For example, we may incur unanticipated costs, expenses or other liabilities as a result of an acquisition target's violation of applicable laws, such as the U.S. Foreign Corrupt Practices Act (FCPA) or similar worldwide anti-bribery laws in non-U.S. jurisdictions. We may incur unanticipated costs or expenses, including post-closing asset impairment charges, expenses associated with eliminating duplicate facilities, litigation, and other liabilities. For example, we incurred significant impairment and restructuring expenses in the years following our acquisition of Indesit in 2014. In addition, our recent acquisitions have and future acquisitions may increase our exposure to other risks associated with operating internationally, including foreign currency exchange rate fluctuations; political, legal and economic instability; inflation; changes in tax rates and tax laws; and work stoppages and labor relations, in addition to other risks elsewhere in Item 1A. Risk Factors in this Annual Report on Form 10-K.

Risks associated with our international operations may decrease our revenues and increase our costs.

For the year ended December 31, 2022, sales outside our North America region represented approximately 42% of our net sales. We expect that international sales will continue to account for a significant percentage of our net sales. Accordingly, we have faced and continue to face numerous risks associated with conducting international operations, any of which could negatively affect our financial performance. These risks include the following:

- COVID-19-related shutdowns, the timing, availability and effectiveness of treatments and vaccines, and other pandemic-related uncertainties in the countries in which we operate;
- Political, legal, and economic instability and uncertainty;
- Foreign currency exchange rate fluctuations;
- Changes in foreign tax rules, regulations and other requirements, such as changes in tax rates and statutory and judicial interpretations of tax laws;
- Changes in diplomatic and trade relationships, including sanctions and related regulations resulting from the current political situation in countries in which we do business;
- Inflation and/or deflation, and changes in interest rates;
- · Changes in foreign country regulatory requirements, including data privacy laws;
- Various import/export restrictions and disruptions and the availability of required import/export licenses;
- Imposition of tariffs and other trade barriers;
- Managing widespread operations and enforcing internal policies and procedures such as compliance with U.S. and foreign anti-bribery, anticorruption regulations and anti-money laundering regulations, such as the FCPA, and antitrust laws;
- · Labor disputes and work stoppages at our operations and suppliers;
- Government price controls;
- · Trade customer insolvency and the inability to collect accounts receivable; and
- Limitations on the repatriation or movement of earnings and cash

As a U.S. corporation, we are subject to the FCPA, which may place us at a competitive disadvantage to foreign companies that are not subject to similar regulations. Additionally, any suspicion or determination that we have violated the FCPA or other anti-corruption laws could have a material adverse effect on us.



On August 31, 2022, we completed the sale of our Russian business to Arcelik and recorded a loss on disposal. We continue to closely monitor the impact of the ongoing conflict in Ukraine on all aspects of our operations, including most importantly, the safety and security of our employees in the region. The impact of the conflict in Ukraine and resulting sanctions and export controls, include, but are not limited to, macro financial impacts resulting from the exclusion of Russian financial institutions from the global banking system; operational risks, including potential logistics, sales, distribution, and energy related challenges; and reductions in consumer and trade customer demand. Sanctions and export control laws may also have an indirect adverse effect on our business. Sanctions against Russia have contributed to adverse changes in the global price and availability of certain raw materials, which has and could reduce our sales and earnings or otherwise have an adverse effect on our operations, and any future additional export controls or sanctions imposed by the United States, United Kingdom, the European Union, or other countries could further exacerbate these effects. We may also experience potential additional impacts in the future.

We have not determined the extent to which our existing insurance coverage will respond to these impacts, or the extent to which any of the United States, European Union or other government actions may mitigate these impacts, if at all.

Risks associated with unanticipated social, political and/or economic events may materially and adversely impact our business.

Terrorist attacks, cyber events, armed conflicts (including the war in Ukraine discussed elsewhere in Risk Factors), civil unrest, espionage, natural disasters, governmental actions, epidemics and pandemics (including the impacts of COVID-19 discussed elsewhere in Risk Factors) have and could affect our domestic and international sales, disrupt our supply chain, and impair our ability to produce and deliver our products. Many of such events have impacted and could directly impact our physical facilities or those of our suppliers or customers.

We have been and may be subject to information technology system failures, network disruptions, cybersecurity attacks and breaches in data security, which may materially adversely affect our operations, financial condition and operating results.

We depend on information technology to improve the effectiveness of our operations, to interface with our customers, consumers and employees, to maintain the continuity of our manufacturing operations, and to maintain financial accuracy and efficiency. In addition, we collect, store, and process confidential or sensitive data, including proprietary business information, personal data or other information that is subject to privacy and security laws, regulations and/or customer-imposed controls. Our business processes and data sharing across suppliers and vendors is dependent on technology system availability. Our systems may depend, directly or indirectly, on software developed by third parties (such as open source libraries or vendor software) and we may have limited visibility into the robustness of the security practices followed during design, development, or remediation of this third party software. The failure of any such systems, whether internal or third-party, could disrupt our operations by causing transaction errors, processing inefficiencies, delays or cancellation of customer orders, the loss of or damage to intellectual property and the unauthorized disclosure or compromise of personal data of consumers and employees or of commercially sensitive information.

In addition, we have outsourced certain technology services and administrative functions to third-party service providers and may outsource additional functions in the future. If these service providers do not perform effectively or experience failures, we may experience similar issues depending on the function involved. In addition, we may not achieve expected cost savings of outsourcing and may incur additional costs to correct errors made by such service providers.

Our information systems, or those of our third-party service providers, have been in the past and could be in the future impacted by malicious activity of threat actors intent on extracting or corrupting information or disrupting business processes, or by unintentional data-compromising activities by our employees or service providers.



Such unauthorized access has in the past and could in the future disrupt our business and result in the loss of assets. Cyber attacks are becoming more sophisticated and include ransomware attacks, attempts to gain unauthorized access to data, social engineering and other security breaches that have in the past and could in the future lead to disruptions in availability of critical systems, unauthorized release of confidential or otherwise protected information, and corruption of data. Our growth in the areas of direct-to-consumer sales and connected appliances (the "Internet of Things"), and increasingly advanced data processing capabilities, accompanied by increasing handling of consumer information, and our reliance on remote work arrangements, has increased these risks. These events have in the past and could in the future impact our customers, consumers, employees, third-parties and reputation and lead to financial losses from remediation actions, loss of business or potential litigation or regulatory liability or an increase in expenses. While we have not yet experienced any material impacts from a cyber attack, any one or more future cyber attacks could have a material adverse effect on our financial statements. Further, market dynamics are increasingly driving heightened cybersecurity protections and mandating cybersecurity standards in our products, and we may incur additional costs to address these increased risks and to comply with such demands.

Product-related liability or product recall costs could adversely affect our business and financial performance.

We have been and may in the future be exposed to product-related liabilities, which in some instances may result in product redesigns, product recalls, or other corrective action. In addition, any claim, product recall or other corrective action that results in significant adverse publicity, particularly if those claims or recalls cause customers to question the safety or reliability of our products, may negatively affect our financial statements. For example, we have undertaken corrective action initiatives in EMEA related to certain legacy Indesit-designed washer and Indesit-produced dryers. We maintain product liability insurance, but it may not be adequate to cover losses related to product liability claims brought against us. Product liability insurance could become more expensive and difficult to maintain and may not be available on commercially reasonable terms, if at all. We may be involved in class action litigation or product recalls for which we generally have not purchased insurance, and may be involved in other litigation or events for which insurance products may have limitations.

We regularly engage in investigations of potential quality and safety issues as part of our ongoing effort to deliver quality products to our customers. We are currently investigating certain potential quality and safety issues globally, and as appropriate, we undertake to effect repair or replacement of appliances in the event that an investigation leads to the conclusion that such action is warranted. Actual costs of these and any future issues depend upon several factors, including the number of consumers who respond to a particular recall, repair and administrative costs, whether the cost of any corrective action is borne by us or the supplier, and, if borne by us, whether we will be successful in recovering our costs from the supplier. The actual costs incurred as a result of these issues and any future issues could have a material adverse effect on our financial statements.

Our ability to attract, develop and retain executives and other qualified employees is crucial to our results of operations and future growth.

We depend upon the continued services and performance of our key executives, senior management and skilled personnel, particularly professionals with experience in our business, operations, engineering, technology and the home appliance industry. While we strive to attract, develop and retain these individuals through execution of our human capital strategy (see "Human Capital Management" in Item 1), we cannot be sure that any of these individuals will continue to be employed by us. In the case of talent losses, significant time is required to hire, develop and train skilled replacement personnel. We must also attract, develop, and retain individuals with the requisite engineering and technical expertise to develop new technologies and introduce new products and services, particularly as we increase investment in our digital and "Internet of Things" capabilities.



Like many other companies, we are subject to fluctuations in the availability of qualified labor in certain key positions. As an example, in today's labor market, it is challenging to attract and retain qualified talent for key roles within the company, which could lead to increased wage inflation or impede our ability to execute certain key strategic initiatives as we respond to this labor shortage.

A shortage of key employees can jeopardize the Company's ability to implement its business objectives, and changes in key executives can result in loss of continuity, loss of accumulated knowledge, departures of other key employees, disruptions to our operations and inefficiency during transition periods. In addition, if we are unable to enforce certain non-compete covenants and confidentiality provisions when key employees leave for a competitor, we may lose a competitive advantage arising from confidential and proprietary company information known to such former employees. An inability to hire, develop, transfer retained knowledge, engage and retain a sufficient number of qualified employees could materially hinder our business by, for example, delaying our ability to bring new products and services to market or impairing the success of our operations, which could adversely affect our results of operations.

A deterioration in labor relations could adversely impact our global business.

As of December 31, 2022, we had approximately 61,000 employees globally. We are subject to separate collective bargaining agreements with certain labor unions, as well as various other commitments regarding our workforce. We periodically negotiate with certain unions representing our employees and may be subject to work stoppages or may be unable to renew collective bargaining agreements on the same or similar terms, or at all. In addition, our global restructuring activities have in the past and may in the future be received negatively by governments and unions and attract negative media attention, which may delay the implementation of such plans. A deterioration in labor relations may have a material adverse effect on our financial statements.

FINANCIAL RISKS

Fluctuations and volatility in the cost and availability of raw materials and purchased components could adversely affect our operating results.

The sources and prices of the primary materials (such as steel, resins, and base metals) used to manufacture our products and components containing those materials are susceptible to significant global and regional price fluctuations or availability due to inflation, supply and demand trends, the COVID-19 pandemic, transportation and fuel costs, port and shipping capacity, labor costs or disputes, government regulations, including increased homeland security requirements, and tariffs, changes in currency exchange rates and interest rates, price controls, the economic climate, severe weather, climate change and other unforeseen circumstances. For example, we experienced significant raw material inflation in 2021 and 2022, respectively, in addition to many other cost increases throughout our business. In addition, we engage in contract negotiations and enter into commodity swap contracts to manage risk associated with certain commodities purchases, and we have in the past and may in the future experience losses based on commodity price changes. Significant increases in materials cost and availability and other costs now and in the future could have a material adverse effect on our financial statements. As an example, in recent years the company has experienced and expects to continue to experience significant levels of commodity, logistics and wage inflation across our businesses. We have responded to these inflationary factors with strong cost reduction initiatives and cost-based price increases. An inability to respond to inflationary pressures effectively could have a material adverse effect on our financial statements.

Foreign currency fluctuations may affect our financial performance.

We generate a significant portion of our revenue and incur a significant portion of our expenses in foreign currencies. Changes in the exchange rates of functional currencies of those operations affect the U.S. dollar value of our revenue and earnings from our foreign operations. We use currency forwards, net investment hedges, and options to manage our foreign currency transaction exposures. We cannot completely eliminate our exposure to foreign currency fluctuations, which have and may adversely affect our financial performance. In addition, because our consolidated financial results are reported in U.S. dollars, as we generate sales or earnings in other currencies,



the translation of those results into U.S. dollars can result in a significant increase or decrease in the amount of those sales or earnings. Finally, the amount of legal contingencies related to foreign operations may fluctuate significantly based upon changes in exchange rates and usually cannot be managed with currency forwards, options or other arrangements. Such fluctuations in exchange rates can significantly increase or decrease the amount of any legal contingency related to our foreign operations and make it difficult to assess and manage the potential exposure.

Goodwill and indefinite-lived intangible asset impairment charges have in the past and may in the future adversely affect our operating results.

We have a substantial amount of goodwill and indefinite-lived intangible assets, primarily trademarks, on our balance sheet. We test the goodwill and intangible assets for impairment on an annual basis and when events occur or circumstances change that indicate that the fair value of the reporting unit or intangible asset may be below its carrying amount. Fair value determinations require considerable judgment and are sensitive to inherent uncertainties and changes in estimates and assumptions regarding revenue growth rates, EBIT margins, capital expenditures, working capital requirements, tax rates, terminal growth rates, discount rates, royalty rates, benefits associated with a taxable transaction and synergies available to market participants. Declines in market conditions, a trend of weaker than anticipated financial performance for our reporting units or declines in projected revenue for our trademarks, a decline in our share price for a sustained period of time, an increase in the market-based weighted average cost of capital or a decrease in royalty rates, among other factors, are indicators that the carrying value of our goodwill or indefinite-lived intangible assets may not be recoverable. We recorded a goodwill impairment charge for our EMEA reporting unit of \$278 million and recorded an impairment charge of \$106 million for certain other intangible assets, each during the second quarter of 2022. In the fourth quarter of 2022, and in connection with the planned divestiture of our European major domestic appliance business, the remaining carrying value of \$255 million for the EMEA trademarks was classified as held for sale. We did not record any impairment charges for the year ended December 31, 2021. During the fourth quarter of 2022, we completed the acquisition of the InSinkErator business and as a result recorded an increase in goodwill of \$1.1 billion and an increase of intangible assets of \$1.6 billion. We may in the future be required to record a goodwill or intangible asset impairment charge th

Impairment of long-lived assets may adversely affect our operating results.

Our long-lived asset groups are subject to an impairment assessment when certain triggering events or circumstances indicate that their carrying value may be impaired. If the carrying value exceeds our estimate of future undiscounted cash flows of the operations related to the asset group, an impairment is recorded for the difference between the carrying amount and the fair value of the asset group. The results of these tests for potential impairment may be adversely affected by unfavorable market conditions, our financial performance trends, or an increase in interest rates, among other factors. If as a result of the impairment test we determine that the fair value of any of our long-lived asset groups is less than its carrying amount, we may incur an impairment charge that could have a material adverse effect on our financial statements.

We face inventory valuation risk.

We write down product and component inventories that have become obsolete or do not meet anticipated demand or net realizable value. No assurance can be given that, given the unpredictable pace of product obsolescence and business conditions with trade customers and in general, we will not incur additional inventory related charges. Such charges could negatively affect our financial statements.

Significant differences between actual results and estimates of the amount of future funding for our pension plans and postretirement health care benefit programs, and significant changes in funding assumptions or significant increases in funding obligations due to regulatory changes, could adversely affect our financial results.

We have both funded and unfunded defined benefit pension plans that cover certain employees around the world. We also have unfunded postretirement health care benefit plans for eligible retired employees. The Employee Retirement Income Security Act of 1974 (ERISA) and the Internal Revenue Code, as amended, govern the funding obligations for our U.S. pension plans, which are our principal pension plans. Our U.S. defined benefit plans were frozen on or before December 31, 2006 for substantially all participants. Since 2007, U.S. employees have been eligible for an enhanced employer contribution under Whirlpool's defined contribution (401(k)) plan.

As of December 31, 2022, our projected benefit obligations under our pension plans and postretirement health and welfare benefit programs exceeded the fair value of plan assets by an aggregate of approximately \$0.4 billion, including \$0.3 billion of which was attributable to pension plans and \$0.1 billion of which was attributable to postretirement health care benefits. Estimates for the amount and timing of the future funding obligations of these pension plans and postretirement health and welfare benefit plans are based on various assumptions, including discount rates, expected long-term rate of return on plan assets, life expectancies and health care cost trend rates. These assumptions are subject to change based on changes in interest rates on high quality bonds, stock and bond market returns, health care cost trend rates and regulatory changes, all of which are largely outside our control. Significant differences in results or significant changes in assumptions may materially affect our postretirement obligations and related future contributions and expenses.

LEGAL & COMPLIANCE RISKS

Unfavorable results of legal and regulatory proceedings could materially adversely affect our business and financial condition and performance.

We are or may in the future become subject to a variety of litigation and legal compliance risks relating to, among other things: products; intellectual property rights: income and indirect taxes: environmental matters (including matters related to climate change): corporate matters; commercial matters; credit matters; competition laws; distribution, marketing and trade practice matters; customs and duties; occupational health and safety (including matters related to the COVID-19 pandemic), industrial accidents, anti-bribery and anti-corruption regulations; energy regulations; data privacy regulations; financial and securities regulations; and employment and benefit matters. For example, we are currently disputing certain income and indirect tax related assessments issued by the Brazilian authorities (see Note 8 and Note 15); and we are disputing certain income and indirect tax assessments in various legal proceedings in Italy. India and other jurisdictions globally. Unfavorable outcomes regarding these assessments could have a material adverse effect on our financial statements in any particular reporting period. Results of legal and regulatory proceedings cannot be predicted with certainty and for some matters, such as class actions, no insurance is cost-effectively available. Regardless of merit, legal and regulatory proceedings may be both time-consuming and disruptive to our operations and could divert the attention of our management and key personnel from our business operations. Such proceedings could also generate significant adverse publicity and have a negative impact on our reputation and brand image, regardless of the existence or amount of liability. We estimate loss contingencies and establish accruals as required by GAAP, based on our assessment of contingencies where liability is deemed probable and reasonably estimable, in light of the facts and circumstances known to us at a particular point in time. Subsequent developments in legal proceedings, volatility in foreign currency exchange rates and other factors may affect our assessment and estimates of the loss contingency recorded and could result in an adverse effect on our results of operations in the period in which a liability would be recognized or cash flows for the period in which amounts would be paid. Actual results may significantly vary from our reserves.

We are subject to, and could be further subject to, governmental investigations or actions by other third parties.

We are subject to various federal, foreign and state laws, including antitrust and product-related laws and regulations, violations of which can involve civil or criminal sanctions. Responding to governmental investigations or other actions may be both time-consuming and disruptive to our operations and could divert the attention of our management and key personnel from our business



operations. For example, the second part of a French Competition Authority investigation, which is expected to focus primarily on manufacturer interactions with retailers, is ongoing. The impact of these and other investigations and lawsuits could have a material adverse effect on our financial statements and harm our reputation.

Changes in the legal and regulatory environment, including data privacy and protection, and changes in taxes and tariffs, could limit our business activities, increase our operating costs, reduce demand for our products or result in litigation or regulatory action.

The conduct of our businesses, and the production, distribution, sale, advertising, labeling, safety, transportation and use of many of our products, are subject to various laws and regulations administered by federal, state and local governmental agencies in the United States, as well as to foreign laws and regulations administered by government entities and agencies in countries in which we operate. Compliance with these regulations may be require us to, among other things, change our manufacturing processes or product offerings, or undertake other costly activities. In addition, we operate in an environment in which there are different and potentially conflicting data privacy and data protection laws in effect in the various U.S. states and foreign jurisdictions in which we operate and we must understand and comply with each law and standard in each of these jurisdictions. For example, the European Union's General Data Protection Regulation, the California Consumer Privacy Act and the Brazilian General Data Protection Law, and various other privacy and data protection standards for which we must comply. These expanding privacy and data protection laws may affect our collection, processing, and cross-border transfer of consumer information and other personal data, such as in connection with our growth in the areas of direct-to-consumer sales, Internet of Things, and the digital space. Some of the laws allow for significant fines, reaching several percentage points of global corporate revenues or more. These laws and regulations may change, sometimes dramatically, as a result of political, economic or social may impact our results or increase our costs or liabilities. Additionally, we could be subjected to future liabilities, fines or penalties or the suspension of product production for failing to comply, or being alleged as failing to comply, with various laws and regulations, including environmental regulations.

Additionally, as a global company headquartered in the United States, we are exposed to the impact of U.S. and global tax changes, especially those that affect the effective corporate income tax rate. In August 2022, the United States enacted the Inflation Reduction Act of 2022 ("the Act"), which, among other provisions, created a 1% excise tax on share repurchases and a new corporate minimum tax for certain corporations with regular corporate income tax liabilities below, in general, 15% of their consolidated GAAP pre-tax income. We do not expect the Act to have a material impact on our effective tax rate; however, it is possible that the U.S. or another jurisdiction could enact tax legislation in the future that could have a material impact on our tax rate.

The Organization for Economic Co-operation and Development (the "OECD") is currently working on the base erosion and profit shifting 2.0 project (the "BEPS Project"), which is intended to modernize the international tax system by, among other measures, ensuring that large multinational enterprises pay a minimum level of tax in each of the jurisdictions in which they operate (such minimum tax proposal, "Pillar Two"). Pillar Two addresses the risk of profit shifting to entities in low tax jurisdictions by introducing a global minimum tax rate of 15%. In December 2021, the OECD released model rules in respect of Pillar Two (the "GloBE Rules"). If implemented in their current form by the members of the OECD/G20 Inclusive Framework on BEPS, the GloBE rules would impose a top-up tax on profits arising in a jurisdiction whenever the effective tax rate of a large multinational enterprise, determined on a jurisdictional basis, is below the 15% minimum rate. In December 2022, the European Union member states formally adopted the European Commission's proposal for a Directive ensuring a 15% minimum effective tax rate for large multinational groups (the "Pillar Two Directive"). The Pillar Two Directive is expected to be implemented in the national law of the European Union member states by December 31, 2023. If Pillar Two (including the GloBE rules) and the Pillar Two Directive are implemented in the domestic laws of any jurisdictions in which we operate, or via international treaties entered into between such jurisdictions, we expect they

would apply to our subsidiaries and could impact our consolidated effective corporate income tax rate as well as increase our tax compliance costs incurred to track and collect such taxes. Until the OECD's proposals on Pillar Two (including the GloBE Rules), and the Pillar Two Directive for the EU member states, have been implemented under domestic laws and/or international treaties, the extent of any impact on our tax liabilities and operations cannot be determined accurately and remains uncertain.

In addition, the current domestic and international political environment, including government shutdowns and changes to U.S. policies related to global trade and tariffs, has resulted in uncertainty surrounding the future state of the global economy. Many of our most significant competitors are global companies, and in an escalating global trade conflict or the imposition of tariffs, their respective governments may impose regulations that are favorable to our competitors. The U.S. federal government may propose additional changes to international trade agreements, tariffs, taxes, and other government rules and regulations. These regulatory changes could significantly impact our business and financial performance. For additional information about our consolidated tax provision, see Note 15 to the Consolidated Financial Statements.

The impact of climate change and climate change or other environmental regulation may adversely impact our business.

The effects of climate change, whether involving physical risks or transition risks, could have an impact on our business and have in the past and could in the future cause us to incur capital and other expenditures to comply with various laws and regulations, especially relating to the protection of the environment, human health and safety, and water and energy efficiency, and may also exacerbate other risks discussed elsewhere in Item 1A. Risk Factors in this Annual Report on Form 10-K, which could have an adverse effect on our business. Climate change regulations at the federal, state or local level, or in international jurisdictions, or customer or consumer preferences or expectations, could require us to limit emissions, change our manufacturing processes or product offerings, or undertake other costly activities. For example, various municipal, state, and federal regulators have discussed, proposed, or enacted new regulations or bans on appliances that utilize natural gas citing climate change and other regulatory concerns, which would impose transition costs and impact our product mix and product offerings, among other impacts. We recognize that making changes to our supply chain, manufacturing processes and product offerings can and does introduce transition risks. Among these are the risk that our more efficient product offerings are not competitive in terms of price or consumer perception; the risk that our upstream suppliers are unable to deliver lower emissions sources of supply that are cost and quality-competitive; the risk that we fail to continually innovate to develop products and manufacturing processes with a lower carbon footprint; and, specific to our recycled plastics initiative (a pledge in our EMEA region to use an average 18% recycled plastic content by 2025), the risk that we fail to develop solutions to incorporate reformulated plastics materials that meet our rigorous quality and safety standards.

We are also subject to global regulations related to chemical substances and materials in our products (such as the U.S. Toxic Substances Control Act), which may require us to modify the materials used in our products or undertake activities which may have a cost impact. There is also increased focus by governmental and non-governmental entities on sustainability matters. In addition, a number of governmental bodies have finalized, proposed or are contemplating additional legislative and regulatory changes in response to the potential effects of climate change. In particular, cleanup obligations that might arise at any of our manufacturing sites or the imposition of more stringent environmental laws in the future could adversely affect our business.

We have set rigorous science-based targets for greenhouse gas reductions and related sustainability goals, including a net zero emissions target in our plants and operations that was announced in 2021. Any failure to achieve our sustainability goals or reduce our impact on the environment, any changes in the scientific or governmental metrics utilized to objectively measure success, or the perception that we have failed to act responsibly regarding climate change could result in negative publicity and adversely affect our reputation as well as our relationships with customers, investors and other stakeholders, which could in turn adversely affect our business operations, reputation, including a reduction in customer and consumer sentiment and negatively impact our financial



condition, including our access to capital and cost of debt. In addition, not all of our competitors may seek to establish climate or other ESG targets and goals, or at a comparable level to ours, which could result in our competitors achieving competitive advantages through lower supply chain or operating costs, which could adversely affect our business, results of operations, financial condition and prospects.

Additionally, any failure in our procedures to monitor climate related regulatory and policy changes in the jurisdictions in which we operate or in our processes and tools to track our greenhouse gas emissions and assess both operational and financial impacts of climate-related regulations, and any failure to comply with any such regulations and policies, could subject us to additional costs and penalties and harm to our reputation. Violations of environmental, health and safety laws are subject to civil, and, in some cases, criminal sanctions. As a result of these various uncertainties, we may incur unexpected interruptions to operations, fines, penalties or other reductions in income which could adversely affect our business, financial condition and results of operations, and harm our reputation.

GENERAL RISKS

We are exposed to risks associated with the uncertain global economy.

The current domestic and international political and economic environment are posing challenges to the industry in which we operate. A number of economic factors, including the impact of the COVID-19 pandemic, gross domestic product, availability of consumer credit, interest rates, consumer sentiment and debt levels, retail trends, housing starts, sales of existing homes, the level of mortgage refinancing and defaults, fiscal and credit market uncertainty, and foreign currency exchange rates, currency controls, inflation and deflation, generally affect demand for our products in the U.S. and other countries which we operate.

Economic uncertainty and related factors, including a potential recession or recession, may exacerbate negative trends in business and consumer spending and has caused and may cause certain customers to push out, cancel, or refrain from placing orders for our products. Uncertain market conditions, difficulties in obtaining capital, or reduced profitability has caused and may cause some customers to scale back operations, exit markets, merge with other retailers, or file for bankruptcy protection and potentially cease operations, which can also result in lower sales and/or additional inventory. These conditions have affected and may similarly affect key suppliers, which could impair their ability to deliver parts and result in delays for our products or added costs.

A decline in economic activity and conditions in certain areas in which we operate have had an adverse effect on our financial condition and results of operations in recent years, and future declines and adverse conditions could have a similar adverse effect. Regional, political and economic instability in countries in which we do business may adversely affect business conditions, disrupt our operations, and have an adverse effect on our financial condition and results of operations. In addition, we expect to continue to be impacted by the global supply chain issues discussed elsewhere in Item 1A. Risk Factors in this Annual Report on Form 10-K.

Uncertainty about future economic and industry conditions also makes it more challenging for us to forecast our operating results, make business decisions, and identify and prioritize the risks that may affect our businesses, sources and uses of cash, financial condition and results of operations. We may be required to implement additional cost reduction efforts, including restructuring activities, which may adversely affect our ability to capitalize on opportunities in a market recovery. In addition, our operations are subject to general credit, liquidity, foreign exchange, market and interest rate risks. Our ability to access liquidity or borrow to invest in our businesses, fund strategic acquisitions and refinance maturing debt obligations depends in part on access to the capital markets. For example, the United States Federal Reserve began raising its benchmark rate in March 2022, increasing the rate by a total of 3.75% since the start of 2022. Such increases and any future increases may, among other things, reduce the availability and increase the costs of obtaining new variable rate debt and refinancing existing indebtedness, and adversely affect our financial condition and results of operations. If inflation increases costs beyond our ability to control, we may not be able to adjust prices or use our portfolio strategy to sufficiently offset the effect without negatively



impacting consumer demand or our gross margin.

If we do not timely and appropriately adapt to changes resulting from the uncertain macroeconomic environment and industry conditions, or to difficulties in the financial markets, or if we are unable to continue to access the capital markets, our financial statements may be materially and adversely affected.

ITEM 1B. UNRESOLVED STAFF COMMENTS

None.

ITEM 2. PROPERTIES

Our principal executive offices are located in Benton Harbor, Michigan. On December 31, 2022, our principal manufacturing operations were carried on at 35 locations in 10 countries worldwide. We occupied a total of approximately 68 million square feet devoted to manufacturing, service, sales and administrative offices, warehouse and distribution space. Over 43 million square feet of such space was occupied under lease. Whirlpool properties include facilities which are suitable and adequate for the manufacture and distribution of Whirlpool's products.



The Company's principal manufacturing locations by operating segment were as follows:

Operating Segment	North America	Europe, Middle East and Africa	Latin America	Asia
Manufacturing Locations	12	9	;	8 6
ITEM 3. LEGAL PROCEEDIN	GS			

Information regarding legal proceedings can be found in Note 8 to the Consolidated Financial Statements and is incorporated herein by reference.

ITEM 4. MINE SAFETY DISCLOSURES

Not applicable.

ITEM 5. MARKET FOR REGISTRANT'S COMMON EQUITY, RELATED STOCKHOLDER MATTERS AND ISSUER PURCHASES OF EQUITY SECURITIES

Whirlpool's common stock is listed on the New York Stock Exchange and the NYSE Chicago under the ticker symbol WHR. As of February 3, 2023, the number of holders of record of Whirlpool common stock was approximately 7,742.

On April 19, 2021, our Board of Directors authorized a share repurchase program of up to \$2 billion, which has no expiration date. On February 14, 2022, the Board of Directors authorized an additional \$2 billion in share repurchases under the Company's ongoing share repurchase program. During the twelve months ended December 31, 2022, we repurchased approximately 4.8 million shares under these share repurchase programs at an aggregate purchase price of approximately \$903 million. At December 31, 2022, there were approximately \$2.6 billion in remaining funds authorized under this program.

Share repurchases are made from time to time on the open market as conditions warrant. These programs do not obligate us to repurchase any of our shares and they have no expiration date.

The following table summarizes repurchases of Whirlpool's common stock in the three months ended December 31, 2022:

Period (Millions of dollars, except number and price per share)	Total Number of Shares Purchased	rage Price Paid per Share	Total Number of Shares Purchased as Part of Publicly Announced Plans or Programs	Approximate Dollar Value of Shares that May Yet Be Purchased Under the Plans
October 1, 2022 through October 31, 2022	—	\$ —	—	\$ 2,587
November 1, 2022 through November 30, 2022	_	—	—	2,587
December 1, 2022 through December 31, 2022	—	—	—	\$ 2,587
Total		\$		=

ITEM 6.	[RESERVED]
None.	

ITEM 7. MANAGEMENT'S DISCUSSION AND ANALYSIS OF FINANCIAL CONDITION AND RESULTS OF OPERATIONS

The following Management Discussion and Analysis of Financial Condition and Results of Operations (MD&A) is intended to promote understanding of the results of operations and financial condition of the Company and generally discusses the results of operations for the current year compared to prior two years. MD&A is provided as a supplement to, and should be read in connection with, the Consolidated Financial Statements and Notes to the Consolidated Financial Statements included in this Form 10-K.

Certain references to particular information in the Notes to the Consolidated Financial Statements are made to assist readers.

OVERVIEW

Whirlpool significantly accelerated its portfolio transformation with the divestiture of its Russia business, the acquisition of InSinkErator and the conclusion of the EMEA strategic review which resulted in an agreement to contribute Whirlpool's European major domestic appliance business to a newly formed entity. Collectively, these actions are expected to deliver an enhanced financial profile as we transform our portfolio to a high-growth, high-margin business.

In a challenging macroeconomic cycle, including softening consumer sentiment and inflationary pressures, Whirlpool's full-year net sales declined 10%, including Whirlpool Russia net sales of \$138 million in 2022 compared to \$505 million of net sales in the prior year. Whirlpool saw GAAP net loss available to Whirlpool of \$1,519 million (net loss margin of (7.7)%), or \$(27.18) per share, compared to GAAP net earnings available to Whirlpool of \$1,783 (net earnings margin of 8.1%), or \$28.36 per share in the same prior-year period. Additionally, Whirlpool delivered ongoing (non-GAAP) earnings per share of \$19.64 and full-year ongoing EBIT margin of 6.9%, compared to \$26.59 and 10.8% in the same prior-year period. On a GAAP basis, net loss margins were impacted by \$1.9 billion due to primarily non-cash charges related to the divestiture of the Whirlpool Russia business and the conclusion of the strategic review of EMEA. On a GAAP and ongoing basis Whirlpool's results were impacted by lower volumes and cost inflation partially offset by favorable price/mix and lower GAAP and adjusted tax rates.

Cash provided by operating activities of \$1.4 billion, compared to \$2.2 billion in 2021, alongside free cash flow (non-GAAP) of \$820 million in 2022, compared to \$1.7 billion in 2021, primarily driven by lower earnings, partially offset by favorable working capital and hedge settlements in the current period.

In 2022, Whirlpool returned \$1.3 billion in cash to shareholders, including a twenty-five percent increase in our quarterly dividend and over \$900 million of share repurchases, in addition to the \$1.4 billion returned to shareholders in 2021.

Please see "Non-GAAP Financial Measures" elsewhere in this Management's Discussion and Analysis for a reconciliation of these non-GAAP financial measures.



RESULTS OF OPERATIONS

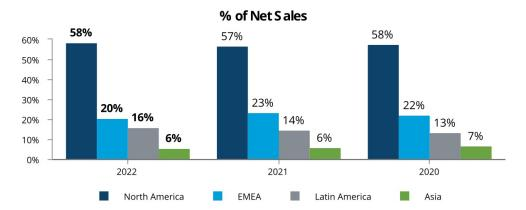
The following table summarizes the consolidated results of operations:

			D	ecember 31,		
Consolidated - In Millions (except per share data)	2022	Better/(Worse) %		2021	Better/(Worse) %	2020
Net sales	\$ 19,724	(10.3)%	\$	21,985	13.0%	\$ 19,456
Gross margin	3,073	(30.3)		4,409	14.8	3,842
Selling, general and administrative	1,820	12.5		2,081	(10.9)	1,877
Restructuring costs	21	44.7		38	86.8	288
Impairment of goodwill and other intangibles	384	nm		_	nm	7
(Gain) loss on sale and disposal of businesses	1,869	nm		(105)	nm	(7)
Interest and sundry (income) expense	(19)	(88.1)		(159)	nm	(21)
Interest expense	190	(8.6)		175	7.4	189
Income tax expense	265	48.8		518	(35.6)	382
Net earnings available to Whirlpool	(1,519)	nm		1,783	65.9	1,075
Diluted net earnings available to Whirlpool per share	\$ (27.18)	nm	\$	28.36	67.0%	\$ 16.98

nm: not meaningful

Consolidated net sales for 2022 decreased by 10.3% compared to 2021, primarily driven by lower volumes, divestiture of our Russia business and the impact of foreign currency, partially offset by the favorable impact of product/price mix. Excluding the impact of foreign currency, net sales for 2022 decreased 8.1% compared to 2021. Consolidated net sales for 2021 increased 13.0% compared to 2020, primarily driven by the favorable impact of product price/mix. Excluding the impact of foreign currency, net sales for 2021 increased 12.3% compared to 2020.

The chart below summarizes the balance of net sales by operating segment for 2022, 2021 and 2020, respectively.



The consolidated gross margin percentage for 2022 decreased to 15.6% compared to 20.1% in 2021, primarily driven by lower volume, cost inflation and inventory reduction actions, partially offset by favorable product price/mix. The consolidated gross margin percentage for 2021 increased to 20.1% compared to 19.7% in 2020, primarily driven by the favorable impact of product price/mix, partially offset by raw material inflation and increased marketing and technology investments.

MANAGEMENT'S DISCUSSION AND ANALYSIS OF FINANCIAL CONDITION AND RESULTS OF OPERATIONS - (CONTINUED)

Results of Operating Segments

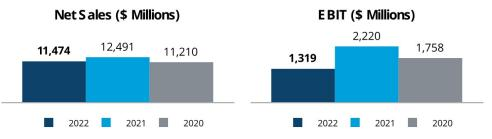
Our operating segments are based upon geographical region and are defined as North America, EMEA, Latin America and Asia. These regions also represent our reportable segments. The chief operating decision maker, who is the Company's Chairman and Chief Executive Officer, evaluates performance based on each segment's earnings (loss) before interest and taxes (EBIT), which we define as operating profit less interest and sundry (income) expense and excluding restructuring costs, asset impairment charges and certain other items that management believes are not indicative of the region's ongoing performance, if any. See Note 16 to the Consolidated Financial Statements for additional information.

On January 16, 2023, Whirlpool entered into a contribution agreement with Arçelik A.Ş ("Arcelik") related to our European major domestic appliance business which is reported within our EMEA reportable segment. The European disposal group met the criteria for held for sale accounting during the fourth quarter of 2022. The operations of the disposal group did not meet the criteria to be presented as discontinued operations. The transaction is expected to close in the second half of 2023 and the results of European major domestic appliance business will be included in our financials until closing of the transaction. For additional information, see Note 17 to the Consolidated Financial Statements. Whirlpool will retain ownership of its EMEA KitchenAid small domestic appliance business.

The following is a discussion of results for each of our operating segments. Each of our operating segments has been impacted by COVID-19 in the areas of manufacturing operations such as a decrease in production levels resulting in production level below normal capacity. Excess capacity costs were not material for the twelve months ended December 31, 2022, 2021, or 2020. Additionally, operating segments have been impacted by disruptions in supply chains and distribution channels, among other macroeconomic impacts.

MANAGEMENT'S DISCUSSION AND ANALYSIS OF FINANCIAL CONDITION AND RESULTS OF OPERATIONS - (CONTINUED)

NORTH AMERICA



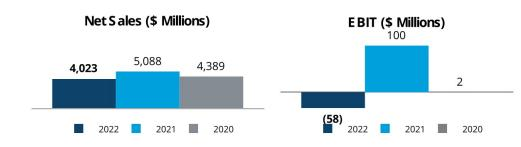
Net Sales Summary

Net sales for 2022 decreased 8.1% compared to 2021 primarily driven by lower volume, partially offset by favorable impact of product price/mix. Excluding the impact of foreign currency, net sales decreased 7.9% in 2022. Net sales for 2021 increased 11.4% compared to 2020 primarily driven by the favorable impact of product price/mix. Excluding the impact of foreign currency, net sales increased 10.9% in 2021.

EBIT Summary

EBIT margin for 2022 was 11.5% compared to 17.8% for 2021. EBIT decreased primarily due to lower volume and cost inflation, partially offset by the favorable impact of product/price mix. EBIT margin for 2021 was 17.8% compared to 15.7% for 2020. EBIT increased primarily due to the favorable impact of price/mix, partially offset by the unfavorable impacts of inflation and increased marketing and technology investments.

EMEA



Net Sales Summary

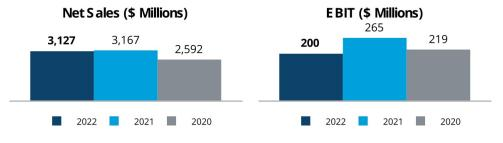
Net sales for 2022 decreased 20.9% compared to 2021 primarily driven by lower volume, unfavorable impact of foreign currency and divestiture of our Russia business, partially offset by product price/mix. Excluding the impact of foreign currency, net sales decreased 11.8% in 2022. Net sales for 2021 increased 15.9% compared to 2020 primarily due to higher volumes, the favorable impact of product price/mix, and foreign currency. Excluding the impact of foreign currency, net sales increased 12.5% in 2021.

EBIT Summary

EBIT margin for 2022 was (1.4)% compared to 2.0% for 2021. EBIT decreased primarily due to lower volume and cost inflation, partially offset by the favorable impacts of product/price mix. EBIT margin for 2021 was 2.0% compared to 0.0% for 2020. In 2021, EBIT increased primarily due to cost productivity, the favorable impacts of product price/mix and higher volumes, partially offset by the unfavorable impacts of raw material inflation.

MANAGEMENT'S DISCUSSION AND ANALYSIS OF FINANCIAL CONDITION AND RESULTS OF OPERATIONS - (CONTINUED)

LATIN AMERICA



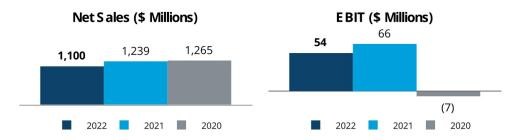
Net Sales Summary

Net sales for 2022 decreased 1.3% compared to 2021 primarily driven by lower volume, partially offset by the favorable impact of product price/mix and the impact of foreign currency. Excluding the impact of foreign currency, net sales decreased 3.5% in 2022. Net sales for 2021 increased 22.2% compared to 2020 primarily driven by the favorable impact of product price/mix and higher volumes, partially offset by the unfavorable impact of foreign currency. Excluding the impact of foreign currency and higher volumes, partially offset by the unfavorable impact of foreign currency. Excluding the impact of foreign currency, net sales increased 25.6% in 2021.

EBIT Summary

EBIT margin for 2022 was 6.4% compared to 8.4% for 2021. EBIT margin decreased primarily due to cost inflation and lower volume, partially offset by the favorable impacts of product/price mix. EBIT margin for 2021 and 2020 was 8.4%. EBIT margin was unchanged primarily due to the favorable impact of product price/mix offset by raw material inflation, the unfavorable impact of foreign currency and unfavorable cost productivity.

ASIA



Net Sales Summary

Net sales for 2022 decreased 11.2% compared to 2021 primarily due to the divestiture of Whirlpool China and unfavorable impact of foreign currency, partially offset by favorable product price/mix. Excluding the impact of foreign currency, net sales decreased 6.8% in 2022. Net sales for 2021 decreased 2.1% compared to 2020 primarily due to the divestiture of Whirlpool China, partially offset by favorable product price/mix. Excluding the impact of foreign currency, net sales decreased 3.4% in 2021.

EBIT Summary

EBIT margin for 2022 was 4.9% compared to 5.4% for 2021. EBIT decreased primarily due to lower volume and cost inflation, partially offset by the favorable impact of product price/mix. EBIT margin for 2021 was 5.4% compared to (0.5)% for 2020. EBIT increased primarily due to the favorable product price/mix and the divestiture of Whirlpool China, partially offset by the unfavorable impact of raw material inflation.



Selling, General and Administrative

	 December 31,								
Millions of dollars	2022	As a % of Net Sales		2021	As a % of Net Sales		2020	As a % of Net Sales	
North America	\$ 837	7.3 %	\$	860	6.9 %	\$	733	6.5 %	
EMEA	366	9.1		502	9.9		472	10.8	
Latin America	272	8.7		261	8.3		233	9.0	
Asia	124	11.3		151	12.2		218	17.2	
Corporate/other	221	_		307	_		221	_	
Consolidated	\$ 1,820	9.2 %	\$	2,081	9.5 %	\$	1,877	9.6 %	

The following table summarizes selling, general and administrative expenses as a percentage of sales by operating segment:

Consolidated selling, general and administrative expenses as a percent of consolidated net sales in 2022 decreased compared to 2021. The decrease is primarily driven by a reduction in employee compensation related costs, reductions in marketing spend, a gain from a sale-leaseback transaction, divestiture of businesses and benefits of prior restructuring actions. Consolidated selling, general and administrative expenses as a percent of consolidated net sales in 2021 is comparable to 2020.

Restructuring

We incurred restructuring charges of \$21 million, \$38 million and \$288 million for the years ended December 31, 2022, 2021 and 2020, respectively. For the full year 2023, we expect to incur less than \$50 million of restructuring charges, similar to the past two years.

See Note 14 to the Consolidated Financial Statements for additional information.

Impairment of Goodwill and Other Intangibles

In the second quarter of 2022, we recorded an impairment loss of \$384 million related to goodwill (\$278 million) and other intangibles (\$106 million) related to the EMEA reporting unit, *Indesit* and *Hotpoint** trademarks, respectively. The primary indicators of impairment were the adverse impacts from the continuation of the Russia and Ukraine conflict resulting in economic uncertainty in the EMEA region, the divestiture of our Russia operations and other macroeconomic factors.

No material impairment charges of goodwill or other intangibles were recorded for the years ended December 31, 2021 or 2020, respectively.

See Note 6 and Note 11 to the Consolidated Financial Statements and the Critical Accounting Policies and Estimates section of this Management's Discussion and Analysis for additional information.

(Gain) Loss on Sale and Disposal of Businesses

In the fourth quarter of 2022, we incurred a loss of \$1,521 million related to the planned divestiture of our European major domestic appliance business. The loss includes a write-down of the net assets of \$1,151 million of the disposal group to a fair value of \$139 million and also includes \$393 million of cumulative currency translation adjustments, \$98 million release of other comprehensive loss on pension and \$18 million of other transaction related costs. The net assets of the disposal group also include the EMEA trademarks, *Hotpoint** and *Indesit*, which were impaired as part of the write-down.

* Whirlpool ownership of the Hotpoint brand in the EMEA and Asia Pacific regions is not affiliated with the Hotpoint brand sold in the Americas.



On June 27, 2022, our subsidiary Whirlpool EMEA SpA entered into a share purchase agreement with Arcelik to sell our Russian business to Arcelik for contingent consideration. On August 31, 2022, we completed the sale to Arcelik. We incurred a loss of \$348 million for the twelve months ended December 31, 2022 related to the sale of the Russia business.

On May 6, 2021, the partial tender offer for Whirlpool China was completed and, subsequent to the deconsolidation of the entity, we recorded a gain of \$284 million in the third guarter of 2021.

On June 30 2021, we completed the sale of our Turkish subsidiary and incurred a loss of \$164 million in the second quarter of 2021. During the third quarter of 2021, an additional loss of \$13 million related to the final purchase price adjustments was recorded, increasing the total loss to \$177 million.

See Note 17 to the Consolidated Financial Statements for additional information.

Interest and Sundry (Income) Expense

Interest and sundry (income) expenses were \$(19) million, \$(159) million and \$(21) million for the years ended December 31, 2022, 2021 and 2020, respectively.

Net interest and sundry income decreased \$140 million in 2022 compared to 2021, primarily due to a substantial liquidation of an offshore subsidiary, resulting in a total charge of \$84 million for a release of other comprehensive income on hedging and cumulative translation adjustments. The remaining decrease is primarily due to a gain of \$42 million on previously held equity interest of 49% in Elica PB India recorded in the prior year.

Net interest and sundry income increased \$138 million in 2021 compared to 2020, primarily due a gain of \$42 million on previously held equity interest of 49% in Elica PB India in 2021 and the higher expense of pension settlements and other postretirement benefit plans in 2020.

Interest Expense

Interest expense was \$190 million, \$175 million and \$189 million for the years ended December 31, 2022, 2021 and 2020, respectively. Interest expense increased in 2022 compared to 2021 primarily due to increase in long-term debt driven by the InSinkErator acquisition. Interest expense decreased in 2021 compared to 2020 primarily due to short-term debt reduction.

For additional information, see Note 7 to the Consolidated Financial Statements.

Income Taxes

Income tax expense was \$265 million, \$518 million and \$382 million for the years ended December 31, 2022, 2021 and 2020, respectively. The change in tax expense in 2022 compared to 2021 is primarily due to overall lower level of earnings, partially offset by the impact of recorded impairments on the sale and disposal of businesses and goodwill which are not deductible, and increases in valuation allowances.

The increase in tax expense in 2021 compared to 2020 is primarily due to higher earnings and related tax expense, audits and settlements, partially offset by legal entity restructuring tax benefits.

See Note 15 to the Consolidated Financial Statements for additional information.

FORWARD-LOOKING PERSPECTIVE

Based on internal projections for the industry and broader economy, we currently estimate earnings per diluted share and industry demand for 2023 to be within the following ranges:

	Curre	2023 Current Out \$16.00 (6)% (3)% (3)% 2%		
Estimated GAAP earnings per diluted share, for the year ending December 31	\$16.00	—	\$18.00	
Industry demand				
North America	(6)%	—	(4)%	
EMEA	(6)%	—	(4)%	
Latin America	(3)%		(1)%	
Asia	2%	—	4%	

For the full-year 2023, we have incorporated our latest expectations of the following key trends in our guidance: subdued demand with gradual improvement throughout the year, strong net cost takeout actions delivering \$500 million benefit, as well as raw material inflation tailwinds combined for \$800-\$900 million cost benefits. Our anticipated tax rate is between 14% and 16%. Additionally, we expect to generate cash from operating activities of approximately \$1.4 billion and free cash flow of approximately \$800 million, including restructuring cash outlays of approximately \$25 million and, with respect to free cash flow, capital expenditures of approximately \$600 million.

The table below reconciles projected 2023 cash provided by operating activities determined in accordance with GAAP to free cash flow, a non-GAAP measure. Management believes that free cash flow provides stockholders with a relevant measure of liquidity and a useful basis for assessing Whirlpool's ability to fund its activities and obligations. There are limitations to using non-GAAP financial measures, including the difficulty associated with comparing companies that use similarly named non-GAAP measures whose calculations may differ from our calculations. For 2023 we define free cash flow as cash provided by operating activities less capital expenditures. For additional information regarding non-GAAP financial measures, see the Non-GAAP Financial Measures section of Management's Discussion and Analysis.

2023
Current Outlook
~\$1,400
~(600)
~\$800

(1) Financial guidance on a GAAP basis for cash provided by (used in) financing activities and cash provided by (used in) investing activities has not been provided because in order to prepare any such estimate or projection, the Company would need to rely on market factors and certain other conditions and assumptions that are outside of its control.

The projections above are based on many estimates and are inherently subject to change based on future decisions made by management and the Board of Directors of Whirlpool, and significant economic, competitive and other uncertainties and contingencies.

NON-GAAP FINANCIAL MEASURES

We supplement the reporting of our financial information determined under U.S. generally accepted accounting principles (GAAP) with certain non-GAAP financial measures, some of which we refer to as "ongoing" measures, including:

- Earnings before interest and taxes (EBIT)
- EBIT margin
- Ongoing EBIT
- · Ongoing earnings per diluted share



- Ongoing EBIT margin
- · Sales excluding foreign currency
- Free cash flow
- · Gross debt leverage

Ongoing measures, including ongoing earnings per diluted share and ongoing EBIT, exclude items that may not be indicative of, or are unrelated to, results from our ongoing operations and provide a better baseline for analyzing trends in our underlying businesses. EBIT margin is calculated by dividing EBIT by net sales. Sales excluding foreign currency is calculated by translating the current period net sales, in functional currency, to U.S. dollars using the prior-year period's exchange rate compared to the prior-year period net sales. Management believes that sales excluding foreign currency provides stockholders with a clearer basis to assess our results over time, excluding the impact of exchange rate fluctuations. Management believes that Gross Debt Leverage (Gross Debt/Ongoing EBITDA) provides stockholders with a clearer basis to assess the Company's ability to pay off its incurred debt. We also disclose segment EBIT, which we define as operating profit less interest and sundry (income) expense and excluding restructuring costs, asset impairment charges and certain other items, if any, that management believes are not indicative of the region's ongoing performance, as the financial metric used by the Company's Chief Operating Decision Maker to evaluate performance and allocate resources in accordance with ASC 280, Segment Reporting.

Management believes that free cash flow and adjusted free cash flow provides stockholders with a relevant measure of liquidity and a useful basis for assessing Whirlpool's ability to fund its activities and obligations. The Company provides free cash flow and adjusted free cash flow related metrics, such as free cash flow and adjusted free cash flow as a percentage of net sales, as long-term management goals, not an element of its annual financial guidance, and as such does not provide a reconciliation of free cash flow and adjusted free cash flow to cash provided by (used in) operating activities, the most directly comparable GAAP measure, for these long-term goal metrics. Any such reconciliation would rely on market factors and certain other conditions and assumptions that are outside of the Company's control. Whirlpool does not provide a non-GAAP reconciliation for its other forward looking long-term value creation and other goals, such as organic net sales, EBIT, and gross debt/Ongoing EBITDA, as such reconciliation would rely on market factors and assumptions that are outside of the company is that are outside of the company's control.

We believe that these non-GAAP measures provide meaningful information to assist investors and stockholders in understanding our financial results and assessing our prospects for future performance, and reflect an additional way of viewing aspects of our operations that, when viewed with our GAAP financial measures, provide a more complete understanding of our business. Because non-GAAP financial measures are not standardized, it may not be possible to compare these financial measures with other companies' non-GAAP financial measures having the same or similar names. These non-GAAP financial measures should not be considered in isolation or as a substitute for reported net earnings (loss) available to Whirlpool, net sales, net earnings (loss) as a percentage of net sales (net earnings margin), net earnings (loss) per diluted share and cash provided by (used in) operating activities, the most directly comparable GAAP financial measures. We strongly encourage investors and stockholders to review our financial statements and publicly filed reports in their entirety and not to rely on any single financial measure.

Please refer to a reconciliation of these non-GAAP financial measures to the most directly comparable GAAP financial measures below.

Ongoing Earnings Before Interest & Taxes (EBIT) Reconciliation: in millions	Twelve Months Ended December 31,							
		2022	2021	2020				
Net earnings (loss) available to Whirlpool ⁽¹⁾	\$	(1,519) \$	1,783 \$	1,075				
Net earnings (loss) available to noncontrolling interests		8	23	(10)				
Income tax expense		265	518	382				
Interest expense		190	175	189				
Earnings before interest & taxes	\$	(1,056) \$	2,499 \$	1,636				
Restructuring expense ^(a)		_	38	288				
Impairment of goodwill, intangibles and other assets ^(b)		396	_	_				
Impact of M&A transactions (c)		1,936	(107)	(7)				
Substantial liquidation of subsidiary ^(d)		84	_	_				
(Gain) loss on previously held equity interest ^(e)		_	(42)	_				
Product warranty and liability (income) expense (f)		_	(9)	(30)				
Corrective action recovery ^(g)		_	_	(14)				
Sale-leaseback, real estate and receivable adjustments ^(h)		_	_	(113)				
Ongoing EBIT ⁽²⁾	\$	1,360 \$	2,379 \$	1,760				

(1) Net earnings margin is approximately (7.7)%, 8.1% and 5.5% for the twelve months ended December 31, 2022, 2021 and 2020, respectively, and is calculated by dividing net earnings (loss) available to Whirlpool by consolidated net sales for the twelve months ended December 31, 2022, 2021 and 2020, respectively.

(2) Ongoing EBIT margin is approximately 6.9%, 10.8% and 9.0% for the twelve months ended December 31, 2022, 2021 and 2020, respectively. Ongoing EBIT margin is calculated by dividing Ongoing EBIT by consolidated net sales for the twelve months ended December 31, 2022, 2021 and 2020, respectively.

Ongoing Earnings Per Diluted Share Reconciliation:	Twe	Twelve Months Ended December 31,			
		2022	2021		
Earnings per diluted share	\$	(27.18) \$	28.36		
Restructuring expense ^(a)		—	0.61		
Impairment of goodwill and other intangibles ^(b)		7.08	_		
Impact of M&A transactions ^(c)		34.63	(1.69)		
Substantial liquidation of subsidiary ^(d)		1.51	_		
(Gain) loss on previously held equity interest ^(e)		_	(0.50)		
Product warranty and liability (income) expense ^(f)		_	(0.14)		
Income tax impact		(1.89)	0.41		
Normalized tax rate adjustment ⁽ⁱ⁾		5.69	(0.46)		
Share count adjustment ^(j)		(0.20)			
Ongoing earnings per diluted share	\$	19.64 \$	26.59		



Throughout 2021 and comparable periods, the Company defined adjusted free cash flow as cash provided by (used in) operating activities less capital expenditures and including proceeds from the sale of assets/businesses, and changes in restricted cash. Starting in 2022, the Company presents free cash flow which is cash provided by (used in) operating activities less capital expenditures. Adjusted free cash flow of \$1,963 million and \$1,246 million in 2021 and 2020 has been restated to \$1,651 million and \$1,091 million free cash flow measure, respectively, to conform with current year presentation.

Free Cash Flow (FCF) Reconciliation:	 Twelve Months Ended December 31,								
in millions	2022	2021	2020						
		as adjusted	as adjusted						
Cash provided by (used in) operating activities	\$ 1,390 \$	2,176 \$	1,500						
Capital expenditures	(570)	(525)	(410)						
Free cash flow	\$ 820 \$	1,651 \$	1,090						
Cash provided by (used in) investing activities	\$ (3,568) \$	(660) \$	(237)						
Cash provided by (used in) financing activities	\$ 1,206 \$	(1,339) \$	(253)						

Adjusted Free Cash Flow (FCF) Reconciliation: in millions	 Twelve Months Ended December 31,				
	 2021	2020			
Cash provided by (used in) operating activities	\$ 2,176 \$	1,500			
Capital Expenditures	(525)	(410)			
Proceeds from sale of assets and business	302	166			
Change in restricted cash	10	(10)			
Adjusted free cash flow	\$ 1,963 \$	1,246			
Cash provided by (used in) investing activities	\$ (660) \$	(237)			
Cash provided by (used in) financings activities	\$ (1,339) \$	(253)			

Footnotes

- (a) RESTRUCTURING COSTS In 2022, and moving forward, we will only exclude restructuring actions greater than \$50 million from our ongoing results. In 2021, these costs were primarily related to actions that right-size and reduce the fixed cost structure of our EMEA business and other centralized functions. In 2020, these costs were primarily related to actions that right-size and reduce the fixed cost structure of our global business, attributable primarily to the macroeconomic uncertainties caused by COVID-19. This includes costs of approximately \$100 million related to restructuring in the United States and approximately \$188 million related to restructuring outside of the United States, including the exit of our Naples, Italy facility.
- (b) **IMPAIRMENT OF GOODWILL, INTANGIBLES AND OTHER ASSETS** During the second quarter of 2022, the carrying value of the EMEA reporting unit and *Indesit* and *Hotpoint** trademarks exceeded their fair values resulting in an impairment charge of \$384 million which is recorded within Impairment of goodwill and other intangibles. Additionally, during the fourth quarter of 2022 we recognized an impairment charge of \$12M related to equity method investment in Brazil which is recorded within Equity method investment income (loss), net of tax.

*Whirlpool ownership of the Hotpoint brand in the EMEA and Asia Pacific regions is not affiliated with the Hotpoint brand sold in the Americas.



(c) IMPACT OF M&A TRANSACTIONS - On January 16, 2023, we signed a contribution agreement to contribute our European major domestic appliance business into a newly formed entity with Arçelik. In connection with the transaction, the Company recorded a non-cash loss on disposal of \$1,521 million in the fourth-quarter of 2022. The loss includes a write-down of the net assets of \$1,151 million of the disposal group to a fair value of \$139 million and also includes \$393 million of cumulative currency translation adjustments, \$98 million release of other comprehensive loss on pension and \$18 million of other transaction related costs. Whirlpool's European major domestic appliance business met the criteria for held-for-sale accounting during the fourth-quarter of 2022 and will be included in the Company's results until closing of the transaction.

During the second quarter of 2022, we entered into an agreement to sell our Russia business. We classified this disposal group as held for sale and recorded an impairment loss of \$346 million for the write-down of the assets to their fair value. During the third quarter of 2022, the loss from disposal was adjusted by an immaterial amount resulting in a final loss amount of \$348 million for the twelve months ended December 31, 2022.

Additionally, during the fourth-quarter 2022, we incurred unique transaction related costs of \$25 million related to portfolio transformation for a total of \$67 million for the twelve months ended December 31, 2022. These transaction costs are recorded in Selling, General and Administrative expenses on our Consolidated Statements of Income (Loss).

On May 17, 2021, our subsidiary entered into a share purchase agreement to sell its Turkish subsidiary to Arçelik. As part of the agreement, Arçelik assumed responsibility for operating the manufacturing site in Manisa, Turkey, following closing. The transaction closed on June 30, 2021. In connection with the closing of the transaction, we received cash proceeds of \$93 million and recognized a loss on sale of \$164 million. During the third quarter of 2021, amounts for working capital and other customary post-closing adjustments were finalized and an additional \$13 million loss related to the sale of business was recorded.

On March 31, 2021, Galanz launched its partial tender offer for majority ownership of Whirlpool China. Our subsidiary tendered approximately 31% of Whirlpool China's outstanding shares in the tender offer, with the remainder representing a noncontrolling interest of approximately 20% in Whirlpool China. The transaction closed on May 6, 2021. In connection with the closing of the transaction, we received cash proceeds of \$193 million and recognized a gain on sale of \$284 million.

The net impact realized for gain on sale and disposal of Turkey and China businesses included in the income statement for the twelve months ended December 31, 2021 is \$105 million.

- ¹⁾ SUBSTANTIAL LIQUIDATION OF SUBSIDIARY During the fourth quarter of 2022, the Company liquidated an offshore subsidiary and recorded a one-time charge of \$84 million for a release of the other comprehensive income on hedging and cumulative translation adjustments.
- ¹⁾ (GAIN) LOSS ON PREVIOUSLY HELD EQUITY INTEREST During the third quarter of 2021, Whirlpool Corporation acquired an additional 38% equity interest in Elica PB India Private Limited (Elica PB India) for \$57 million, which resulted in a controlling equity ownership of approximately 87%. The previously held equity interest of 49% in Elica PB India was remeasured at fair value of \$74 million on the acquisition date, which resulted in a gain of \$42 million. This gain was recorded within Interest & sundry (income) expense during the third quarter. The earnings per diluted share impact is calculated net of minority interest.
- (f) PRODUCT WARRANTY AND LIABILITY (INCOME) EXPENSE During the fourth quarter of 2020, the Company released an accrual of approximately \$30 million related to an EMEA-produced washer recall campaign. During the fourth quarter of 2021, the Company further released an accrual of approximately \$9 million. These adjustments were made based on our revised expectations regarding future period cash expenditures for the campaign.
- ^(g) CORRECTIVE ACTION RECOVERY The Company recorded a benefit of \$13 million in the third quarter of 2020 and \$1 million in the fourth quarter of 2020 related to a vendor recovery in our EMEA-produced washer corrective action.



- (h) SALE-LEASEBACK, REAL ESTATE AND RECEIVABLE ADJUSTMENTS In the fourth quarter of 2020, the Company sold and leased back a group of properties for net proceeds of approximately \$139 million. The transaction met the requirements for sale leaseback accounting. In the fourth quarter of 2020, the Company recorded the sale of the properties, which resulted in a pre-tax gain of approximately \$113 million.
- ^(I) NORMALIZED TAX RATE ADJUSTMENT During the full-year of 2021, the Company calculated ongoing earnings per share using an adjusted tax rate of 23.5%. During the full-year of 2022, the Company calculated ongoing earnings per share using an adjusted tax rate of 4.4%, which excludes the impacts of the non-tax deductible loss on sale of the Russia business of \$348 million and impairment of goodwill of \$278 million recorded in the second quarter of 2022, along with the impact of M&A transactions of approximately \$1.5 billion recorded in the fourth quarter of 2022.
- ^(I) NORMALIZED SHARE COUNT ADJUSTMENT As a result of our current period GAAP earnings loss, the impact of antidilutive shares was excluded from the loss per share calculation on a GAAP basis. The share count adjustment used in the calculation of the full-year ongoing earnings per diluted share includes basic shares outstanding of 55.9 million plus the impact of antidilutive shares of 0.6 million which were excluded on a GAAP basis.

FINANCIAL CONDITION AND LIQUIDITY

Our objective is to finance our business through operating cash flow and the appropriate mix of long-term and short-term debt. By diversifying the maturity structure, we avoid concentrations of debt, reducing liquidity risk. We have varying needs for short-term working capital financing as a result of the nature of our business. We regularly review our capital structure and liquidity priorities, which include funding innovation and growth through capital, research and development expenditures as well as opportunistic mergers and acquisitions; and providing returns to shareholders through dividends, share repurchases and maintaining our strong investment grade rating.

The Company believes that free cash flow provides stockholders with a relevant measure of liquidity and a useful basis for assessing Whirlpool's ability to fund its activities and obligations. Whirlpool has historically been able to leverage its strong free cash flow generation to fund our operations, pay for any debt servicing costs and allocate capital for reinvestment in our business, funding share repurchases and dividend payments.

Our short term potential uses of liquidity include funding our ongoing capital spending, restructuring activities, and returns to shareholders. We also have \$248 million of term debt maturing in the next twelve months, and are currently evaluating our options in connection with this maturing debt, which may include repayment through refinancing, free cash flow generation or cash on hand.

The Company had cash and cash equivalents of approximately \$2.0 billion at December 31, 2022, of which 64% was held by subsidiaries in foreign countries. For each of its foreign subsidiaries, the Company makes an assertion regarding the amount of earnings intended for permanent reinvestment, with the balance available to be repatriated to the United States. The cash held by foreign subsidiaries for permanent reinvestment is generally used to finance the subsidiaries' operational activities and expected future foreign investments. Our intent is to permanently reinvest these funds outside of the United States and our current plans do not demonstrate a need to repatriate the cash to fund our U.S. operations. However, if these funds were repatriated, we would be required to accrue and pay applicable United States taxes (if any) and withholding taxes payable to various countries. It is not practical to estimate the amount of the deferred tax liability associated with the repatriation of cash due to the complexity of its hypothetical calculation.

At December 31, 2022, we had cash or cash equivalents greater than 1% of our consolidated assets in the United States, Brazil, Mexico, Switzerland and India which represented 4.1%, 1.7%, 1.3%, 1.3% and 1.2%, respectively. In addition, we had third-party accounts receivable outside of the United States greater than 1% of our consolidated assets in Brazil, which represented 1.3%. We continue to monitor general financial instability and uncertainty globally.

Notes payable consists of short-term borrowings payable to banks and commercial paper, which are generally used to fund working capital requirements. At December 31, 2022, we had \$4 million of notes payable outstanding. See Note 7 to the Consolidated Financial Statements for additional information.

We monitor the credit ratings and market indicators of credit risk of our lending, depository, derivative counterparty banks and customers regularly, and take certain action to manage credit risk. We diversify our deposits and investments in short-term cash equivalents to limit the concentration of exposure by counterparty. We also continue to review customer conditions globally.

In the past, when faced with a potential volume reduction from any one particular segment of our trade distribution network, we generally have been able to offset such declines through increased sales throughout our broad distribution network.

For additional information on transfers and servicing of financial assets, accounts payable outsourcing and guarantees, see Note 1 and Note 8 to the Consolidated Financial Statements.

Share Repurchase Program

For additional information about our share repurchase program, see Note 12 to the Consolidated Financial Statements.

Sources and Uses of Cash

We met our cash needs during 2022 through cash flows from operations, cash and cash equivalents, and financing arrangements. Our cash, cash equivalents and restricted cash at December 31, 2022 decreased \$1,086 million compared to the same period in 2021.

The following table summarizes the net increase (decrease) in cash, cash equivalents and restricted cash for the periods presented. Significant drivers of changes in our cash and cash equivalents balance during 2022 are discussed below:

Cash Flow Summary

Millions of dollars	2022	2021	2020
Cash provided by (used in):			
Operating activities	\$ 1,390	\$ 2,176	\$ 1,500
Investing activities	(3,568)	(660)	(237)
Financing activities	1,206	(1,339)	(253)
Effect of exchange rate changes	(20)	(67)	(28)
Less: decrease in cash classified as held for sale	(94)	_	
Net increase in cash, cash equivalents and restricted cash	\$ (1,086)	\$ 110	\$ 982

Cash Flows from Operating Activities

Cash provided by operating activities in 2022 decreased compared to 2021. The decrease was primarily driven by reduced cash earnings partially offset by the favorable cash impact of improved working capital and hedge settlements in the current period.

Cash provided by operating activities in 2021 increased compared to 2020. The increase was primarily driven by strong cash earnings partially offset by working capital initiatives. The improvement in working capital was driven by increased accounts payable due to raw material inflation, partially offset by increased inventory due to higher input costs and a modest inventory build.

The timing of cash flows from operations varies significantly throughout the year primarily due to changes in production levels, sales patterns, promotional programs, funding requirements, credit management, as well as receivable and payment terms. Depending on the timing of cash flows, the



location of cash balances, as well as the liquidity requirements of each country, external sources of funding are used to support working capital requirements.

Cash Flows from Investing Activities

The increase in cash used in investing activities during 2022 primarily reflects the \$3 billion cash outflow for the purchase of InSinkErator business.

The increase in cash provided by investing activities during 2021 primarily reflects the cash impacts from the divestiture of Whirlpool China (approximately \$341 million) and our Turkey manufacturing subsidiary (approximately \$52 million) as well as an increase in capital expenditures (approximately \$115 million).

Cash Flows from Financing Activities

The increase in cash provided by financing activities during 2022 primarily reflects the proceeds (\$2.5 billion) from borrowings of long-term debt related to InSinkErator acquisition.

The increase in cash used in financing activities during 2021 primarily reflects lower debt issuance proceeds (approximately \$733 million) along with higher share repurchases (approximately \$920 million) partially offset by lower repayments of long-term debt (increase of approximately \$273 million) net effect of reduced short-term debt (increase of approximately \$330 million).

Dividends paid in financing activities were \$390 million, \$338 million, and \$311 million during 2022, 2021 and 2020, respectively.

Financing Arrangements

The Company had total committed credit facilities of approximately \$6.2 billion and \$3.7 billion at December 31, 2022 and 2021, respectively. The facilities are geographically diverse and reflect the Company's global operations. The Company believes these facilities are sufficient to support its global operations. We had \$2.5 billion drawn on the committed credit facilities at December 31, 2022 which were used to fund the InSinkErator acquisition in the fourth quarter of 2022. We had no borrowings outstanding under the committed credit facilities at December 31, 2021.

See Note 7 to the Consolidated Financial Statements for additional information.

Other material obligations include off-balance sheet arrangements arising in the normal course of business. They primarily consist of agreements we enter into with financial institutions to issue bank guarantees, letters of credit and surety bonds. These agreements are primarily associated with unresolved tax matters in Brazil, as is customary under local regulations, and other governmental obligations and debt agreements. At December 31, 2022 and 2021, we had approximately \$401 million and \$294 million outstanding under these agreements, respectively.

Additionally, we have material contractual obligations. They primarily consist of long-term debt obligations, operating lease obligations, purchase obligations, taxes, United States and foreign pension plans and other postretirement benefits. See Notes 1, 3, 7-10 and 15 to the Consolidated Financial Statements for additional information.

Dividends

In February 2022, our Board of Directors approved a 25.0% increase in our quarterly dividend on our common stock to \$1.75 per share from \$1.40 per share representing the 10th consecutive year of increased dividends.



CRITICAL ACCOUNTING POLICIES AND ESTIMATES

The preparation of financial statements, in conformity with GAAP, requires management to make certain estimates and assumptions that affect the reported amounts of assets, liabilities, revenues, expenses, and related disclosures. We periodically evaluate these estimates and assumptions, which are based on historical experience, forecasted events, changes in the business environment and other factors that management believes to be reasonable under the circumstances. Actual results may differ materially from these estimates under different assumptions or conditions. Management believes the accounting policies below are critical in the portrayal of our financial condition and results of operations and require management's most difficult, subjective, or complex judgments.

Pension and Other Postretirement Benefits

Accounting for pensions and other postretirement benefits involves estimating the costs of future benefits and attributing the cost over the employee's expected period of employment. The determination of our obligation and expense for these costs requires the use of certain assumptions. Those key assumptions include the discount rate, expected long-term rate of return on plan assets, life expectancy, and health care cost trend rates. These assumptions are subject to change based on interest rates on high quality bonds and stock, and medical cost inflation. Actual results that differ from our assumptions are accumulated and amortized over future periods and therefore, generally affect our recognized expense and accrued liability in such future periods. While we believe that our assumptions are appropriate given current economic conditions and actual experience, significant differences in results or significant changes in our assumptions may materially affect our pension and other postretirement benefit obligations and related future expense.

Our pension and other postretirement benefit obligations at December 31, 2022 and preliminary retirement benefit costs for 2023 were prepared using the assumptions that were determined as of December 31, 2022. The following table summarizes the sensitivity of our December 31, 2022 retirement obligations and 2023 retirement benefit costs of our United States plans to changes in the key assumptions used to determine those results:

		Estimated increase (decrease) in
Millions of dollars	Percentage Change	2023 Expense	PBO/APBO ⁽¹⁾ for 2022
United States Pension Plans			
Discount rate	+/-50bps	1/(1)	(89)/97
Expected long-term rate of return on plan assets	+/-50bps	(12)/12	-
United States Other Postretirement Benefit Plan			
Discount rate	+/-50bps	0/0	(3)/4

(1) Projected benefit obligation (PBO) for pension plans and accumulated postretirement benefit obligation (APBO) for other postretirement benefit plans.

These sensitivities may not be appropriate to use for other years' financial results. Furthermore, the impact of assumption changes outside of the ranges shown above may not be approximated by using the above results. For additional information about our pension and other postretirement benefit obligations, see Note 9 to the Consolidated Financial Statements.



Income Taxes

We estimate our income taxes in each of the taxing jurisdictions in which we operate. This involves estimating actual current tax expense together with assessing any temporary differences resulting from the different treatment of certain items, such as the timing for recognizing expenses, for tax and accounting purposes. These differences may result in deferred tax assets or liabilities, which are included in our Consolidated Balance Sheets. We are required to assess the likelihood that deferred tax assets, which include net operating loss carryforwards, general business credits and deductible temporary differences, will be realizable in future years. Realization of our net operating loss and general business credit deferred tax assets is supported by specific tax planning strategies and, where possible, considers projections of future profitability. If recovery is not more likely than not, we provide a valuation allowance based on estimates of future taxable income in the various taxing jurisdictions, for the amount of deferred taxes that are ultimately realizable. If future taxable income is lower than expected or if tax planning strategies are not available as anticipated, we may record additional valuation allowances through income tax expense in the period such determination is made. Likewise, if we determine that we are able to realize our deferred tax assets in the future in excess of net recorded amounts, an adjustment to the deferred tax asset will benefit income tax expense in the period such determination is made.

At December 31, 2022 and 2021, we had total deferred tax assets of \$2.6 billion and \$3.0 billion, respectively, net of valuation allowances of \$412 million and \$195 million, respectively. The Company has established tax planning strategies and transfer pricing policies to provide sufficient future taxable income to realize these deferred tax assets. Our income tax expense has fluctuated considerably over the last five years. The tax expense has been influenced primarily by foreign tax credits, audit settlements and adjustments, tax planning strategies, enacted legislation, and dispersion of global income. Future changes in the effective tax rate will be subject to several factors, including business profitability, tax planning strategies, and enacted tax laws.

We have various tax filings with applicable jurisdictions to defend our positions with regards to the timing and amount of deductions and credits as well as the allocation of income across various jurisdictions. We regularly inventory, evaluate and measure all uncertain tax positions taken or expected to be taken to ensure the timely recording of liabilities for tax positions that may not be sustained or may only be partially sustained upon examination by the relevant taxing authorities. We believe that our estimates and judgements with respect to uncertain tax positions are reasonable and accurate at the time they are developed. However, actual results may differ due to unforeseen future events and circumstances. If one or more of the applicable taxing authorities were to successfully challenge our right to realize some or all of the tax benefits we have recorded, it could have a material adverse effect on our financial statements.

In addition, we operate within multiple taxing jurisdictions and are subject to audit in these jurisdictions. These audits can involve complex issues, which may require an extended period of time to resolve and could result in outcomes that are unfavorable to the Company. For additional information about income taxes, see Note 1, Note 8 and Note 15 to the Consolidated Financial Statements.

Warranty Obligations

The estimation of warranty obligations is determined in the same period that revenue from the sale of the related products is recognized. The warranty obligation is based on historical experience and represents our best estimate of expected costs at the time products are sold. Warranty accruals are adjusted for known or anticipated warranty claims as new information becomes available. New product launches require a greater use of judgment in developing estimates until historical experience becomes available. Future events and circumstances could materially change our estimates and require adjustments to the warranty obligations. For the year ended December 31, 2022 and 2021, warranty expense as a percentage of consolidated net sales approximated 1.4% and 1.5%, respectively. For additional information about warranty obligations, see Note 8 to the Consolidated Financial Statements.



Goodwill and Indefinite-Lived Intangibles

Certain business acquisitions have resulted in the recording of goodwill and trademark assets which are not amortized. At December 31, 2022 and 2021, we had goodwill of approximately \$3.3 billion and \$2.5 billion, respectively. The increase in goodwill in 2022 was driven by the InSinkErator acquisition in the fourth quarter of 2022, partially offset by full impairment of EMEA goodwill in the second quarter of 2022. We have trademark assets with a carrying value of approximately \$3.0 billion and \$1.9 billion at December 31, 2022 and 2021, respectively. The trademark assets increase in 2022 was driven by the InSinkErator acquisition, partially offset by EMEA trademarks that were partially impaired in the second quarter of 2022 and subsequently classified as held for sale in the fourth quarter of 2022.

The InSinkErator acquisition has been accounted for as a business combination under the acquisition method of accounting. On the acquisition date, we recognized the separately identifiable intangible assets based on the preliminary purchase price allocation. The excess of the consideration transferred over the fair values assigned to the net identifiable assets and liabilities of the acquired business was recognized as goodwill. For additional information, see Notes 11 and 17 to the Consolidated Financial Statements.

We perform our annual impairment assessment for goodwill and other indefinite-lived intangible assets as of October 1 or more frequently if events or changes in circumstances indicate that the asset might be impaired. We consider qualitative factors to assess if it is more likely than not that the fair value for goodwill or indefinite-lived intangible assets is below the carrying amount. We may also elect to bypass the qualitative assessment and perform a quantitative assessment.

In conducting a qualitative assessment, the Company analyzes a variety of events or factors that may influence the fair value of the reporting unit or indefinite-lived intangible, including, but not limited to: the results of prior quantitative assessments performed; changes in the carrying amount of the reporting unit or indefinite-lived intangible; actual and projected revenue and EBIT margin; relevant market data for both the Company and its peer companies; industry outlooks; macroeconomic conditions; liquidity; changes in key personnel; and the Company's competitive position. Significant judgment is used to evaluate the totality of these events and factors to make the determination of whether it is more likely than not that the fair value of the reporting unit or indefinite-lived intangible is less than its carrying value.

For our annual impairment assessment as of October 1, 2022, the Company performed a qualitative impairment assessment for goodwill and elected to bypass the qualitative assessment and perform a quantitative assessment to evaluate certain brand trademarks. The Company elected to perform a qualitative assessment on the other indefinite-lived intangible assets noting no events that indicated that the fair value was less than the carrying value that would require a quantitative impairment assessment.

Goodwill Valuations

In 2022, we evaluated goodwill using a qualitative assessment to determine whether it is more likely than not that the fair value of any reporting unit is less than its carrying amount. If we determine that the fair value of the reporting unit may be less than its carrying amount, a goodwill impairment test is performed to identify potential impairment. The goodwill impairment test compares a reporting unit's fair value to its carrying amount. If the carrying amount of a reporting unit exceeds the reporting unit's fair value, then a goodwill impairment loss is measured at the amount by which a reporting unit's carrying amount exceeds its fair value, not to exceed the carrying amount of goodwill. Otherwise, we conclude that no impairment is indicated and and no further testing is required. If the fair value of the reporting unit exceeds its carrying amount, no impairment loss is measured.

In conducting a qualitative assessment, the Company analyzes a variety of events or factors that may influence the fair value of the reporting unit, including, but not limited to: the results of prior quantitative tests performed; changes in the carrying amount of the reporting unit; actual and projected operating results; relevant market data for both the company and its peer companies;

industry outlooks; macroeconomic conditions; liquidity; changes in key personnel; and the Company's competitive position. Significant judgment is used to evaluate the totality of these events and factors to make the determination of whether it is more likely than not that the fair value of the reporting unit is less than its carrying value.

Indefinite-Lived Intangible Valuations

In performing a quantitative assessment of indefinite-lived intangible assets other than goodwill, primarily trademarks, we estimate the fair value of these intangible assets using the relief-from-royalty method which requires assumptions related to projected revenues from our annual long-range plan; assumed royalty rates that could be payable if we did not own the trademark; and a market participant discount rate based on a weighted-average cost of capital. If the estimated fair value of the indefinite-lived intangible asset is less than its carrying value, we would recognize an impairment loss.

The estimates of future cash flows used in determining the fair value of intangible assets involve significant management judgment and are based upon assumptions about expected future operating performance, economic conditions, market conditions and cost of capital. Inherent in estimating the future cash flows are uncertainties beyond our control, such as changes in capital markets. The actual cash flows could differ materially from management's estimates due to changes in business conditions, operating performance and economic conditions. In performing the quantitative assessment on these assets, significant assumptions used in our relief-from-royalty model included revenue growth rates, assumed royalty rates and the discount rate, which are discussed further below.

Revenue growth rates relate to projected revenues from our financial planning and analysis process and vary from brand to brand. Adverse changes in the operating environment or our inability to grow revenues at the forecasted rates may result in a material impairment charge.

In determining royalty rates for the valuation of our trademarks, we considered factors that affect the assumed royalty rates that would hypothetically be paid by a market participant for the use of trademarks. The most significant factors in determining the assumed royalty rates include the overall role and importance of the trademarks in the particular industry, the profitability of the products utilizing the trademarks, and the position of the trademarked products in the given product category.

In developing discount rates for the valuation of our trademarks, we used a market participant discount rate based on a weighted-average cost of capital, adjusted for higher relative level of risks associated with doing business in other countries, as applicable, as well as the higher relative levels of risks associated with intangible assets.

If actual results are not consistent with management's estimate and assumptions, a material impairment charge of our trademarks could occur, which could have a material adverse effect on our consolidated financial statements.

Maytag trademark

Our *Maytag* trademark is at risk at December 31, 2022. The fair value of the *Maytag* trademark exceeded its carrying value of \$1,021 million by approximately 6%. We expect future fiscal year revenues for this brand to improve as we recover from temporary volume loss and continue to execute our brand leadership strategy and benefit from our new product investments.

A 10% reduction of forecasted Maytag revenues would result in an impairment charge of approximately \$49 million.

We determined a royalty rate of 4% for the *Maytag* trademark, noting that a 50 basis point reduction of the royalty rate would result in an impairment charge of approximately \$75 million.

We determined a discount rate of 10.25% for *Maytag*, noting that a 50 basis point increase in the discount rate would result in an impairment charge of approximately \$9 million.



JennAir trademark

Our JennAir trademark is at risk at December 31, 2022. The fair value of the JennAir trademark exceeded its carrying value of \$304 million by approximately 8%.

A 10% reduction of forecasted JennAir revenues would result in an impairment charge of approximately \$9 million.

We determined a royalty rate of 6% for JennAir, noting that a 50 basis point reduction of the royalty rate would result in an impairment charge of approximately \$3 million.

We determined a discount rate of 11.25% for *JennAir*, noting that a 50 basis point increase in the discount rate would reduce the fair value of the trademark to breakeven with its carrying value.

Other indefinite-lived intangible assets

Based on our quantitative impairment assessment as of May 31, 2022, the carrying values of the *Hotpoint** and *Indesit* trademarks exceeded their fair values by \$36 million and \$70 million, respectively, and we recorded intangible impairment charges for these amounts during the second quarter of 2022. The remaining carrying values of the *Hotpoint** and *Indesit* trademarks were included in the European major domestic appliance disposal group which was classified as held for sale in the fourth quarter of 2022.

The fair values of all other trademarks exceeded their carrying values by an amount sufficient to not be deemed "at risk". There were no other impairments of indefinite-lived intangible assets in 2022 or 2021.

For additional information about goodwill and indefinite-life intangible valuations, see Note 6 and Note 11 to the Consolidated Financial Statements.

ISSUED BUT NOT YET EFFECTIVE ACCOUNTING PRONOUNCEMENTS

For additional information regarding recently issued accounting pronouncements, see Note 1 to the Consolidated Financial Statements.

OTHER MATTERS

For additional information regarding certain of our loss contingencies/litigation, see Note 8 to the Consolidated Financial Statements. Unfavorable outcomes in these proceedings could have a material adverse effect on our financial statements in any particular reporting period.

Antidumping and Safeguard Petition

As previously reported, Whirlpool filed petitions in 2011 and 2015 alleging that Samsung, LG and Electrolux violated U.S. and international trade laws by dumping large residential washers into the U.S. Those petitions resulted in orders imposing antidumping duties on certain large residential washers imported from South Korea, Mexico, and China, and countervailing duties on certain large residential washers from South Korea. In March 2019, the order covering certain large residential washers from Mexico was extended for an additional five years, while the order covering certain large residential washers from South Korea was revoked. In August 2022, the order covering certain large residential washers from China was extended for an additional five years. The order is subject to administrative reviews, possible appeals, and other potential modifications.

* Whirlpool ownership of the Hotpoint brand in the EMEA and Asia Pacific regions is not affiliated with the Hotpoint brand sold in the Americas.



Whirlpool also filed a safeguard petition in May 2017 to address our concerns that Samsung and LG were evading U.S. trade laws by moving production from countries covered by antidumping orders. A safeguard remedy went into effect in February 2018, implementing tariffs on finished large residential washers and certain covered parts for three years. The remedy expired in accordance with its terms and as scheduled in February 2023.

Raw Materials and Global Economy

The current domestic and international political environment have contributed to uncertainty surrounding the future state of the global economy. We have experienced raw material inflation in certain prior years based on the impact of U.S. tariffs and other global macroeconomic factors. Due to many factors beyond our control, including the conflict in Ukraine and related sanctions, COVID-related shutdowns and government actions in China, we expect to continue to be impacted by the following factors: a global shortage of certain components, such as semiconductors, a strain on raw material and input cost inflation, all of which began easing towards the end of 2022, but are expected to continue throughout the first half of 2023. This could require us to modify our current business practices, and could have a material adverse effect on our financial statements in any particular reporting period. In addition, we are pursuing a business interruption insurance claim related to the 2021 Texas freeze, amounts related to which could be a material gain in a future period.

FORWARD-LOOKING STATEMENTS

The Private Securities Litigation Reform Act of 1995 provides a safe harbor for forward-looking statements made by us or on our behalf. Certain statements contained in this quarterly report, including those within the forward-looking perspective section within the Management's Discussion and Analysis section, and other written and oral statements made from time to time by us or on our behalf do not relate strictly to historical or current facts and may contain forward-looking statements that reflect our current views with respect to future events and financial performance. As such, they are considered "forward-looking statements" which provide current expectations or forecasts of future events. Such statements can be identified by the use of terminology such as "may," "could," "will," "should," "possible," "plan," "predict," "forecast," "potential," "anticipate," "estimate," "expect," "project," "intend," "believe," "may impact," "on track," "guarantee," "seek," and the negative of these words and words and terms of similar substance. Our forward-looking statements generally relate to our growth strategies, financial results, product development, and sales efforts. These forward-looking statements should be considered with the understanding that such statements involve a variety of risks and uncertainties, known and unknown, and may be affected by inaccurate assumptions. Consequently, no forward-looking statement can be guaranteed and actual results may vary materially.

This document contains forward-looking statements about Whirlpool Corporation and its consolidated subsidiaries ("Whirlpool") that speak only as of this date. Whirlpool disclaims any obligation to update these statements. Forward-looking statements in this document may include, but are not limited to, statements regarding future financial results, long-term value creation goals, restructuring expectations, productivity, raw material prices and related costs, supply chain, transaction-related closing and synergies expectations, asset impairment, litigation, ESG efforts, and the impact of COVID-19 and the Russia/Ukraine conflict on our operations. Many risks, contingencies and uncertainties could cause actual results to differ materially from Whirlpool's forward-looking statements. Among these factors are: (1) intense competition in the home appliance industry reflecting the impact of both new and established global competitors, including Asian and European manufacturers, and the impact of the changing retail environment, including direct-to-consumer sales; (2) Whirlpool's ability to maintain or increase sales to significant trade customers; (3) Whirlpool's ability to maintain its reputation and brand image: (4) the ability of Whirlpool to achieve its business objectives and leverage its global operating platform, and accelerate the rate of innovation; (5) Whirlpool's ability to understand consumer preferences and successfully develop new products; (6) Whirlpool's ability to obtain and protect intellectual property rights; (7) acquisition, divestiture, and investment-related risks, including risks associated with our past acquisitions; (8) the ability of suppliers of critical parts, components and manufacturing equipment to deliver sufficient quantities to Whirlpool in a timely and costeffective manner; (9) COVID-19 pandemic-related business disruptions and economic uncertainty; (10) Whirlpool's ability to navigate risks associated with our presence in emerging markets; (11) risks related to our international operations, including changes in foreign regulations; (12) Whirlpool's ability to respond to unanticipated social, political and/or economic events; (13) information technology system failures, data security breaches, data privacy compliance, network disruptions, and cybersecurity attacks; (14) product liability and product recall costs; (15) our ability to attract, develop and retain executives and other qualified employees; (16) the impact of labor relations; (17) fluctuations in the cost of key materials (including steel, resins, base metals) and components and the ability of Whirlpool to offset cost increases; (18) Whirlpool's ability to manage foreign currency fluctuations; (19) impacts from goodwill impairment and related charges; (20) triggering events or circumstances impacting the carrying value of our long-lived assets; (21) inventory and other asset risk; (22) health care cost trends, regulatory changes and variations between results and estimates that could increase future funding obligations for pension and postretirement benefit plans; (23) litigation, tax, and legal compliance risk and costs, especially if materially different from the amount we expect to incur or have accrued for, and any disruptions caused by the same: (24) the effects and costs of governmental investigations or related actions by third parties; (25) changes in the legal and regulatory environment including environmental, health and safety regulations, data privacy, and taxes and tariffs; (26) Whirlpool's ability to respond to the impact of climate change and climate change regulation; and (27) the uncertain global economy and changes in economic conditions which affect demand for our products.

We undertake no obligation to update any forward-looking statement, and investors are advised to review disclosures in our filings with the SEC. It is not possible to foresee or identify all factors that could cause actual results to differ from expected or historic results. Therefore, investors should not consider the foregoing factors to be an exhaustive statement of all risks, uncertainties, or factors that could potentially cause actual results to differ from forward-looking statements.

Additional information concerning these and other factors can be found in "Risk Factors" in Item 1A of this report.

ITEM 7A. QUANTITATIVE AND QUALITATIVE DISCLOSURES ABOUT MARKET RISK

MARKET RISK

We have in place an enterprise risk management process that involves systematic risk identification and mitigation covering the categories of enterprise, strategic, financial, operational and compliance and reporting risks. The enterprise risk management process receives Board of Directors and management oversight, drives risk mitigation decision-making and is fully integrated into our internal audit planning and execution cycle.

We are exposed to market risk from changes in foreign currency exchange rates, domestic and foreign interest rates, and commodity prices, which can affect our operating results and overall financial condition. We manage exposure to these risks through our operating and financing activities and, when deemed appropriate, through the use of derivatives. Derivatives are viewed as risk management tools and are not used for speculation or for trading purposes. Derivatives are generally contracted with a diversified group of investment grade counterparties to reduce exposure to nonperformance on such instruments.

We use foreign currency forward contracts, currency options, currency swaps and cross-currency swaps to hedge the price risk associated with firmly committed and forecasted cross-border payments and receipts related to ongoing business and operational financing activities. At December 31, 2022 and 2021, our most significant foreign currency exposures related to the Brazilian Real, Canadian Dollar and British Pound. We may also use forward or option contracts to hedge our investment in the net assets of certain international subsidiaries to offset foreign currency translation adjustments related to our net investment in those subsidiaries. These foreign currency contracts are sensitive to changes in foreign currency exchange rates. At December 31, 2022, a 10% favorable or unfavorable exchange rate movement in each currency in our portfolio of foreign currency contracts would have resulted in an incremental unrealized gain of approximately \$258 million or loss of approximately \$267 million, respectively. Consistent with the use of these contracts to mitigate the effect of exchange rate fluctuations, such unrealized losses or gains would be offset by corresponding gains or losses, respectively, in the re-measurement of the underlying exposures.

We enter into interest rate swap and cross-currency swap agreements to manage our exposure to interest rate risk from probable long-term debt issuances or cross-currency debt. At December 31, 2022, a 100 basis point increase or decrease in interest rates would have resulted in an incremental unrealized gain of approximately \$4 million or unrealized loss of approximately \$5 million, respectively, related to these contracts.

We enter into commodity swap contracts to hedge the price risk associated with firmly committed and forecasted commodities purchases, the prices of which are not fixed directly through supply contracts. At December 31, 2022, a 10% favorable or unfavorable shift in commodity prices would have resulted in an incremental gain or loss of approximately \$18 million, respectively, related to these contracts.

There is no material change to market risk exposure other than foreign exchange, which is attributable to a change in the size of the derivative portfolio year over year. For additional information, see Note 10 to the Consolidated Financial Statements.

ITEM 8. FINANCIAL STATEMENTS AND SUPPLEMENTARY DATA

TABLE OF CONTENTS

		PAGE
FINANCIA	L STATEMENTS AND SUPPLEMENTARY DATA	
<u>Consolida</u>	ed Statements of Income (Loss)	<u>57</u>
<u>Consolida</u>	ed Statements of Comprehensive Income (Loss)	<u>58</u>
<u>Consolida</u>	ed Balance Sheets	<u>59</u>
Consolidated Statements of Cash Flows		<u>60</u>
<u>Consolida</u>	ed Statements of Changes in Stockholders' Equity	<u>61</u>
		PAGE
NOTES TO	D THE CONSOLIDATED FINANCIAL STATEMENTS	
1	Significant Accounting Policies	<u>62</u>
2	Revenue Recognition	62 70 75 77 77 78 81 84 87 96 100
3	Leases	<u>75</u>
4	Cash, Cash Equivalents and Restricted Cash	77
5	Inventories	<u>77</u>
6	Goodwill and Other Intangibles	<u>78</u>
7	Financing Arrangements	<u>81</u>
8	Commitments and Contingencies	<u>84</u>
9	Pension and Other Postretirement Benefit Plans	<u>87</u>
10	Hedges and Derivative Financial Instruments	<u>96</u>
11	Fair Value Measurements	
12	Stockholders' Equity	<u>102</u>
13	Share-Based Incentive Plans	<u>104</u>
14	Restructuring Charges	<u>106</u>
15	Income Taxes	<u>107</u>
16	Segment Information	<u>112</u>
17	Acquisitions and Divestitures	<u>115</u>
Report of	independent Registered Public Accounting Firm (PCAOB ID: 42)	<u>135</u>

WHIRLPOOL CORPORATION CONSOLIDATED STATEMENTS OF INCOME (LOSS) Year Ended December 31, (Millions of dollars, except per share data)

	 2022	202	21	2020
Net sales	\$ 19,724	\$	21,985	\$ 19,456
Expenses				
Cost of products sold	 16,651		17,576	 15,614
Gross margin	3,073		4,409	 3,842
Selling, general and administrative	1,820		2,081	 1,877
Intangible amortization	35		47	62
Restructuring costs	21		38	288
Impairment of goodwill and other intangibles	384		_	7
(Gain) loss on sale and disposal of businesses	1,869		(105)	 (7)
Operating profit (loss)	(1,056)		2,348	1,615
Other (income) expense				
Interest and sundry (income) expense	(19)		(159)	(21)
Interest expense	 190		175	 189
Earnings (loss) before income taxes	(1,227)		2,332	 1,447
Income tax expense (benefit)	265		518	382
Equity method investment income (loss), net of tax	(19)		(8)	
Net earnings (loss)	 (1,511)		1,806	 1,065
Less: Net earnings (loss) available to noncontrolling interests	8		23	(10)
Net earnings (loss) available to Whirlpool	\$ (1,519)	\$	1,783	\$ 1,075
Per share of common stock				
Basic net earnings available to Whirlpool	\$ (27.18)	\$	28.73	\$ 17.15
Diluted net earnings available to Whirlpool	\$ (27.18)	\$	28.36	\$ 16.98
Weighted-average shares outstanding (in millions)				
Basic	55.9		62.1	62.7
Diluted	55.9		62.9	63.3

The accompanying notes are an integral part of these Consolidated Financial Statements.

WHIRLPOOL CORPORATION CONSOLIDATED STATEMENTS OF COMPREHENSIVE INCOME (LOSS) Year Ended December 31, (Millions of dollars)

Other comprehensive income (loss), before tax: Foreign currency translation adjustments Derivative instruments: Net gain (loss) arising during period Less: reclassification adjustment for gain (loss) included in net earnings (loss) 93 255 Derivative instruments, net Defined benefit pension and postretirement plans: Prior service (cost) credit arising during period Statistication adjustment plans: Prior service (cost) credit arising during period Statistication adjustment plans: Prior service (cost) credit arising during period Statistication of prior service credit (cost) and actuarial (loss) Querter comprehensive income (loss), before tax Income tax benefit (expense) related to items of other comprehensive income (loss) Other comprehensive income (loss), net of tax Comprehensive income (loss), net of tax Less: comprehensive income (loss), available to noncontrolling interests Statistication Statistication (loss), available to noncontrolling interests		2022	2021	2020
Foreign currency translation adjustments280364(388Derivative instruments:119282(43)Less: reclassification adjustment for gain (loss) included in net earnings (loss)93255(126)Derivative instruments, net262783)Defined benefit pension and postretirement plans:75-150Prior service (cost) credit arising during period5-150Net gain (loss) arising during period5-150Defined benefit pension and postretirement plans:(54)56(78)Defined benefit pension and postretirement plans, net(22)(48)(92)Defined benefit pension and postretirement plans, net(27)104177Other comprehensive income (loss), before tax279495(113)Income tax benefit (expense) related to items of other comprehensive income (loss), net of tax\$267\$Comprehensive income (loss), net of tax\$267\$874Less: comprehensive income (loss), available to noncontrolling interests823(68)	Net earnings (loss)	\$ (1,511)	\$ 1,806	\$ 1,065
Foreign currency translation adjustments280364(388Derivative instruments:119282(43)Less: reclassification adjustment for gain (loss) included in net earnings (loss)93255(126)Derivative instruments, net262783)Defined benefit pension and postretirement plans:777Prior service (cost) credit arising during period5-150Net gain (loss) arising during period5-150Net gain (loss) arising during period5-150Defined benefit pension and postretirement plans:(54)56(76)Defined benefit pension and postretirement plans, net(22)(48)(90)Defined benefit pension and postretirement plans, net(27)104177Other comprehensive income (loss), before tax279495(113)Income tax benefit (expense) related to items of other comprehensive income (loss), net of tax\$267\$Comprehensive income (loss), net of tax\$267\$874Less: comprehensive income (loss), available to noncontrolling interests823(68)				
Derivative instruments:Net gain (loss) arising during period119282(43)Less: reclassification adjustment for gain (loss) included in net earnings (loss)93255(126)Derivative instruments, net262783Defined benefit pension and postretirement plans:262783Prior service (cost) credit arising during period5—156Net gain (loss) arising during period55—156Defined benefit pension and postretirement plans:(54)56(78)Less: amortization of prior service credit (cost) and actuarial (loss)(22)(48)(92)Defined benefit pension and postretirement plans, net(27)10417Other comprehensive income (loss), before tax279495(13)Income tax benefit (expense) related to items of other comprehensive income (loss)(12)(41)(66)Comprehensive income (loss), net of tax\$ 267\$ 454\$ (19)Less: comprehensive income (loss), available to noncontrolling interests823(8)	Other comprehensive income (loss), before tax:			
Net gain (loss) arising during period119282(43)Less: reclassification adjustment for gain (loss) included in net earnings (loss)93255(126)Derivative instruments, net262783Defined benefit pension and postretirement plans:262783Prior service (cost) credit arising during period5156Net gain (loss) arising during period(54)56(78)Less: amortization of prior service credit (cost) and actuarial (loss)(22)(48)(93)Defined benefit pension and postretirement plans, net(27)104177Other comprehensive income (loss), before tax279495(133)Income tax benefit (expense) related to items of other comprehensive income (loss)(12)(41)(60)Other comprehensive income (loss), net of tax\$ 267\$ 454\$ (193)Comprehensive income (loss)\$ 2,260\$ 874Less: comprehensive income (loss), available to noncontrolling interests8 23(68)	Foreign currency translation adjustments	280	364	(385)
Less: reclassification adjustment for gain (loss) included in net earnings (loss)93255(126Derivative instruments, net262783Defined benefit pension and postretirement plans: Prior service (cost) credit arising during period5-156Net gain (loss) arising during period5-156Less: amortization of prior service credit (cost) and actuarial (loss)(22)(48)(93Defined benefit pension and postretirement plans, net(27)104177Other comprehensive income (loss), before tax279495(137Income tax benefit (expense) related to items of other comprehensive income (loss)(12)(41)(60Other comprehensive income (loss), net of tax\$267\$874Comprehensive income (loss)\$2,260\$874Less: comprehensive income (loss), available to noncontrolling interests823(68	Derivative instruments:			
Derivative instruments, net262783Defined benefit pension and postretirement plans: Prior service (cost) credit arising during period5-156Net gain (loss) arising during period(54)56(78Less: amortization of prior service credit (cost) and actuarial (loss)(22)(48)(93Defined benefit pension and postretirement plans, net(27)10417Other comprehensive income (loss), before tax279495(137Income tax benefit (expense) related to items of other comprehensive income (loss)(12)(41)(60Other comprehensive income (loss), net of tax\$2667\$874Comprehensive income (loss), available to noncontrolling interests823(874	Net gain (loss) arising during period	119	282	(43)
Defined benefit pension and postretirement plans:Prior service (cost) credit arising during period5-156Net gain (loss) arising during period(54)56(78Less: amortization of prior service credit (cost) and actuarial (loss)(22)(48)(93Defined benefit pension and postretirement plans, net(27)104177Other comprehensive income (loss), before tax279495(137Income tax benefit (expense) related to items of other comprehensive income (loss)(12)(41)(60Other comprehensive income (loss), net of tax\$267\$454\$(197)Comprehensive income (loss)(1,244)\$2,260\$874Less: comprehensive income (loss), available to noncontrolling interests823(68	Less: reclassification adjustment for gain (loss) included in net earnings (loss)	 93	 255	 (126)
Prior service (cost) credit arising during period5-156Net gain (loss) arising during period(54)56(78Less: amortization of prior service credit (cost) and actuarial (loss)(22)(48)(93Defined benefit pension and postretirement plans, net(27)10417Other comprehensive income (loss), before tax279495(137Income tax benefit (expense) related to items of other comprehensive income (loss)(12)(41)(60Other comprehensive income (loss), net of tax\$ 267\$ 454\$ (197Comprehensive income (loss)\$ 267\$ 454\$ (197Less: comprehensive income (loss), available to noncontrolling interests8 23(8	Derivative instruments, net	 26	27	 83
Net gain (loss) arising during period(54)56(78)Less: amortization of prior service credit (cost) and actuarial (loss)(22)(48)(93)Defined benefit pension and postretirement plans, net(27)10417'Other comprehensive income (loss), before tax279495(13)Income tax benefit (expense) related to items of other comprehensive income (loss)(12)(41)(60)Other comprehensive income (loss), net of tax\$ 267\$ 454\$ (19)Comprehensive income (loss)(1,244)\$ 2,260\$ 874Less: comprehensive income (loss), available to noncontrolling interests823(8)	Defined benefit pension and postretirement plans:			
Less: amortization of prior service credit (cost) and actuarial (loss)(22)(48)(93)Defined benefit pension and postretirement plans, net(27)10417'Other comprehensive income (loss), before tax279495(13'Income tax benefit (expense) related to items of other comprehensive income (loss)(12)(41)(60)Other comprehensive income (loss), net of tax\$ 267\$ 454\$ (19')Comprehensive income (loss)\$ (1,244)\$ 2,260\$ 874Less: comprehensive income (loss), available to noncontrolling interests823(8)	Prior service (cost) credit arising during period	5	—	156
Defined benefit pension and postretirement plans, net(27)10417'Other comprehensive income (loss), before tax279495(13'Income tax benefit (expense) related to items of other comprehensive income (loss)(12)(41)(60'Other comprehensive income (loss), net of tax\$ 267\$ 454\$ (19'Comprehensive income (loss)(1244)\$ 2,260\$ 874Less: comprehensive income (loss), available to noncontrolling interests823(6'	Net gain (loss) arising during period	(54)	56	(78)
Other comprehensive income (loss), before tax279495(137)Income tax benefit (expense) related to items of other comprehensive income (loss)(12)(41)(60)Other comprehensive income (loss), net of tax\$ 267\$ 454\$ (197)Comprehensive income (loss)\$ (1,244)\$ 2,260\$ 874Less: comprehensive income (loss), available to noncontrolling interests823(8)	Less: amortization of prior service credit (cost) and actuarial (loss)	 (22)	 (48)	(93)
Income tax benefit (expense) related to items of other comprehensive income (loss)(12)(41)(60)Other comprehensive income (loss), net of tax\$ 267\$ 454\$ (19)Comprehensive income (loss)\$ (1,244)\$ 2,260\$ 874Less: comprehensive income (loss), available to noncontrolling interests823(8)	Defined benefit pension and postretirement plans, net	(27)	104	171
Other comprehensive income (loss), net of tax \$ 267 \$ 454 \$ (197) Comprehensive income (loss) \$ (1,244) \$ 2,260 \$ 874 Less: comprehensive income (loss), available to noncontrolling interests 8 23 (8	Other comprehensive income (loss), before tax	 279	 495	 (131)
Comprehensive income (loss) \$ (1,244) \$ 2,260 \$ 874 Less: comprehensive income (loss), available to noncontrolling interests 8 23 (8	Income tax benefit (expense) related to items of other comprehensive income (loss)	(12)	(41)	(60)
Less: comprehensive income (loss), available to noncontrolling interests 8 23 (8	Other comprehensive income (loss), net of tax	\$ 267	\$ 454	\$ (191)
Less: comprehensive income (loss), available to noncontrolling interests 8 23 (8			 	
	Comprehensive income (loss)	\$ (1,244)	\$ 2,260	\$ 874
	Less: comprehensive income (loss), available to noncontrolling interests	8	23	(8)
Comprehensive income (loss) available to Whirlpool \$ (1,252) \$ 2,237 \$ 882	Comprehensive income (loss) available to Whirlpool	\$ (1,252)	\$ 2,237	\$ 882

The accompanying notes are an integral part of these Consolidated Financial Statements.

WHIRLPOOL CORPORATION CONSOLIDATED BALANCE SHEETS At December 31, (Millions of dollars)

Current assets \$ 1,955 3,044 Accounts receivable, net of allowance of \$49 and \$98, respectively 1,955 3,100 Inventories 2,099 2,717 Prepaid and other current assets 653 834 Assets held for sale 133			2022	2021
Cash and cash equivalents \$ 1,955 \$ 3,044 Accounts receivable, net of allowance of \$49 and \$38, respectively 1,555 3,100 Inventiores 653 834 Assets held for sale 139 Total current assets 653 834 Property, net of accumulated depreciation of \$4,808 and \$6,619, respectively 2,102 2,805 Right of use assets 691 946 946 GoodWill 3,314 2,485 1,920 Other noncurrent assets 3,96 453 1,920 Other noncurrent assets 3,96 453 1,920 Current isolities \$ 17,124 \$ 20,285 1,820 Liabilities and stockholders' equity \$ 416 609 Accrued expenses 481 609 Accrued expenses 481 609 Other current liabilities 550 750 Noeurent liabilities 550 750 Liabilities held for sale 550 750 Liabilities field on sale 550 750	Assets			
Accounts receivable, net of allowance of \$49 and \$98, respectively 1,555 3,100 Inventories 2,089 2,717 Prepaid and other current assets 653 634 Assets held for sale 139 Total current assets 6,314 9,695 Property, net of accumulated depreciation of \$4,808 and \$6,619, respectively 2,102 2,805 Right of use assets 691 946 Goodwill 3,314 2,485 Other intangibles, net of accumulated amortization of \$400 and \$522, respectively 3,164 1,983 Total socts 3,966 453 1,920 Other noncurrent assets 3,965 5,5413 20,285 Liabilities and stockholders' equity 5 3,776 \$,5413 Accrued expenses 481 609 Accrued avpenses 550 750 156 Accrued avpenses 550 750 156 Accrued expenses 550 750 156 Notex payable 4 100 <t< td=""><td>Current assets</td><td></td><td></td><td></td></t<>	Current assets			
Inventories 2,089 2,717 Prepaid and other current assets 663 634 Total current assets 6,394 9,695 Property, net of accumulated depreciation of \$4,008 and \$6,619, respectively 2,102 2,805 Right of use assets 631 9,405 Condwill 3,314 2,485 Other intangibles, net of accumulated amortization of \$4,000 and \$522, respectively 3,164 1,981 Deferred income taxes 1,063 1,920 4,533 Total assets 336 4,533 1,920 Current liabilities \$ 17,124 \$ 20,285 1,063 1,920 Current liabilities \$ 3,376 \$ 5,413 \$ 5,413 4,523 8,544 Accrured expenses 451 609 - <	Cash and cash equivalents	\$	1,958	\$ 3,044
Prepaid and other current assets 653 634 Assets held for sale 139 Total current assets 6,34 0,695 Property, net of accumulated depreciation of \$4,808 and \$6,619, respectively 2,102 2,805 Right of use assets 691 946 Godwill 3,314 2,485 Other intangibles, net of accumulated amortization of \$400 and \$522, respectively 3,164 1,980 Other noncurrent assets 336 453 Total assets 336 5,513 Accounts payable \$ 17,124 \$ 20,285 Liabilities and stockholders' equity 633 5,641 Current liabilities 633 654 Accounts payable \$ 3,376 \$ 5,413 Accrued expenses 481 609 Accrued advertising and promotions 623 854 Employee compensation 159 576 Noters payable 4 10 Total current liabilities 550 750 Noncurrent liabilities 564	Accounts receivable, net of allowance of \$49 and \$98, respectively		1,555	3,100
Assets held for sale 139 Total current assets 6,394 9,695 Property, net of accumulated depreciation of \$4,808 and \$6,619, respectively 2,102 2,805 Goodwill 3,314 2,485 Goodwill 3,314 2,485 Other intangibles, net of accumulated amortization of \$400 and \$522, respectively 3,164 1,931 Deferred income taxes 1,063 1,920 Other noncurrent assets 396 4,533 Total assets 3 17,124 \$ 20,285 Labilities and stockholders' equity 2 2,863 \$ 17,124 \$ 20,285 Labilities and stockholders' equity 3,376 \$ 5,413 \$ 4613 609 Accrued expenses 481 609 - 4 10 \$ 100 Current maturities of long-term debt 248 298 \$ 503 \$ 500 \$ 500 \$ 500 \$ 500 \$ 500 \$ 500 \$ 500 \$ 500 \$ 500 \$ 500 \$ 500 \$ 500 \$ 500 \$ 500 \$ 500 \$ 500 \$ 500 \$ 500	Inventories		2,089	2,717
Total current assets 6,394 9,695 Property, net of accumulated depreciation of \$4,808 and \$6,619, respectively 2,102 2,805 Right of use assets 691 946 Goodwill 3,314 2,485 Other intangibles, net of accumulated amortization of \$400 and \$522, respectively 3,164 1,981 Deferred income taxes 1,063 1,920 Other noncurrent assets 396 453 Total assets \$ 17,124 \$ 20,285 Liabilities and stockholders' equity \$ 481 609 Current liabilities 623 654 Accound advertising and promotions 623 654 Employee compensation 159 676 Notes payable 44 10 Current liabilities 550 750 Liabilities held for sale 990 - Total current liabilities 584 794 Noncurrent liabilities 584 794 Other uncurrent liabilities 584 794 Other noncurrent liabilities 584 794 </td <td>Prepaid and other current assets</td> <td></td> <td>653</td> <td>834</td>	Prepaid and other current assets		653	834
Property, net of accumulated depreciation of \$4,808 and \$6,619, respectively 2,102 2,805 Right of use assets 691 946 Goodwill 3,314 2,485 Other intangibles, net of accumulated amortization of \$400 and \$522, respectively 3,164 1,981 Deferred income taxes 1,063 1,920 Other noncurrent assets 396 453 Total assets 396 453 Labilities and stockholders' equity 3,164 1,981 Current liabilities \$3,776 \$5,413 Accrued expenses 481 609 Accrued expenses 481 609 Accrued expenses 550 7500 Liabilities of long-term debt 44 10 Current maturities of long-term debt 448 298 Other current liabilities 550 7500 Liabilities Noncurrent liabilities 5931 8,510 Noncurrent liabilities 584 794 Current neutrities 566 1,42 Lasse liabilities 584 794	Assets held for sale	_	139	
Right of use assets 691 946 Goodwill 3,314 2,485 Other intanjbles, net of accumulated amortization of \$400 and \$522, respectively 3,164 1,981 Deferred income taxes 396 453 Other noncurrent assets 396 453 Total assets \$ 17,724 \$ 20,285 Liabilities and stockholders' equity \$ 3,376 \$ 5,413 Current liabilities 623 854 Accound expenses 481 609 Accound expenses 481 609 Accound expenses 481 609 Other current liabilities 550 750 Liabilities folong-term debt 248 298 Other current liabilities 5531 8,510 Noncurrent liabilities 5931 8,510 Long-term debt 7,363 4,929 Pension benefits 96 142 Lease liabilities 584 794 Long-term debt 7,363 4,929 Pension benefits 96 14	Total current assets		6,394	 9,695
Goodwill 3,314 2,485 Other intangibles, net of accumulated amortization of \$400 and \$522, respectively 3,164 1,963 Deferred income taxes 396 453 Total assets \$ 17,124 \$ 20,285 Liabilities and stockholders' equity \$ 3,376 \$ 5,413 Accured expenses 481 609 Accured expenses 481 609 Accured expenses 481 609 Accured advertsing and promotions 623 854 Employee compensation 159 576 Notes payable 4 10 Current liabilities 500 750 Laibilities set of or sale 490 Total current liabilities 5931 8,510 Long-term debt 7,363 4,929 Pension benefits 584 794 Other current liabilities 584 794 Compares liabilities 460 519 Long-term debt 7,363 4,929 Pension benefits 584 7	Property, net of accumulated depreciation of \$4,808 and \$6,619, respectively		2,102	2,805
Other intangibles, net of accumulated amortization of \$400 and \$522, respectively 3,164 1,981 Deferred income taxes 1,063 1,920 Other noncurrent assets 396 453 Total assets \$17,124 \$20,285 Liabilities and stockholders' equity \$3,376 \$5,413 Accorued expenses 481 609 Accorued advertising and promotions 623 854 Employee compensation 159 576 Notes payable 4 10 Current liabilities 550 7500 Liabilities held for sale 490 Total current liabilities 5,931 8,510 Noncurrent liabilities 5,931 8,510 Long-term debt 7,363 4,929 Pension benefits 584 794 Other noncurrent liabilities 566 519 Total current liabilities 5684 794 Other current liabilities 56,667 6,762 Compon stock, \$1 par value, 250 million shares authorized, 114 million and 114 million shares issued, resp	Right of use assets		691	946
Deferred income taxes 1,063 1,920 Other noncurrent assets 386 453 Status S 17,124 S 20,285 Liabilities and stockholders' equity S 17,124 S 20,285 Liabilities and stockholders' equity S 3,376 S 5,413 Accounts payable \$ 3,376 S 5,413 Accounts payable 481 609 Accounts payable 481 609 Accounts payable 481 609 Accounts payable 481 609 Accounts payable 4 10 Current inabilities 550 750 Other payable 4 10 248 298 291 2	Goodwill		3,314	2,485
Other noncurrent assets 396 453 Total assets \$ 17,124 \$ 20,285 Liabilities and stockholders' equity \$ 3,376 \$ 5,413 Accounts payable \$ 3,376 \$ 5,413 609 Accrued advertising and promotions 623 854 Employee compensation 159 576 Notes payable 4 10 Current maturities of long-term debt 248 298 Other current liabilities 550 750 Liabilities held for sale 490 - Total current liabilities 5,931 8,510 Noncurrent liabilities 5,931 8,510 Noncurrent liabilities 54 794 Postretirement benefits 184 378 Postretirement benefits 96 142 Lease liabilities 544 794 Other noncurrent liabilities 564 794 Other noncurrent liabilities 546 139 Total noncurrent liabilities 54 142	Other intangibles, net of accumulated amortization of \$400 and \$522, respectively		3,164	1,981
Total assets \$ 17,124 \$ 20,285 Liabilities and stockholders' equity Current liabilities 481 609 Accounts payable \$ 3,376 \$ 5,413 Accrued expenses 481 609 623 854 Employee compensation 159 576 Notes payable 4 10 Current maturities of long-term debt 248 298 0 Total current liabilities 550 750 16 750 184 378 Noncurrent liabilities 5931 8,510 8,510 8,510 8,510 Noncurrent liabilities 5933 8,510 8,510 8,510 8,510 Noncurrent liabilities 5,931 8,510 8,510 8,510 8,510 Noncurrent liabilities 594 794 184 378 9,929 9,63 142 148 378 9,651 3,051 3,051 3,051 3,025 5,931 5,193 5,193 5,193	Deferred income taxes		1,063	1,920
Liabilities and stockholders' equity Current liabilities Accounts payable \$ 3,376 Accounts payable 481 Accounts payable 623 Accrued advertising and promotions 623 Employee compensation 159 Notes payable 4 Current maturities of long-term debt 248 Other current liabilities 550 Liabilities held for sale 490 Total current liabilities 5,931 Long-term debt 7,363 Postretirement benefits 184 Postretirement benefits 96 Other nocurrent liabilities 584 Common stock, \$1 par value, 250 million shares authorized, 114 million and 114 million shares issued, respectively, and 54 million and 59 million shares, respectively 114 Common stock, \$1 par value, 250 million shares, respectively (7,010) (2,050) Retained earnings 8,261 10,170 Accumulated other comprehensive loss (2,090) (2,357) Treasury stock, 60 million and 55 million shares, respectively (7,010) (6,104) Noncontroling interests 170 167 Tot	Other noncurrent assets		396	 453
Current liabilitiesAccounts payable\$ 3,376Accrued expenses481609Accrued advertising and promotions623Employee compensation159Notes payable4100Current maturities of long-term debt248298Other current liabilities55011abilities held for sale49070 tal current liabilities11abilities5931Noncurrent liabilities5931Noncurrent liabilities593111abilities7,6312ase liabilities96144144245986146519147144148306130613,0251441141441141441141441141441141441141441141441141441141453,0613,0613,0251701671701671701671701671701671701671701671701671701671701671701671701671701671701671701671701671701671701671701671701	Total assets	\$	17,124	\$ 20,285
Accounts payable \$ 3,376 \$ 5,413 Accrued expenses 481 609 Accrued advertising and promotions 623 854 Employee compensation 159 576 Notes payable 4 10 Current maturities of long-term debt 248 298 Other current liabilities 550 750 Liabilities held for sale 490 Total current liabilities 550 750 Noncurrent liabilities 553 8510 Noncurrent liabilities 5931 8,510 Noncurrent liabilities 584 7,963 4,929 Pension benefits 184 378 Postretirement benefits 96 142 Lease liabilities 584 794 Other noncurrent liabilities 584 794 Other noncurrent liabilities 8,687 6,762 Stockholders' equity 460 519 14 Common stock, \$1 par value, 250 million shares authorized, 114 million and 114 million shares issued, respectively, and 54 million and 59 million shares outstanding, respectively 3,061 3,025	Liabilities and stockholders' equity			
Accrued expenses 481 609 Accrued advertising and promotions 623 854 Employee compensation 159 576 Notes payable 4 10 Current maturities of long-term debt 248 298 Other current liabilities 550 750 Liabilities held for sale 490 - Total current liabilities 5,931 8,510 Noncurrent liabilities 5,931 8,510 Long-term debt 7,363 4,929 Pension benefits 96 142 Lease liabilities 584 794 Other noncurrent liabilities 584 794 Other noncurrent liabilities 584 794 Total noncurrent liabilities 584 794 Other noncurrent liabilities 8,687 6,762 Stockholders' equity 200 2,355 Common stock, \$1 par value, 250 million shares authorized, 114 million and 114 million shares issued, respectively, and 54 million and 59 million shares outstanding, respectively 3,061 3,025 Retained ea	Current liabilities			
Accrued advertising and promotions623854Employee compensation159576Notes payable410Current maturities of long-term debt248298Other current liabilities550750Liabilities held for sale490Total current liabilities5,9318,510Noncurrent liabilities5,9318,510Noncurrent liabilities5,9318,510Long-term debt7,3634,929Pension benefits184378Postretirement benefits96142Lease liabilities584794Other noncurrent liabilities584794Other noncurrent liabilities6,6762519Total noncurrent liabilities6,6762519Common stock, \$1 par value, 250 million shares authorized, 114 million and 114 million shares issued, respectively, and 54 million and 59 million shares outstanding, respectively114114Additional paid-in capital3,0613,0253,025Retained earnings3,26110,1703,0613,025Retained earnings3,26110,1704,846Noncontrolling interests170167167Total stockholders' equity2,3364,8465,013	Accounts payable	\$	3,376	\$ 5,413
Employee compensation 159 576 Notes payable 4 10 Current maturities of long-term debt 248 298 Other current liabilities 550 750 Liabilities held for sale 490 Total current liabilities 5,931 8,510 Noncurrent liabilities 5,931 8,510 Long-term debt 7,363 4,929 Pension benefits 7,363 4,929 Pension benefits 184 378 Postretirement benefits 96 142 Lease liabilities 584 794 Other noncurrent liabilities 8,687 6,762 Stockholders' equity 460 519 Common stock, \$1 par value, 250 million shares authorized, 114 million and 114 million shares issued, respectively, and 54 million and 59 million shares outstanding, respectively 114 114 Additional paid-in capital 3,061 3,025 3,025 Retained earnings 8,261 10,170 (2,357) Accumulated other comprehensive loss (2,090) (2,357)	Accrued expenses		481	609
Notes payable 4 10 Current maturities of long-term debt 248 298 Other current liabilities 550 750 Liabilities held for sale 490 - Total current liabilities 5931 8,510 Noncurrent liabilities 5,931 8,510 Noncurrent liabilities 7,363 4,929 Pension benefits 184 378 Postretirement benefits 96 142 Lease liabilities 584 794 Other noncurrent liabilities 584 794 Other noncurrent liabilities 8,687 6,762 Stockholders' equity 400 519 Common stock, \$1 par value, 250 million shares authorized, 114 million and 114 million shares issued, respectively, and 54 million and 59 million shares outstanding, respectively 3,061 3,025 Retained earnings 8,261 10,170 (6,106) Accumulated other comprehensive loss (2,090) (2,377) (2,336) 4,846 Noncontrolling interests 170 167 167 167 <	Accrued advertising and promotions		623	854
Current maturities of long-term debt248298Other current liabilities550750Liabilities held for sale490—Total current liabilities5,9318,510Noncurrent liabilities5,9318,510Noncurrent liabilities7,3634,929Pension benefits184378Postretirement benefits96142Lease liabilities584794Other noncurrent liabilities460519Total noncurrent liabilities8,6876,762Stockholders' equity460519114Common stock, \$1 par value, 250 million shares authorized, 114 million and 114 million shares issued, respectively, and 54 million and 59 million shares, respectively3,0613,025Retained earnings(2,090)(2,357)(2,357)(2,356)(2,090)(2,357)Treasury stock, 60 million and 55 million shares, respectively2,3364,8464,846(3,013)Noncontrolling interests1170167167167Total stockholders' equity2,5065,0135,0135,013	Employee compensation		159	576
Other current liabilities550750Liabilities held for sale490Total current liabilities5,9318,510Noncurrent liabilities7,3634,929Long-term debt7,3634,929Pension benefits184378Postretirement benefits96142Lease liabilities584794Other noncurrent liabilities584794Other noncurrent liabilities5846,762Stockholders' equity8,6876,762Common stock, \$1 par value, 250 million shares authorized, 114 million and 114 million shares issued, respectively, and 54 million and 59 million shares outstanding, respectively114114Additional paid-in capital3,0613,025Retained earnings(2,090)(2,357)(2,361)(2,367)Accumulated other comprehensive loss(2,090)(2,357)(6,106)Total Whirlpool stockholders' equity2,3364,8464,846Noncontrolling interests170167167Total stockholders' equity2,5065,013101	Notes payable		4	10
Liabilities held for sale490—Total current liabilities5,9318,510Noncurrent liabilities7,3634,929Pension benefits7,3634,929Pension benefits184378Postretirement benefits96142Lease liabilities584794Other noncurrent liabilities460519Total noncurrent liabilities8,6876,762Stockholders' equity8,6876,762Common stock, \$1 par value, 250 million shares authorized, 114 million and 114 million shares issued, respectively, and 54 million and 59 million shares outstanding, respectively114114Additional paid-in capital3,0613,0253,0613,025Retained earnings8,26110,170(6,106)10,170(6,106)Total Whirlpool stockholders' equity2,3364,8464,846Noncontrolling interests170167167Total stockholders' equity2,5065,013114	Current maturities of long-term debt		248	298
Total current liabilities5,9318,510Noncurrent liabilities184378Long-term debt7,3634,929Pension benefits184378Postretirement benefits96142Lease liabilities584794Other noncurrent liabilities584794Other noncurrent liabilities86876,762Stockholders' equity8,6876,762Common stock, \$1 par value, 250 million shares authorized, 114 million and 114 million shares issued, respectively, and 54 million and 59 million shares outstanding, respectively3,061Additional paid-in capital3,0613,025Retained earnings8,26110,170Accumulated other comprehensive loss(2,090)(2,357)Treasury stock, 60 million and 55 million shares, respectively(7,010)(6,106)Total Whirlpool stockholders' equity170167Total stockholders' equity2,3365,013	Other current liabilities			750
Noncurrent liabilities101Long-term debt7,3634,929Pension benefits184378Postretirement benefits96142Lease liabilities584794Other noncurrent liabilities460519Total noncurrent liabilities8,6876,762Stockholders' equityCommon stock, \$1 par value, 250 million shares authorized, 114 million and 114 million shares issued, respectively, and 54 million and 59 million shares outstanding, respectively114114Additional paid-in capital3,0613,0253,0613,025Retained earnings8,26110,1704,2,3364,846Noncontrolling interests170167167Total stockholders' equity2,5065,013114	Liabilities held for sale		490	
Long-term debt7,3634,929Pension benefits184378Postretirement benefits96142Lease liabilities96142Lease liabilities584794Other noncurrent liabilities460519Total noncurrent liabilities8,6876,762Stockholders' equity76114Common stock, \$1 par value, 250 million shares authorized, 114 million and 114 million shares issued, respectively, and 54 million and 59 million shares outstanding, respectively114114Additional paid-in capital3,0613,0253,0613,025Retained earnings8,26110,1704,2357)10,170(2,357)Treasury stock, 60 million and 55 million shares, respectively(7,010)(6,106)6,106)Total Whirlpool stockholders' equity2,3364,8464,846Noncontrolling interests170167167Total stockholders' equity2,5065,01310,170	Total current liabilities		5,931	 8,510
Pension benefits184378Postretirement benefits96142Lease liabilities584794Other noncurrent liabilities460519Total noncurrent liabilities8,6876,762Stockholders' equity114114Common stock, \$1 par value, 250 million shares authorized, 114 million and 114 million shares issued, respectively, and 54 million and 59 million shares outstanding, respectively114114Additional paid-in capital3,0613,0253,0613,025Retained earnings8,26110,1704ccumulated other comprehensive loss(2,090)(2,357)Treasury stock, 60 million and 55 million shares, respectively(7,010)(6,106)6,106)Total Whirlpool stockholders' equity2,3364,846Noncontrolling interests170167Total stockholders' equity2,5065,013	Noncurrent liabilities			
Postretirement benefits96142Lease liabilities584794Other noncurrent liabilities460519Total noncurrent liabilities8,6876,762Stockholders' equity114114Common stock, \$1 par value, 250 million shares authorized, 114 million and 114 million shares issued, respectively, and 54 million and 59 million shares outstanding, respectively114114Additional paid-in capital3,0613,025Retained earnings8,26110,170Accumulated other comprehensive loss(2,090)(2,357)Treasury stock, 60 million and 55 million shares, respectively(7,010)(6,106)Total Whirlpool stockholders' equity2,3364,846Noncontrolling interests170167Total stockholders' equity2,5065,013	Long-term debt		•	4,929
Lease liabilities584794Other noncurrent liabilities460519Total noncurrent liabilities8,6876,762Stockholders' equity6,7626,762Common stock, \$1 par value, 250 million shares authorized, 114 million and 114 million shares issued, respectively, and 54 million and 59 million shares outstanding, respectively114114Additional paid-in capital3,0613,0253,0613,025Retained earnings8,26110,1702,090(2,357)Accumulated other comprehensive loss(2,090)(2,357)(7,010)(6,106)Total Whirlpool stockholders' equity2,3364,846Noncontrolling interests170167Total stockholders' equity2,5065,013	Pension benefits		184	378
Other noncurrent liabilities460519Total noncurrent liabilities8,6876,762Stockholders' equityCommon stock, \$1 par value, 250 million shares authorized, 114 million and 114 million shares issued, respectively, and 54 million and 59 million shares outstanding, respectively114114Additional paid-in capital3,0613,025Retained earnings8,26110,170Accumulated other comprehensive loss(2,090)(2,357)Treasury stock, 60 million and 55 million shares, respectively(7,010)(6,106)Total Whirlpool stockholders' equity2,3364,846Noncontrolling interests170167Total stockholders' equity2,5065,013				=
Total noncurrent liabilities8,6876,762Stockholders' equityCommon stock, \$1 par value, 250 million shares authorized, 114 million and 114 million shares issued, respectively, and 54 million and 59 million shares outstanding, respectively114114Additional paid-in capital3,0613,025Retained earnings8,26110,170Accumulated other comprehensive loss(2,090)(2,357)Treasury stock, 60 million and 55 million shares, respectively(7,010)(6,106)Total Whirlpool stockholders' equity2,3364,846Noncontrolling interests170167Total stockholders' equity2,5065,013				
Stockholders' equity114Common stock, \$1 par value, 250 million shares authorized, 114 million and 114 million shares issued, respectively, and 54 million and 59 million shares outstanding, respectively114114Additional paid-in capital3,0613,025Retained earnings8,26110,170Accumulated other comprehensive loss(2,090)(2,357)Treasury stock, 60 million and 55 million shares, respectively(7,010)(6,106)Total Whirlpool stockholders' equity2,3364,846Noncontrolling interests170167Total stockholders' equity2,5065,013				
Common stock, \$1 par value, 250 million shares authorized, 114 million and 114 million shares issued, respectively, and 54 million and 59 million shares outstanding, respectively114114Additional paid-in capital3,0613,025Retained earnings8,26110,170Accumulated other comprehensive loss(2,090)(2,357)Treasury stock, 60 million and 55 million shares, respectively(7,010)(6,106)Total Whirlpool stockholders' equity2,3364,846Noncontrolling interests170167Total stockholders' equity2,5065,013			8,687	 6,762
respectively, and 54 million and 59 million shares outstanding, respectively114114Additional paid-in capital3,0613,025Retained earnings8,26110,170Accumulated other comprehensive loss(2,090)(2,357)Treasury stock, 60 million and 55 million shares, respectively(7,010)(6,106)Total Whirlpool stockholders' equity2,3364,846Noncontrolling interests170167Total stockholders' equity2,5065,013	Stockholders' equity			
Retained earnings8,26110,170Accumulated other comprehensive loss(2,090)(2,357)Treasury stock, 60 million and 55 million shares, respectively(7,010)(6,106)Total Whirlpool stockholders' equity2,3364,846Noncontrolling interests170167Total stockholders' equity2,5065,013				
Accumulated other comprehensive loss(2,090)(2,357)Treasury stock, 60 million and 55 million shares, respectively(7,010)(6,106)Total Whirlpool stockholders' equity2,3364,846Noncontrolling interests170167Total stockholders' equity2,5065,010	Additional paid-in capital		3,061	3,025
Treasury stock, 60 million and 55 million shares, respectively(7,010)(6,106)Total Whirlpool stockholders' equity2,3364,846Noncontrolling interests170167Total stockholders' equity2,5065,010	0		•	,
Total Whirlpool stockholders' equity2,3364,846Noncontrolling interests170167Total stockholders' equity2,5065,013	•			(, ,
Noncontrolling interests170167Total stockholders' equity2,5065,013	Treasury stock, 60 million and 55 million shares, respectively	_		 , ,
Total stockholders' equity	Total Whirlpool stockholders' equity			 4,846
	Noncontrolling interests		170	 167
Total liabilities and stockholders' equity \$ 17,124 \$ 20,285	Total stockholders' equity		2,506	 5,013
	Total liabilities and stockholders' equity	\$	17,124	\$ 20,285

The accompanying notes are an integral part of these Consolidated Financial Statements.

WHIRLPOOL CORPORATION CONSOLIDATED STATEMENTS OF CASH FLOWS Year Ended December 31, (Millions of dollars)

		2022	202	1		2020
Operating activities						
Net earnings (loss)	\$	(1,511)	\$	1,806	\$	1,065
Adjustments to reconcile net earnings to cash provided by (used in) operating activities:						
Depreciation and amortization		475		494		568
Impairment of goodwill and other intangibles		384		—		7
(Gain) loss on sale and disposal of businesses		1,869		(105)		(7)
(Gain) loss on previously held equity interest		-		(42)		_
Changes in assets and liabilities:						
Accounts receivable		854		(232)		(940)
Inventories		(49)		(648)		249
Accounts payable		(612)		949		341
Accrued advertising and promotions		(51)		70		(123)
Accrued expenses and current liabilities		113		125		(287)
Taxes deferred and payable, net		18		130		154
Accrued pension and postretirement benefits		(105)		(116)		(30)
Employee compensation		(288)		16		303
Other		293		(271)		200
Cash provided by (used in) operating activities		1,390		2,176		1,500
Investing activities						
Capital expenditures		(570)		(525)		(410)
Proceeds from sale of assets and businesses		77		302		166
Acquisition of businesses, net of cash acquired		(3,000)		(46)		_
Cash held by divested businesses		(75)		(393)		_
Other		_		2		7
Cash provided by (used in) investing activities		(3,568)		(660)		(237)
Financing activities		<u> </u>		<u> </u>		
Net proceeds from borrowings of long-term debt		2,800		300		1,033
Net proceeds (repayments) of long-term debt		(300)		(300)		(569)
Net proceeds (repayments) from short-term borrowings		(4)		(1)		(330)
Dividends paid		(390)		(338)		(311)
Repurchase of common stock		(903)	(1,041)		(121)
Common stock issued		3		76		44
Other		_		(35)		1
Cash provided by (used in) financing activities		1,206	(1,339)	-	(253)
Effect of exchange rate changes on cash, cash equivalents and restricted cash		(20)		(67)	-	(28)
Less: decrease in cash classified as held for sale		(94)		(•··)		()
Increase (decrease) in cash, cash equivalents and restricted cash		(1,086)		110		982
Cash, cash equivalents and restricted cash at beginning of year		3,044		2,934		1,952
Cash, cash equivalents and restricted cash at end of period	\$	1,958		3,044	\$	2,934
	φ	1,900	Ψ	0,044	Ψ	2,904
Supplemental disclosure of cash flow information	¢	464	¢	160	¢	100
Cash paid for interest	\$ \$	161	\$ \$	169 388	\$ ¢	193 229
Cash paid for income taxes	φ	247	Φ	300	\$	229

The accompanying notes are an integral part of these Consolidated Financial Statements.

WHIRLPOOL CORPORATION CONSOLIDATED STATEMENTS OF CHANGES IN STOCKHOLDERS' EQUITY Year ended December 31, (Millions of dollars)

						Whirlpool St	ockh	olders' Equity		
		Total		Retained Earnings	,	Accumulated Other Comprehensive Income (Loss)	J	Treasury Stock/ Additional Paid-In- Capital	Common Stock	Non- Controlling Interests
Balances, December 31, 2019	\$	4,210	\$	7,962	\$	(2,618)	\$	(2,169)	\$ 112	\$ 923
Comprehensive income										
Net earnings (loss)		1,065		1,075		—		—	_	(10)
Other comprehensive income (loss)		(191)				(193)				 2
Comprehensive income		874		1,075		(193)		_	_	 (8)
Stock issued (repurchased)		28		—		—		27	1	—
Dividends declared		(317)		(312)		—		—	—	(5)
Balances, December 31, 2020		4,795		8,725		(2,811)		(2,142)	113	 910
Comprehensive income										
Net earnings (loss)		1,806		1,783		—		—	_	23
Other comprehensive income (loss)		454				454		—		 —
Comprehensive income	_	2,260		1,783		454		_		23
Stock issued (repurchased)		(938)		—		_		(939)	1	_
Dividends declared		(340)		(338)		—		—	_	(2)
Acquisitions and Divestitures		(764)		_		_		—	_	(764)
Balances, December 31, 2021		5,013		10,170		(2,357)		(3,081)	114	167
Comprehensive income										
Net earnings		(1,511)		(1,519)		—		—	_	8
Other comprehensive income (loss)		267		—		267		_	_	_
Comprehensive income		(1,244)	_	(1,519)		267		_		8
Stock issued (repurchased)		(868)		_		_		(868)	_	_
Dividends declared		(395)		(390)		_		_	_	(5)
Acquisitions and divestitures		_		_		_		—	_	_
Balances, December 31, 2022	\$	2,506	\$	8,261	\$	(2,090)	\$	(3,949)	\$ 114	\$ 170

The accompanying notes are an integral part of these Consolidated Financial Statements.

NOTES TO THE CONSOLIDATED FINANCIAL STATEMENTS

(1) SIGNIFICANT ACCOUNTING POLICIES

General Information

Whirlpool Corporation, a Delaware corporation, manufactures products in 10 countries and markets products in nearly every country around the world under brand names such as *Whirlpool, KitchenAid, Maytag, Consul, Brastemp, Amana, Bauknecht, JennAir, Indesit, InSinkErator, Yummly* and *Hotpoint**. We conduct our business through four operating segments, which we define based on geography. Whirlpool Corporation's operating and reportable segments consist of North America; Europe, Middle East and Africa ("EMEA"); Latin America and Asia.

On January 16, 2023, Whirlpool entered into a contribution agreement with Arçelik A.Ş ("Arcelik") in alignment with Whirlpool's portfolio transformation. Under the terms of the agreement, Whirlpool will contribute its European major domestic appliance business, and Arcelik will contribute its major domestic appliance, consumer electronics, air conditioning, and small domestic appliance businesses into the newly formed entity of which Whirlpool will own 25% and Arcelik 75%, subject to an adjustment mechanism based on certain financial matters. Separately, Whirlpool agreed in principle to the sale of Whirlpool's Middle East and Africa business to Arcelik. These transactions are collectively referred to as the European major domestic appliance business which was classified as held for sale in the fourth quarter of 2022. Whirlpool will retain ownership of its EMEA KitchenAid small domestic appliance business.

The transaction is expected to close in the second half of 2023 and includes Whirlpool's nine production sites located in Italy, Poland, Slovakia, and the UK, as well as Arçelik's two production facilities in Romania. For additional information, see Note 17 to the Consolidated Financial Statements.

Principles of Consolidation

The consolidated financial statements are prepared in conformity with GAAP, and include all majority-owned subsidiaries. All material intercompany transactions have been eliminated upon consolidation. We do not consolidate the financial statements of any company in which we have an ownership interest of 50% or less, unless that company is deemed to be a variable interest entity ("VIE") of which we are the primary beneficiary. VIEs are consolidated when the company is the primary beneficiary of these entities and has the ability to directly impact the activities of these entities. Our primary business purpose and involvement with VIEs is for product development and distribution.

Risks and Uncertainties

During the first quarter of 2022, Russia commenced a military invasion of Ukraine, and the ensuing conflict has created disruption in the EMEA region and around the world. While we continued experiencing some of this disruption during the quarter, the duration and severity of the effects on our business and the global economy are inherently unpredictable. We continue to closely monitor the ongoing conflict which could materially impact our financial results in the future. We have some sales and distribution operations in Ukraine, however, the revenues and net assets are not material to our EMEA operating segment and consolidated results.

On June 27, 2022, our subsidiary Whirlpool EMEA SpA entered into a share purchase agreement with Arçelik A.Ş. ("Arcelik") to sell our Russian business to Arcelik for contingent consideration. The sale of the Russian business was completed on August 31, 2022. For additional information, see Note 17 to the Consolidated Financial Statements.

Furthermore, COVID-19 and subsequent macroeconomic volatility, including supply chain disruptions, continue to impact countries across the world, and the duration and severity of the effects are currently unknown. The pandemic has impacted the Company and could materially impact our financial results in the future.

* Whirlpool ownership of the Hotpoint brand in the EMEA and Asia Pacific regions is not affiliated with the Hotpoint brand sold in the Americas.



The Consolidated Financial Statements presented herein reflect estimates and assumptions made by management at December 31, 2022 and for the twelve months ended December 31, 2022.

These estimates and assumptions affect, among other things, the Company's goodwill, long-lived asset and indefinite-lived intangible asset valuation; inventory valuation; assessment of the annual effective tax rate; valuation of deferred income taxes and income tax contingencies; and the allowance for expected credit losses and bad debt. Events and changes in circumstances arising after February 10, 2023, including those resulting from the impacts of COVID-19 as well as the ongoing conflict in Ukraine or other macroeconomic factors, will be reflected in management's estimates for future periods.

Goodwill and indefinite-lived intangible assets

We continue to monitor the significant global economic uncertainty to assess the outlook for demand for our products and the impact on our business and our overall financial performance. Our *Maytag* and *JennAir* trademarks are at risk at December 31, 2022. The goodwill in any of our reporting units or other indefinite-lived intangible assets are not presently at risk for future impairment.

The potential impact of demand disruptions, production impacts or supply constraints along with a number of other factors could negatively effect revenues for the *Maytag* and *JennAir* trademarks, but we remain committed to the strategic actions necessary to realize the long-term forecasted revenues and profitability of these trademarks.

A lack of recovery or further deterioration in market conditions, a sustained trend of weaker than expected financial performance for our *Maytag* and *JennAir* trademarks, among other factors, as a result of the COVID-19 pandemic, other macroeconomic factors or other unforeseen events could result in an impairment charge in future periods which could have a material adverse effect on our financial statements.

Income taxes

Under U.S. GAAP, the Company calculates its quarterly tax provision based on an estimated effective tax rate for the year and then adjusts this amount by certain discrete items each quarter. Potential changing and volatile macro-economic conditions could cause fluctuations in forecasted earnings before income taxes. As such, the Company's effective tax rate could be subject to volatility as forecasted earnings before income taxes are impacted by events which cannot be predicted. In addition, potential future economic deterioration brought on by the pandemic, ongoing conflict in Ukraine, and related sanctions or other factors, such as potential sales of businesses and changes in tax rates may negatively impact the realizability and/or valuation of certain deferred tax assets.

Use of Estimates

We are required to make estimates and assumptions that affect the amounts reported in the Consolidated Financial Statements and accompanying Notes. The most significant assumptions are estimates in determining the fair value of goodwill and indefinite-lived intangible assets, assets held for sale, legal contingencies, income taxes and pension and other postretirement benefits. Actual results could differ materially from those estimates.

Revenue Recognition

Revenue is recognized when performance obligations under the terms of a contract with our customers are satisfied, the sales price is determinable, and the risk and rewards of ownership are transferred. Generally the risk and rewards of ownership are transferred with the transfer of control of our products and services. For the majority of our sales, control is transferred to the customer as soon as products are shipped. For a portion of our sales, control is transferred to the customer's location. Sales are net of allowances for product returns, which are based on historical return rates and certain promotions. See Note 2 to the Consolidated Financial Statements for additional information.



Sales Incentives

The cost of sales incentives is accrued at the date at which revenue is recognized by Whirlpool as a reduction of revenue. If new incentives are added after the product has been shipped, then they are accrued at that time, also as a reduction of revenue. These accrued promotions are recognized based on the expected value amount of incentives that will be ultimately claimed by trade customers or consumers. The expected value is the sum of probability-weighted amounts in a range of possible consideration amounts. If the amount of incentives cannot be reasonably estimated, an accrued promotion liability is recognized for the maximum potential amount. See Note 2 to the Consolidated Financial Statements for additional information.

Accounts Receivable and Allowance for Expected Credit Losses

We carry accounts receivable at sales value less an allowance for expected credit losses. We estimate our expected credit losses primarily by using an aging methodology and establish customer-specific reserves for higher risk trade customers. Our expected credit losses are evaluated and controlled within each geographic region considering the unique credit risk specific to the country, marketplace and economic environment. We take into account a combination of specific customer circumstances, credit conditions, market conditions, reasonable and supportable forecasts of future economic conditions and the history of write-offs and collections in developing the reserve. We evaluate items on an individual basis when determining accounts receivable write-offs. In general, our policy is to not charge interest on trade receivables after the invoice becomes past due. A receivable is considered past due if payment has not been received within agreed upon invoice terms.

Transfers and Servicing of Financial Assets

In an effort to manage economic and geographic trade customer risk, from time to time, the Company will transfer, primarily without recourse, accounts receivable balances of certain customers to financial institutions resulting in a nominal impact recorded in interest and sundry (income) expense. These transactions are accounted for as sales of the receivables resulting in the receivables being de-recognized from the Consolidated Balance Sheets. These transfers do not require continuing involvement from the Company.

Certain arrangements include servicing of transferred receivables by Whirlpool. The amount of cash proceeds received under these arrangements was \$80 million for the twelve months ended December 31, 2022. The amount of cash proceeds received was immaterial for the twelve months ended December 31, 2021. Outstanding accounts receivable transferred under arrangements where the Company continues to service the transferred asset was \$80 million as of December 31, 2022. These amounts were not material as of December 31, 2021, respectively.

Freight and Warehousing Costs

We classify freight and warehousing costs within cost of products sold in our Consolidated Statements of Income (Loss).

Cash and Cash Equivalents

All highly liquid debt instruments purchased with an initial maturity of three months or less are considered cash equivalents. Short-term investments are primarily comprised of money market funds and highly liquid, low risk investments with initial maturities less than 90 days. See Note 11 to the Consolidated Financial Statements for additional information.



Fair Value Measurements

We measure fair value based on an exit price, representing the amount that would be received to sell an asset or paid to transfer a liability in an orderly transaction between market participants. As such, fair value is a market-based measurement that should be determined based on assumptions that market participants would use in pricing an asset or liability. As a basis for considering such assumptions, a three-tiered fair value hierarchy is established, which prioritizes the inputs used in measuring fair value as follows: (Level 1) observable inputs such as quoted prices in active markets; (Level 2) inputs, other than the quoted prices in active markets that are observable, either directly or indirectly; and (Level 3) unobservable inputs in which there is little or no market data, which require the reporting entity to develop its own assumptions. Certain investments are valued based on net asset value (NAV), which approximates fair value. Such basis is determined by referencing the respective fund's underlying assets. There are no unfunded commitments or other restrictions associated with these investments. We had Level 3 assets at December 31, 2022 and 2021 that included pension plan assets disclosed in Note 9 to the Consolidated Financial Statements. We had no Level 3 liabilities at December 31, 2022 and 2021, respectively.

We measured fair value for money market funds, available for sale investments and held-to-maturity securities using quoted market prices in active markets for identical or comparable assets. We measured fair value for derivative contracts, all of which have counterparties with high credit ratings, based on model driven valuations using significant inputs derived from observable market data. We also measured fair value for disposal groups held for sale based on the expected proceeds received from the sale. For assets measured at net asset values, we have no unfunded commitments or significant restraints. We measured fair value (non-recurring) for goodwill and other intangibles using a discounted cash flow model and a relief-from-royalty method, respectively, with inputs based on both observable and unobservable market data.

Inventories

North America and EMEA reporting segments use the FIFO method of inventory valuation. Latin America and Asia inventories are stated at average cost. Costs include materials, labor and production overhead at normal production capacity. Costs do not exceed net realizable values.

Property

Property is stated at cost, net of accumulated depreciation. For production machinery and equipment, we record depreciation based on units produced, unless units produced drop below a minimum threshold at which point depreciation is recorded using the straight-line method. For certain acquired production assets, we depreciate costs based on the straight-line method.

Property, plant and equipment with a net book value of \$822 million associated with our European major domestic appliance business has been classified as assets held for sale in the fourth quarter of 2022. Property, plant and equipment with a net book value of \$141 million associated with our Russian business has been removed as part of the deconsolidation of the Russian operations in the third quarter of 2022. For additional information, see Notes 11 and 17 to the Consolidated Financial Statements.

Property, plant and equipment and related accumulated depreciation of all divested businesses have been removed. For additional information, see Note 17 to the Consolidated Financial Statements.

Depreciation expense for property, including accelerated depreciation classified as restructuring expense in our Consolidated Statements of Income (Loss), was \$440 million, \$447 million and \$506 million in 2022, 2021 and 2020, respectively. Depreciation of our European major domestic appliance business has been suspended from December 2022 onwards due to the disposal group being classified as held for sale and measured at fair value less cost to sell.



The following table summarizes our property at December 31, 2022 and 2021:

Millions of dollars	2022	2021	Estimated Useful Life
Land	\$ 32	\$ 84	n/a
Buildings	862	1,249	10 to 50 years
Machinery and equipment	6,016	8,091	3 to 20 years
Accumulated depreciation	(4,808)	(6,619)	
Property plant and equipment, net	\$ 2,102	\$ 2,805	

We classify gains and losses associated with asset dispositions in the same line item as the underlying depreciation of the disposed asset in the Consolidated Statements of Income (Loss).

During the twelve months ended December 31, 2022, we disposed of buildings, machinery and equipment with a net book value of \$25 million, compared to \$17 million in prior year. The net gain on the disposals is \$54 million for the twelve months ended December 31, 2022 and was primarily driven by a sale-leaseback transaction. The net gain on the disposals was not material for the same period of 2021.

We record impairment losses on long-lived assets, excluding goodwill and indefinite-lived intangibles, when events and circumstances indicate the assets may be impaired and the estimated undiscounted future cash flows generated by those assets are less than their carrying amounts.

Excluding assets held for sale, there were no significant impairments recorded during 2022, 2021 and 2020, respectively. For additional information, see Notes 11 and 17 to the Consolidated Financial Statements.

Leases

We determine if an arrangement contains a lease at contract inception and determine the lease term by assuming the exercise of those renewal options that are reasonably assured. Leases with an initial term of 12 months or less are not recorded in the Consolidated Balance Sheets and we recognize lease expense for these leases on a straight-line basis over the lease term. We elect to not separate lease and non-lease components for all leases.

As the Company's lease agreements normally do not provide an implicit interest rate, we apply the Company's incremental borrowing rate based on the information available at commencement date in determining the present value of future lease payments. Relevant information used in determining the Company's incremental borrowing rate includes the duration of the lease, location of the lease, and the Company's credit risk relative to risk-free market rates.

Certain leases also include options to purchase the underlying asset at fair market value. If leased assets have leasehold improvements, typically the depreciable life of those leasehold improvements are limited by the expected lease term. Additionally, certain lease agreements include lease payment adjustments for inflation.

Goodwill and Other Intangibles

We perform our annual impairment assessment for goodwill and indefinite-lived intangible assets as of October 1st and more frequently if indicators of impairment exist. We consider qualitative factors to assess if it is more likely than not that the fair value for goodwill or indefinite-lived intangible assets is below the carrying amount. We may also elect to bypass the qualitative assessment and perform a quantitative assessment.

In conducting a qualitative assessment, the Company analyzes a variety of events or factors that may influence the fair value of the reporting unit or indefinite-lived intangible asset, including, but not limited to: macroeconomic conditions, industry and market considerations, cost factors, overall financial performance, share price and other relevant factors.

Goodwill



We have four reporting units for which we assess for impairment which also represent our operating segments and are defined as North America; Europe, Middle East and Africa; Latin America and Asia. The goodwill in any of our reporting units are not presently at risk for future impairment and a qualitative annual impairment assessment was performed in 2022. We evaluate goodwill using a qualitative assessment to determine whether it is more likely than not that the fair value of any reporting unit is less than its carrying amount, including goodwill.

When the qualitative assessment is not utilized and a quantitative test is performed, we estimate each reporting unit's fair value using the best information available to us, including market information and discounted cash flow projections, also referred to as the income approach. The income approach uses the reporting unit's projections of estimated operating results and cash flows that are discounted using a market participant discount rate based on a weighted-average cost of capital. Additionally, we validate our estimates of fair value under the income approach by comparing the values to fair value estimates using a market approach.

The goodwill impairment test compares a reporting unit's fair value to its carrying amount. If the fair value of the reporting unit exceeds its carrying amount, no impairment loss is measured. If the carrying amount of a reporting unit exceeds the reporting unit's fair value, then a goodwill impairment loss is measured at the amount by which a reporting unit's carrying amount exceeds its fair value, not to exceed the carrying amount of goodwill.

For additional information, see Notes 6 and 11 to the Consolidated Financial Statements.

Intangible Assets

We perform a quantitative assessment of other indefinite-lived intangible assets, which are primarily comprised of trademarks. We estimate the fair value of these intangible assets using the relief-from-royalty method, which primarily requires assumptions related to projected revenues from our long-range plan, assumed royalty rates that could be payable if we did not own the trademark, and a market participant discount rate based on a weighted-average cost of capital.

Other definite-life intangible assets are amortized over their useful life and are assessed for impairment when impairment indicators are present.

For additional information, see Notes 6 and 11 to the Consolidated Financial Statements.

Supply Chain Financing Arrangements

The Company has ongoing agreements globally with various third-parties to allow certain suppliers the opportunity to sell receivables due from us to participating financial institutions at the sole discretion of both the suppliers and the financial institutions.

We have no economic interest in the sale of these receivables and no direct financial relationship with the financial institutions concerning these services. Our obligations to suppliers, including amounts due and scheduled payment terms, are not impacted. All outstanding balances under these programs are recorded in accounts payable on our Consolidated Balance Sheets. At December 31, 2022, approximately \$1.1 billion have been issued to participating financial institutions of which \$368 million of the balance issued is related to our European major domestic appliance business which has been classified as held for sale in the fourth quarter of 2022. For additional information see Note 17 to the Consolidated Financial Statements. At December 31, 2021, approximately \$1.4 billion have been issued to participating financial institutions.

A downgrade in our credit rating or changes in the financial markets could limit the financial institutions' willingness to commit funds to, and participate in, the programs. We do not believe such risk would have a material impact on our working capital or cash flows.

Derivative Financial Instruments

We use derivative instruments designated as cash flow, fair value and net investment hedges to manage our exposure to the volatility in material costs, foreign currency and interest rates on certain debt instruments. Changes in the fair value of derivative assets or liabilities (i.e., gains or



losses) are recognized depending upon the type of hedging relationship and whether a hedge has been designated. For those derivative instruments that qualify for hedge accounting, we designate the hedging instrument, based upon the exposure being hedged, as a cash flow hedge, fair value hedge, or a hedge of a net investment in a foreign operation. For a derivative instrument designated as a fair value hedge, the gain or loss on the derivative is recognized in earnings immediately with the offsetting gain or loss on the hedged item. For a derivative instrument designated as a cash flow hedge, the effective portion of the derivative's gain or loss is initially reported as a component of Other Comprehensive Income (Loss) and is subsequently recognized in earnings when the hedged exposure affects earnings. For a derivative instrument designated as a hedge of a net investment in a foreign operation, the effective portion of the derivative's gain or loss is reported in Other Comprehensive Income (Loss) and is subsequently recognized in earnings when the hedged exposure affects earnings. For a derivative instrument designated as a hedge of a net investment in a foreign operation, the effective portion of the derivative's gain or loss is reported in Other Comprehensive Income (Loss) as part of the cumulative translation adjustment. Changes in fair value of derivative instruments that do not qualify for hedge accounting are recognized immediately in current net earnings. See Note 10 to the Consolidated Financial Statements for additional information about hedges and derivative financial instruments.

Foreign Currency Translation and Transactions

Foreign currency denominated assets and liabilities are translated into United States dollars at exchange rates existing at the respective balance sheet dates. Translation adjustments resulting from fluctuations in exchange rates are recorded as a separate component of Accumulated Other Comprehensive Income (Loss). The results of operations of foreign subsidiaries are translated at the average exchange rates during the respective periods. Gains and losses resulting from foreign currency transactions are included in net earnings.

Research and Development Costs

Research and development costs are charged to expense and totaled \$465 million, \$485 million and \$455 million in 2022, 2021 and 2020, respectively.

Advertising Costs

Advertising costs are charged to expense when the advertisement is first communicated and totaled \$329 million, \$345 million and \$273 million in 2022, 2021 and 2020, respectively.

Income Taxes and Indirect Tax Matters

We account for income taxes using the asset and liability method. Under this method, deferred tax assets and liabilities are recognized for the future tax consequences of temporary differences between the financial statement and tax basis of assets and liabilities using enacted rates. The effect of a change in tax rates on deferred tax assets is recognized in income in the period of the enactment date.

We recognize, primarily in other noncurrent liabilities, in the Consolidated Balance Sheets, the effects of uncertain income tax positions. Interest and penalties related to uncertain tax positions are reflected in income tax expense. We record liabilities, net of the amount, after determining it is more likely than not that the uncertain tax position will not be sustained upon examination based on its technical merits. We accrue for indirect tax contingencies when we determine that a loss is probable and the amount or range of loss is reasonably estimable.

Provision is made for taxes on undistributed earnings of foreign subsidiaries and related companies to the extent that such earnings are not deemed to be permanently invested.

See Note 15 to the Consolidated Financial Statements for additional information.

Stock Based Compensation

Stock based compensation expense is based on the grant date fair value and is expensed over the period during which an employee is required to provide service in exchange for the award (generally the vesting period). The Company's stock based compensation includes stock options, performance stock units, and restricted stock units, among other award types. The fair value of stock options are determined using the Black-Scholes option-pricing model, which incorporates assumptions regarding the risk-free interest rate, expected volatility, expected option life, expected forfeitures and dividend yield. Expected forfeitures are based on historical experience. Stock options are granted with an exercise price equal to the closing stock price on the date of grant. The fair value of restricted stock units and performance stock units is generally based on the closing market price of Whirlpool common stock on the grant date. Stock based compensation is recorded in selling, general and administrative expense on our Consolidated Statements of Income (Loss). See Note 13 to the Consolidated Financial Statements for additional information.

Acquisitions

We include the results of operations of the businesses in which we acquire a controlling financial interest in our Consolidated Financial Statements beginning as of the acquisition date. On the acquisition date, we recognize, separate from goodwill, the assets acquired, including separately identifiable intangible assets, and the liabilities assumed based on the preliminary purchase price allocation. The excess of the consideration transferred over the fair values assigned to the net identifiable assets and liabilities of the acquired business is recognized as goodwill. Transaction costs are recognized separately from the acquisition and are expensed as incurred.

We may adjust preliminary amounts recognized at the acquisition date to their subsequently determined acquisition-date fair values during the measurement period which is twelve months from acquisition date.

For additional information, see Note 17 to the Consolidated Financial Statements.

Equity Method Investments

Whirlpool holds an equity interest of 20% in Whirlpool (China) Co., Ltd. (Whirlpool China), an entity which was previously controlled by the Company. We account for the remaining interest under equity method accounting and Whirlpool China and its subsidiaries continue to supply the Company in the normal course of business. Whirlpool China was also granted a license to sell Whirlpool-branded products in China.

The following tables summarize balances and transactions with Whirlpool China and its subsidiaries during the periods presented.

Millions of dollars		Dece	mber 31, 2022	De	ecember 31, 2021
Other noncurrent assets	Carrying value of equity interest	\$	201	\$	20
Accounts payable	Outstanding amounts due	\$	75	\$	13
			Twelve Months E	nded De	cember 31,
Millions of dollars			2022		2021
Purchases from Whirlpool China		\$	376	\$	29

Purchases from Whirlpool Chir	าล

The licensing revenue and outstanding accounts receivable from Whirlpool China and its subsidiaries are not material for the periods presented.

The Company's share of the results of equity method investments and elimination of intra-entity results are included in the Equity method investment income (loss), net of tax in the Consolidated Statements of Income (Loss) and Other noncurrent assets in the Consolidated Balance Sheet.



The market value of our 20% investment in Whirlpool China, based on the quoted market price, is \$151 million as of December 31, 2022. Management has concluded that there are no indicators for an other-than-temporary impairment.

For additional information, see Note 17 to the Consolidated Financial Statements.

Related Party Transaction

In 2018, Whirlpool of India Limited ("Whirlpool India"), a majority-owned subsidiary of Whirlpool Corporation, acquired a 49% equity interest in Elica PB India for \$22 million. On September 27, 2021, Whirlpool India entered into a share purchase agreement to acquire an additional 38% equity interest in Elica PB India for \$57 million, which resulted in a controlling equity ownership of 87%. Following the closing of the transaction on September 29, 2021, Elica PB India is consolidated in Whirlpool Corporation's financial statements and is reported within our Asia reportable segment. The transaction resulted in a gain of approximately \$42 million on the Company's previously held equity interest. This gain was recorded within Interest and sundry (income) expense during the third quarter of 2021.

Goodwill of \$100 million, which is not deductible for tax purposes, arose from this transaction and is allocated to the Asia reportable segment. The allocation has been made on the basis that the anticipated synergies identified will primarily benefit this reportable segment.

Elica PB India is a VIE for which the Company is the primary beneficiary. The carrying amount of customer relationships, which are included in Other intangible assets, net of accumulated amortization, amounts to \$31 million as of December 31, 2022. Other assets or liabilities of Elica PB India are not material to the Consolidated Financial Statements of the Company.

Both Whirlpool India and the non-controlling interest shareholders retain an option for Whirlpool India to purchase the remaining equity interest in Elica PB India for fair value, which could be material to the financial statements of the Company, depending on the performance of the business.

Adoption of New Accounting Standards

We adopted the following standards for the year ended December 31, 2022 which did not have a material impact on our Consolidated Financial Statements:

Standard		Effective Date
2020-04	Reference Rate Reform (Topic 848) - Facilitation of the Effects of Reference Rate Reform on Financial Reporting	March 12, 2020 to December 31, 2022
2021-01	Reference Rate Reform (Topic 848) - Scope	January 7, 2021 to December 31, 2022
2021-10	Government Assistance (Topic 832) - Disclosures by Business Entities about Government Assistance	January 1, 2022
2022-06	Reference Rate Reform (Topic 848) - Deferral of the Sunset Date of Topic 848	December 21, 2022 to December 31, 2024

All other issued and not yet effective accounting standards are not relevant to the Company.

(2) **REVENUE RECOGNITION**

Revenue from Contracts with Customers

In accordance with Topic 606, revenue is recognized when performance obligations under the terms of a contract with our customer are satisfied; generally this occurs with the transfer of control of our products or services. Revenue is measured as the amount of consideration we expect to receive in exchange for transferring products or providing services. Certain customers may receive cash and/or non-cash incentives, which are accounted for as variable consideration. To achieve the core principle, the Company applies the following five steps:



1. Identify the contract with a customer

A contract with a customer exists when (i) the Company enters into an agreement with a customer that defines each party's rights regarding the products or services to be transferred and identifies the payment terms related to these products or services, (ii) both parties to the contract are committed to perform their respective obligations, (iii) the contract has commercial substance, and (iv) the Company determines that collection of substantially all consideration for products or services that are transferred is probable based on the customer's intent and ability to pay the promised consideration. The Company applies judgment in determining the customer's ability and intention to pay, which is based on a variety of factors including the customer's payment history or, in the case of a new customer, published credit and financial information pertaining to the customer.

2. Identify the performance obligations in the contract

Performance obligations promised in a contract are identified based on the products or services that will be transferred to the customer that are both capable of being distinct, whereby the customer can benefit from the product or service either on its own or together with other resources that are readily available from third parties or from the Company, and are distinct in the context of the contract, whereby the transfer of the products or services is separately identifiable from other promises in the contract. To the extent a contract includes multiple promised products or services, the Company must apply judgment to determine whether promised products or services are capable of being distinct and distinct in the context. If these criteria are not met, the promised products or services are accounted for as a combined performance obligation. The Company has elected to account for shipping and handling activities as a fulfillment cost as permitted by the standard.

3. Determine the transaction price

The transaction price is determined based on the consideration to which the Company will be entitled in exchange for transferring products or services to the customer. To the extent the transaction price is variable, revenue is recognized at an amount equal to the consideration to which the Company expects to be entitled. This estimate includes customer sales incentives which are accounted for as a reduction to revenue and estimated primarily using the expected value method. Determining the transaction price requires significant judgment, which is discussed by revenue category in further detail below.

In practice, we do not offer extended payment terms beyond one year to customers. As such, we do not adjust our consideration for financing arrangements.

4. Allocate the transaction price to performance obligations in the contract

If the contract contains a single performance obligation, the entire transaction price is allocated to the single performance obligation. Contracts that contain multiple performance obligations require an allocation of the transaction price to each performance obligation based on a relative standalone selling price basis unless a portion of the variable consideration related to the contract is allocated entirely to a performance obligation. The Company determines standalone selling price based on the price at which the performance obligation is sold separately.

5. Recognize revenue when or as the Company satisfies a performance obligation

The Company generally satisfies performance obligations at a point in time. Revenue is recognized based on the transaction price at the time the related performance obligation is satisfied by transferring a promised product or service to a customer. The impact to revenue related to prior period performance obligations is less than 1% of global consolidated revenues for the twelve months ended December 31, 2022, 2021 and 2020, respectively.

Disaggregation of Revenue

The following table presents our disaggregated revenues by revenue source. We sell products within all major product categories in each operating segment. For additional information on the



disaggregated revenues by geographical regions, see Note 16 to the Consolidated Financial Statements.

	Twelve Months Ended						
Millions of dollars	2022		2021		2020		
Major product categories:							
Laundry	\$ 5,133	\$	6,122	\$	5,675		
Refrigeration	6,248		6,677		6,058		
Cooking	5,056		5,639		4,782		
Dishwashing	1,822		1,890		1,605		
Total major product category net sales	\$ 18,259	\$	20,327	\$	18,120		
Spare parts and warranties	923		1,187		913		
Other	542		470		423		
Total net sales	\$ 19,724	\$	21,985	\$	19,456		

Major Product Category Sales

Whirlpool Corporation manufactures and markets a full line of home appliances and related products and services. Our major product categories include the following: refrigeration, laundry, cooking, and dishwashing. The refrigeration product category includes refrigerators, freezers, ice makers and refrigerator water filters. The laundry product category includes laundry appliances, commercial laundry products and related laundry accessories. The cooking category includes cooking appliances and other small domestic appliances. The dishwashing product category includes dishwasher appliances and related accessories.

For product sales, we transfer control and recognize a sale when we ship the product from our manufacturing facility to our customer or when the customer receives the product based upon agreed shipping terms. Each unit sold is considered an independent, unbundled performance obligation. We do not have any additional performance obligations other than product sales that are material in the context of the contract. The amount of consideration we receive and revenue we recognize varies due to sales incentives and returns we offer to our customers. When we give our customers the right to return eligible products, we reduce revenue for our estimate of the expected returns which is primarily based on an analysis of historical experience.

Spare Parts & Warranties

Spare parts are primarily sold to parts distributors and retailers, with a small number of sales to end consumers. For spare part sales, we transfer control and recognize a sale when we ship the product to our customer or when the customer receives product based upon agreed shipping terms. Each unit sold is considered an independent, unbundled performance obligation. We do not have any additional performance obligations other than spare part sales that are material in the context of the contract. The amount of consideration we receive and revenue we recognize varies due to sales incentives and returns we offer to our customers. When we give our customers the right to return eligible products, we reduce revenue for our estimate of the expected returns which is primarily based on an analysis of historical experience.

Warranties are classified as either assurance type or service type warranties. A warranty is considered an assurance type warranty if it provides the consumer with assurance that the product will function as intended. A warranty that goes above and beyond ensuring basic functionality is considered a service type warranty. The Company offers certain limited warranties that are assurance type warranties and extended service arrangements that are service type warranties. Assurance type warranties are not accounted for as separate performance obligations under the revenue model. If a service type warranty is sold with a product or separately, revenue is recognized over the life of the warranty. The Company evaluates warranty offerings in comparison to industry standards and market expectations to determine appropriate warranty classification. Industry standards and market expectations are determined by jurisdictional laws, competitor offerings and customer expectations. Market expectations and industry standards can vary based on product type and geography. The Company primarily offers assurance type warranties.



NOTES TO THE CONSOLIDATED FINANCIAL STATEMENTS - (CONTINUED)

Whirlpool sells certain extended service arrangements separately from the sale of products. Whirlpool acts as a sales agent under some of these arrangements whereby the Company receives a fee that is recognized as revenue upon the sale of the extended service arrangement. The Company is also the principal for certain extended service arrangements. Revenue related to these arrangements is recognized ratably over the contract term.

Other Revenue

Other revenue sources include primarily the revenues from the newly acquired InSinkErator business, subscription arrangements and licenses as described below.

InSinkErator revenues consist primarily of food waste disposers and instant hot water dispensers. We transfer control and recognize a sale when we ship the product from our manufacturing facility to our customer or when the customer receives the product based upon agreed shipping terms, in a similar manner as our major product category sales.

The Company has a water subscription business in our Latin America segment which provides the consumer with a water filtration system that is delivered to the consumer's home. Our water subscription contracts represent a performance obligation that is satisfied over time and revenue is recognized as the performance obligation is completed. The installation and maintenance of the water filtration system are not distinct services in the context of the contract (i.e. the customer views all activities associated with the arrangement as one singular value proposition). The contract term is generally less than one year for these arrangements and revenue is recognized based on the monthly invoiced amount which directly corresponds to the value of our performance completed to date.

We license our brands in arrangements that do not include other performance obligations. Whirlpool licensing provides a right of access to the Company's intellectual property throughout the license period. Whirlpool recognizes licensing revenue over the life of the license contract as the underlying sale or usage occurs. As a result, we recognize revenue for these contracts at the amount which directly corresponds to the value provided to the customer.

Costs to Obtain or Fulfill a Contract

We do not capitalize costs to obtain a contract because a nominal number of contracts have terms that extend beyond one year. The Company does not have a significant amount of capitalized costs related to fulfillment.

Sales Tax and Indirect Taxes

The Company is subject to certain indirect taxes in certain jurisdictions including but not limited to sales tax, value added tax, excise tax and other taxes we collect concurrent with revenue-producing activities that are excluded from the transaction price, and therefore, excluded from revenue.

Allowance for Expected Credit Losses and Bad Debt Expense

We estimate our expected credit losses primarily by using an aging methodology and establish customer-specific reserves for higher risk trade customers. Our expected credit losses are evaluated and controlled within each geographic region considering the unique credit risk specific to the country, marketplace and economic environment. We take into account past events, current conditions and reasonable and supportable forecasts in developing the reserve.



NOTES TO THE CONSOLIDATED FINANCIAL STATEMENTS - (CONTINUED)

The following table summarizes our allowance for doubtful accounts by operating segment for the twelve months ended December 31, 2022.

Millions of dollars		arged to Irnings Wri	te-offs Foreign	Currency	Other ⁽¹⁾ Decemb	er 31, 2022
Accounts receivable allowance						
North America	\$ 7 \$	(1) \$	— \$	— \$	— \$	6
EMEA	45	5	(1)	—	(47)	2
Latin America	43	2	(8)	1	-	38
Asia	 3	1	—	(1)	_	3
	\$ 98 \$	7\$	(9) \$	— \$	(47) \$	49
Financing receivable allowance						
Latin America	\$ 25 \$	— \$	— \$	2\$	— \$	27
	\$ 25 \$	— \$	— \$	2\$	— \$	27
Consolidated	\$ 123 \$	7\$	(9) \$	2\$	(47) \$	76

(1) Accounts receivable allowance of our Russian operations has been removed as part of the deconsolidation of the Russian operations in the third quarter of 2022. Additionally, accounts receivable allowance of our European major domestic appliance business has been transferred to assets held for sale in the fourth quarter of 2022. For additional information, see Note 17 to the Consolidated Financial Statements.

We recorded an immaterial amount of bad debt expense for the years ended December 31, 2022, 2021 and 2020, respectively.

(3) LEASES

Leases

We lease certain manufacturing facilities, warehouses/distribution centers, office space, land, vehicles, and equipment. At lease inception, we determine the lease term by assuming the exercise of those renewal options that are reasonably assured. Leases with an initial term of 12 months or less are not recorded in the Consolidated Balance Sheets and we recognize lease expense for these leases on a straight-line basis over the lease term. The Company had operating lease costs of approximately \$218 million, \$234 million and \$236 million for the years ended December 31, 2022, 2021 and 2020, respectively.

Non-cancellable operating lease commitments that had not yet commenced were \$69 million and \$69 million for the periods ended December 31, 2022 and December 31, 2021, respectively. These operating leases are expected to commence before the end of fiscal year 2023 with lease terms of up to 10 years.

At December 31, 2022 and 2021, we have no material leases classified as financing leases. We have approximately \$889 million of non-cancellable operating lease commitments, excluding variable consideration at December 31, 2022 and \$1.1 billion at December 31, 2021. The undiscounted annual future minimum lease payments are summarized by year in the table below and it excludes lease payments beyond 2023 related to our European major domestic appliance business classified as held for sale.

Maturity of Lease Liabilities	Ope	erating Leases in millions)
2023	\$	201
2024		139
2025		107
2026		98
2027		84
Thereafter		260
Total lease payments	\$	889
Less: interest		137
Present value of lease liabilities		752

The long-term portion of the lease liabilities included in the amounts above is \$584 million as of December 31, 2022. The remainder of our lease liabilities are included in other current liabilities in the Consolidated Balance Sheets.

At December 31, 2022 and December 31, 2021, the weighted average remaining lease term and weighted average discount rate for operating leases was 7 years and 5%, respectively.

During the year ended December 31, 2022 the cash paid for amounts included in the measurement of the liabilities and the operating cash flows was \$219 million. The right of use assets obtained in exchange for new liabilities was \$79 million for the year ended December 31, 2022.

During the year ended December 31, 2021 the cash paid for amounts included in the measurement of the liabilities and the operating cash flows was \$233 million. The right of use assets obtained in exchange for new liabilities was \$179 million partially offset by \$40 million in terminations for the year ended December 31, 2021.

As the Company's lease agreements normally do not provide an implicit interest rate, we apply the Company's incremental borrowing rate based on the information available at commencement date in determining the present value of future lease payments. Relevant information used in determining the Company's incremental borrowing rate includes the duration of the lease, location of the lease, and the Company's credit risk relative to risk-free market rates.



Many of our leases include renewal options that can extend the lease term. The execution of those renewal options is at our sole discretion and reflected in the lease term when they are reasonably certain to be exercised.

Certain leases also include options to purchase the underlying asset at fair market value. If leased assets have leasehold improvements, typically the depreciable life of those leasehold improvements are limited by the expected lease term. Additionally, certain lease agreements include lease payment adjustments for inflation.

Our lease agreements do not contain any material residual value guarantees or material restrictive covenants, except for synthetic leases (see Synthetic lease arrangements).

We rent or sublease certain real estate to third parties. Our sublease portfolio primarily consists of operating leases within our warehouses, resulting in a nominal amount of sublease income for the years ended December 31, 2022, 2021 and 2020, respectively.

Sale-leaseback transactions

In the first quarter of 2022, the Company sold and leased back a group of non-core properties for net proceeds of approximately \$52 million. The initial total annual rent for the properties is approximately \$2 million per year over an initial 15 year lease term and is subject to annual rent increases. Under the terms of the lease agreement, the Company is responsible for all taxes, insurance and utilities and is required to adequately maintain the properties for the lease term. The Company has two sequential 5-year renewal options.

The transaction met the requirements for sale-leaseback accounting. Accordingly, the Company recorded the sale of the properties, which resulted in a gain of approximately \$44 million (\$36 million, net of tax) recorded in selling, general and administrative expense in the Consolidated Statements of Comprehensive Income (Loss) for the twelve months ended December 31, 2022. The related land and buildings were removed from property, plant and equipment, net and the appropriate right-of-use asset and lease liabilities of approximately \$32 million were recorded in the Consolidated Balance Sheets at the time of the transaction in the first quarter of 2022.

There were no material sale-leaseback transactions in 2021. In the fourth quarter of 2020, the Company sold and leased back a group of non-core properties for net proceeds of approximately \$139 million. The initial total annual rent for the properties is approximately \$10 million per year over an initial 14 year lease term and is subject to annual rent increases. Under the terms of the lease agreement, the Company is responsible for all taxes, insurance and utilities and is required to adequately maintain the properties for the lease term. The Company has four sequential five-year renewal options.

The transaction met the requirements for sale-leaseback accounting. Accordingly, the Company recorded the sale of the properties, which resulted in a gain of approximately \$113 million (\$89 million, net of tax) recorded in cost of products sold (\$74 million) and selling, general and administrative expense (\$39 million) in the Consolidated Statements of Income (Loss) for the twelve months ended December 31, 2020. The related land and buildings were removed from property, plant and equipment, net and the appropriate right-of-use asset and lease liabilities of approximately \$128 million were recorded in the Consolidated Balance Sheets at the time of the transaction in the fourth quarter of 2020.

Synthetic lease arrangements

We have a number of synthetic lease arrangements with financial institutions for non-core properties. The leases contain provisions for options to purchase, extend the original term for additional periods or return the property. As of December 31, 2022, these arrangements include residual value guarantees of up to approximately \$334 million that could potentially come due in future periods. We do not believe it is probable that any material amounts will be owed under these guarantees. Therefore, no material amounts related to the residual value guarantees are included in the lease payments used to measure the right-of-use assets and lease liabilities. The residual value guarantee amounted to \$264 million as of December 31, 2021.



The majority of these leases are classified as operating leases. We have assessed the reasonable certainty of these provisions to determine the appropriate lease term. The leases were measured using our incremental borrowing rate and are included in our right of use assets and lease liabilities in the Consolidated Balance Sheets. Rental payments are calculated at the applicable reference rate plus a margin. The impact to the Consolidated Balance Sheets and Consolidated Statements of Income (Loss) is nominal.

(4) CASH, CASH EQUIVALENTS AND RESTRICTED CASH

The following table provides a reconciliation of cash, cash equivalents and restricted cash as reported within our Consolidated Statements of Cash Flows:

	December 31,				
Millions of dollars		2022		2021	2020
Cash and cash equivalents as presented in our Consolidated Balance Sheets	\$	1,958	\$	3,044	\$ 2,924
Restricted cash included in prepaid and other current assets		_		_	10
Cash, cash equivalents and restricted cash as presented in our Consolidated Statements of Cash					
Flows	\$	1,958	\$	3,044	\$ 2,934

(5) INVENTORIES

The following table summarizes our inventories at December 31, 2022 and 2021:

Finished products \$		
	1,580	\$ 1,958
Raw materials and work in process	509	759
Total inventories (1) \$	2,089	\$ 2,717

⁽¹⁾ \$650 million of inventories of the European major appliance business has been classified as assets held for sale. For additional information, see Note 17 to the Consolidated Financial Statements.



(6) GOODWILL AND OTHER INTANGIBLES

Goodwill

The following table summarizes goodwill attributable to our reporting units for the periods presented:

Millions of dollars	North America	EMEA	Latin America	Asia	Total Whirlpool
Ending balance December 31, 2020	\$ 1,695	\$ 329	\$ 34	\$ 438	\$ 2,496
Currency translation adjustment	_	(22)	(1)	3	(20)
Divestitures and acquisitions (1)	\$ _	\$ (11)	\$ _	\$ 20	\$ 9
Ending balance December 31, 2021	\$ 1,695	\$ 296	\$ 33	\$ 461	\$ 2,485
Currency translation adjustment	(3)	(18)	_	(9)	(30)
Divestitures and acquisitions ⁽²⁾	1,137	_	_	_	1,137
Impairment ⁽³⁾	\$ _	\$ (278)	\$ _	\$ _	\$ (278)
Ending balance December 31, 2022	\$ 2,829	\$ _	\$ 33	\$ 452	\$ 3,314

(1) The net change in goodwill in 2021 is due to the divestiture of Turkey manufacturing entity, deconsolidation of Whirlpool China and consolidation of Elica PB India. For additional information, see Notes 1 and 17 to the Consolidated Financial Statements.

(2) Increase in goodwill is related to the purchase of InSinkErator business. For additional information, see Note 17 to the Consolidated Financial Statements.

(3) Full impairment of EMEA goodwill recorded in the second quarter of 2022. For additional information, See Note 11 to the Consolidated Financial Statements.

Interim impairment assessment

In connection with the preparation of our Consolidated Condensed Financial Statements for three months ended June 30, 2022, we identified indicators of goodwill impairment for our EMEA reporting unit, which required us to complete an interim impairment assessment. The primary indicators of impairment were the adverse impacts from the continuation of the Russia and Ukraine conflict, including the impact on demand, the divestiture of our Russian operations and other ongoing adverse macroeconomic impacts such as raw material inflation, supply chain disruption and unfavorable demand. As a result of these factors, the operating results for the three-months ended June 30, 2022 were significantly lower than expected and our expectations of attaining our long term plans for the region were delayed.

In performing our quantitative assessment of goodwill, we estimated the reporting unit's fair value under an income approach using a discounted cash flow model. The income approach used the reporting unit's projections of estimated operating results and cash flows that were discounted using a market participant discount rate based on the weighted-average cost of capital. The main assumptions supporting the cash flow projections include revenue growth, EBIT margins and the discount rate. The financial projections reflect management's best estimate of economic and market conditions over the projected period including forecasted revenue growth, EBIT margins, tax rate, capital expenditures, depreciation and amortization, changes in working capital requirements and the terminal growth rate.

Based on our interim quantitative impairment assessment as of June 30, 2022, the carrying value of the EMEA reporting unit exceeded its fair value and we recorded a goodwill impairment charge for the full amount of the goodwill's carrying value of \$278 million during the second quarter of 2022.

For additional information, see Note 11 to the Consolidated Financial Statements.

Annual impairment assessment

We completed our annual test for goodwill as of October 1, 2022. The Company performed a qualitative assessment for all our reporting units and determined no impairment was indicated, other than the amounts recorded during the second quarter of 2022.



For the annual impairment test for goodwill as of October 1, 2021, the Company elected to bypass the qualitative assessment and perform a quantitative assessment to evaluate goodwill for all our reporting units. Based on the quantitative assessment we determined there was no impairment of goodwill.

Other Intangible Assets

The following table summarizes other intangible assets for the period presented:

	 December 31, 2022						December 31, 2021						
Millions of dollars	Gross Carrying Accumulated Amount Amortization		Gross Carrying Net Amount		Accumulated Amortization			Net					
Other intangible assets, finite lives:													
Customer relationships (1)	\$ 668	\$	(287)	\$	381	\$	443	\$	(334)	\$	109		
Patents and other (2)	116		(113)		3		191		(188)		3		
Total other intangible assets, finite lives	\$ 784	\$	(400)	\$	384	\$	634	\$	(522)	\$	112		
Trademarks, indefinite lives (3)(4)(5)	2,780		_		2,780		1,869		_		1,869		
Total other intangible assets	\$ 3,564	\$	(400)	\$	3,164	\$	2,503	\$	(522)	\$	1,981		

(1) Customer relationships have an estimated useful life of 5 to 19 years. Includes \$327 million of customer relationships, net of accumulated amortization, acquired as part of InSinkErator acquisition.

⁽²⁾ Patents and other intangibles have an estimated useful life of 3 to 43 years.

(3) Impairment loss of \$70 million and \$36 million was recorded for Indesit and Hotpoint* trademarks, respectively, in the second quarter of 2022. In the fourth quarter of 2022, the remaining carrying value of \$225 million for these trademarks was classified as held for sale.

(4) Trademarks valued at \$1.3 billion were acquired as part of the InSinkErator acquisition. For additional information, see Notes 11 and 17 to the Consolidated Financial Statements.

⁽⁵⁾ Includes *Maytag* and *JennAir* trademarks with carrying values of \$1,021 million and \$304 million, respectively.

Interim impairment assessment

Similarly to the review of EMEA reporting unit, and in connection with the preparation of our Consolidated Condensed Financial Statements for three months ended June 30, 2022, we identified indicators of impairment associated with other intangible assets in our EMEA reporting unit, which required us to complete an interim impairment assessment. The primary indicators of impairment were the same as those identified for EMEA reporting unit and resulted in the actual revenues for the three-months ended June 30, 2022 being significantly lower than forecasted for *Indesit* and *Hotpoint** trademarks.

In performing our quantitative assessment of other intangible assets, primarily trademarks, we estimate the fair value using the relief-from-royalty method which requires assumptions related to projected revenues from our long-range plans; assumed royalty rates that could be payable if we did not own the trademark; and a discount rate using a market-based weighted-average cost of capital. Based on our interim quantitative impairment assessment as of June 30, 2022, the carrying value of certain other intangible assets, including *Indesit* and *Hotpoint**, exceeded their fair value, and we recorded an impairment charge of \$106 million during the second quarter of 2022. See Note 11 to the Consolidated Financial Statements for additional information.

The estimates of future cash flows used in determining the fair value of goodwill and intangible assets involve significant management judgment and are based upon assumptions about expected future operating performance, economic conditions, market conditions and cost of capital. Inherent in estimating the future cash flows are uncertainties beyond our control, such as changes in capital markets. The actual cash flows could differ materially from management's estimates due to changes in business conditions, operating performance and economic conditions.

* Whirlpool ownership of the Hotpoint brand in the EMEA and Asia Pacific regions is not affiliated with the Hotpoint brand sold in the Americas.



NOTES TO THE CONSOLIDATED FINANCIAL STATEMENTS - (CONTINUED)

Annual impairment assessment

We completed our annual impairment assessment for other intangible assets as of October 1, 2022. The Company elected to bypass the qualitative assessment and perform a quantitative assessment to evaluate certain indefinite-life intangible assets. Based on the results of the quantitative annual assessment, we determined there was no further impairment of the carrying values of intangible assets, other than the amounts recorded during the second quarter of 2022.

In the fourth quarter of 2022, and in connection with the classification of our European major domestic appliance business to held for sale, we recorded a loss of \$1,521 million for the write-down of the disposal group to its estimated fair value of \$139 million. The loss from the transaction includes the remaining carrying values of *Hotpoint** and *Indesit* trademarks for \$92 million and \$133 million, respectively, and write-down of other intangible assets of \$54 million. See Note 11 and 17 to the Consolidated Financial Statements for additional information.

We completed our annual impairment assessment for other intangible assets as of October 1, 2021. The Company elected to bypass the qualitative assessment and perform a quantitative assessment to evaluate certain indefinite-lived intangible assets. Based on the results of the quantitative assessment, we determined there was no impairment of intangible assets. See Note 11 to the Consolidated Financial Statements for additional information.

Amortization expense was \$35 million, \$47 million and \$62 million for the years ended December 31, 2022, 2021 and 2020, respectively.

The following table summarizes our future estimated amortization expense by year. Amortization expense related to intangible assets transferred to held for sale of our European major appliance business are excluded beyond 2023.

Millions of dollars	
2023	43
2024	27
2025	24
2026	24
2024 2025 2026 2027	24

* Whirlpool ownership of the Hotpoint brand in the EMEA and Asia Pacific regions is not affiliated with the Hotpoint brand sold in the Americas.

(7) FINANCING ARRANGEMENTS

Long-Term Debt

The following table summarizes our long-term debt at December 31, 2022 and 2021:

Millions of dollars	2022	2021
Senior Note - 4.70%, maturing 2022	\$ — \$	300
Senior Note - 3.70%, maturing 2023	250	250
Senior Note - 4.00%, maturing 2024	300	300
Term Loan - SOFR + 85bps, maturing 2024	1,000	
Term Loan - SOFR +110bps, maturing 2025	1,500	—
Senior Note - 3.70%, maturing 2025	350	350
Senior Note - 1.25%, maturing 2026 ⁽¹⁾	532	566
Senior Note - 1.10%, maturing 2027 ⁽¹⁾	638	679
Senior Note - 0.50%, maturing 2028 ⁽¹⁾	533	566
Senior Note - 4.75%, maturing 2029	695	694
Senior Note - 2.40%, maturing 2031	300	300
Senior Note - 4.70%, maturing 2032	297	_
Senior Note - 5.15%, maturing 2043	249	249
Senior Note - 4.50%, maturing 2046	497	497
Senior Note - 4.60%, maturing 2050	493	493
Other, net	(23)	(17)
	\$ 7,611 \$	5,227
Less current maturities	248	298
Total long-term debt	\$ 7,363 \$	4,929

(1) Euro denominated debt reflects impact of currency

For outstanding notes issued by our wholly-owned subsidiaries the debt is fully and unconditionally guaranteed by the Company.

The following table summarizes the contractual maturities of our long-term debt, including current maturities, at December 31, 2022:

Millions of dollars	
2023	248
2024	1,297
2025	1,847
2026	529
2027	636
Thereafter	3,054
Long-term debt, including current maturities	7,611

Term Loan Agreement

On September 23, 2022, the Company entered into a Term Loan Agreement by and among the Company, Sumitomo Mitsui Banking Corporation ("SMBC"), as Administrative Agent and Syndication Agent and as lender, and certain other financial institutions as lenders. SMBC, BNP Paribas, ING Bank N.V., Dublin Branch, Mizuho Bank, Ltd., and Societe Generale acted as Joint Lead Arrangers and Syndication Agents; The Bank of Nova Scotia and Bank of China, Chicago Branch acted as Documentation Agents; and SMBC acted as Sole Bookrunner for the Term Loan Agreement. The Term Loan Agreement provides for an aggregate lender commitment of \$2.5 billion. The Company utilized proceeds from the term loan facility on a delayed draw basis to fund a majority of the \$3.0 billion purchase price consideration for the Company's acquisition from Emerson Corporation ("Emerson") of Emerson's InSinkErator business, as set forth in the Asset and Stock Purchase Agreement between Whirlpool and Emerson dated as of August 7, 2022 (the "Acquisition Agreement").

The term loan facility is divided into two tranches: a \$1 billion tranche with a maturity date 18 months following the date that funds were borrowed (October 31, 2022), and a \$1.5 billion tranche with a maturity date three years following the date that funds were borrowed.

The interest and fee rates payable with respect to the term loan facility based on the Company's current debt rating are as follows: (1) the spread over secured overnight financing rate ("SOFR") for the 18-month tranche is 0.75%; (2) the spread over SOFR for the three-year tranche is 1.00%; (3) the spread over prime for both tranches is zero; and (4) the ticking fee for both tranches is 0.10%, as of the date hereof.

The Term Loan Agreement contains customary covenants and warranties including, among other things, a rolling twelve month interest coverage ratio required to be greater than or equal to 3.0 to 1.0 for each fiscal quarter. In addition, the covenants limit the Company's ability to (or to permit any subsidiaries to), subject to various exceptions and limitations: (i) merge with other companies; (ii) create liens on its property; and (iii) incur debt at the subsidiary level. We were in compliance with our interest coverage ratio under the term loan agreement as of December 31, 2022.

The outstanding amount for this term loan agreement at December 31, 2022 was \$2.5 billion.

Debt Offering

On May 4, 2022, the Company completed its offering of \$300 million in principal amount of 4.7% Senior Notes due 2032 (the "2032 Notes"), in a public offering pursuant to a registration statement on Form S-3 (File No. 333-255372). The 2032 Notes were issued under an indenture (the "Indenture"), dated March 20, 2000, between the Company, as issuer, and U.S. Bank National Association (as successor to Citibank, N.A.), as trustee. The sale of the 2032 Notes was made pursuant to the terms of an Underwriting Agreement, dated May 2, 2022 (the "Underwriting Agreement"), among the Company, as issuer, and BNP Paribas Securities Corp., Citigroup Global Markets Inc., Goldman Sachs & Co. LLC, Mizuho Securities USA LLC and Wells Fargo Securities, LLC, as representatives of the several underwriters in connection with the offering and sales of the 2032 Notes. The 2032 Notes contain covenants that limit the Company's ability to incur certain liens or enter into certain sale and lease-back transactions. In addition, if we experience a specific kind of change of control, we are required to make an offer to purchase all of the notes at a purchase price of 101% of the principal amount thereof, plus accrued and unpaid interest. The Company used the net proceeds from the sale of the 2032 Notes to redeem \$300 million aggregate principal amount of 4.7% Notes which were paid on June 1, 2022.

On April 29, 2021, the Company completed its inaugural Sustainability Bond offering of \$300 million in principal amount of 2.4% Senior Notes due 2031 (the "2031 Notes"), in a public offering pursuant to a registration statement on Form S-3 (File No. 333-255372). The 2031 Notes were issued under the Indenture. The sale of the 2031 Notes was made pursuant to the terms of an Underwriting Agreement, dated April 26, 2021, among the Company, as issuer, and BNP Paribas Securities Corp., BofA Securities, Inc., J.P. Morgan Securities LLC, and Wells Fargo Securities, LLC, as representatives of the several underwriters in connection with the offering and sales of the 2031 Notes. The 2031 Notes contain covenants that limit the Company's ability to incur certain liens or enter into certain sale and lease-back transactions. In addition, if we experience a specific kind of change of control,



we are required to make an offer to purchase all of the notes at a purchase price of 101% of the principal amount thereof, plus accrued and unpaid interest. The Company used the net proceeds from the sale of the 2031 Notes to redeem \$300 million aggregate principal amount of 4.85% senior notes which was paid June 15, 2021. Consistent with the Company's Sustainability Bond Framework, the Company allocated an amount equal to the net proceeds from the sale of the 2031 Notes to fund one or more new or existing environmental and social Eligible Projects, as defined in the Company's prospectus supplement dated April 26, 2021.

Credit Facilities

On May 3, 2022, the Company entered into a Fifth Amended and Restated Long-Term Credit Agreement (the "Amended Long-Term Facility") by and among the Company, certain other borrowers, the lenders referred to therein, JPMorgan Chase Bank, N.A. as Administrative Agent, and Citibank, N.A., as Syndication Agent. BNP Paribas, Mizuho Bank, Ltd. and Wells Fargo Bank, National Association acted as Documentation Agents. JPMorgan Chase Bank, N.A., BNP Paribas Securities Corp., Citibank, N.A., Mizuho Bank, Ltd. and Wells Fargo Securities, LLC acted as Joint Lead Arrangers and Joint Bookrunners for the Amended Long-Term Facility. Consistent with the Company's prior credit agreement, the Amended Long-Term Facility provides an aggregate borrowing capacity of \$3.5 billion.

The interest rate payable with respect to the Amended Long-Term Facility reflect a decrease of 0.125% in the interest rate margin from the Company's prior credit facility, and is based on the Company's current debt rating, Term SOFR + 1.00% interest rate margin per annum (with a 0.10% SOFR spread adjustment) or the Alternate Base Rate + 0.00% per annum, at the Company's election.

The Amended Long-Term Facility contains customary covenants and warranties, such as, among other things, a rolling four quarter interest coverage ratio required to be greater than or equal to 3.0 as of the end of each fiscal quarter. The Amended Long-Term Facility removes the second financial covenant, a debt-to-capitalization ratio, that was in the Company's prior credit agreement. The Amended Long-Term Facility also includes limitations on the Company's ability to (or to permit any subsidiaries to), subject to various exceptions and limitations: (i) merge with other companies; (ii) create liens on its property; and (iii) incur debt at the subsidiary level. Many of the lenders have in the past performed, and may in the future from time to time perform, investment banking, financial advisory, lending and/or commercial banking services, or other services for Whirlpool Corporation and its subsidiaries, for which they have received, and may in the future receive, customary compensation and expense reimbursement. We were in compliance with our interest coverage ratio under the revolving credit facility as of December 31, 2022.

In addition to the committed \$3.5 billion Amended Long-Term Facility and the committed \$2.5 billion term loan, we have committed credit facilities in Brazil and India which provide borrowings up to approximately \$204 million at December 31, 2022 and \$193 million at December 31, 2021, based on exchange rates then in effect, respectively. These committed credit facilities have maturities that run through 2024.

We had \$2.5 billion drawn on the committed credit facilities at December 31, 2022. We had no borrowings outstanding under the committed credit facilities at December 31, 2021.

Notes Payable

Notes payable, which consist of short-term borrowings payable to banks or commercial paper, are generally used to fund working capital requirements. The fair value of our notes payable approximates the carrying amount due to the short maturity of these obligations.



The following table summarizes the carrying value of notes payable at December 31, 2022 and 2021, respectively.

Millions of dollars	20:	22	2021
Short-term borrowings to banks		4	10
Total notes payable	\$	4	\$ 10

(8) COMMITMENTS AND CONTINGENCIES

OTHER MATTERS

Embraco Antitrust Matters

Beginning in February 2009, our former Embraco compressor business headquartered in Brazil ("Embraco") was notified of antitrust investigations of the global compressor industry by government authorities in various jurisdictions. Embraco resolved the government investigations and related claims in various jurisdictions and certain other claims remain pending.

Whirlpool agreed to retain potential liabilities related to this matter following closing of the Embraco sale transaction. We continue to defend these actions. While it is currently not possible to reasonably estimate the aggregate amount of costs which we may incur in connection with these matters, such costs could have a material adverse effect on our consolidated financial statements in any particular reporting period.

BEFIEX Credits and Other Brazil Tax Matters

In previous years, our Brazilian operations earned tax credits under the Brazilian government's export incentive program (BEFIEX). These credits reduced Brazilian federal excise taxes on domestic sales.

Our Brazilian operations have received tax assessments for income and social contribution taxes associated with certain monetized BEFIEX credits. We do not believe BEFIEX credits are subject to income or social contribution taxes. We believe these tax assessments are without merit and are vigorously defending our positions. We have not provided for income or social contribution taxes on these BEFIEX credits, and based on the opinions of tax and legal advisors, we have not accrued any amount related to these assessments at December 31, 2022. The total amount of outstanding tax assessments received for income and social contribution taxes relating to the BEFIEX credits, including interest and penalties, is approximately 2.1 billion Brazilian reais (approximately \$410 million at December 31, 2022).

Relying on existing Brazilian legal precedent, in 2003 and 2004, we recognized tax credits in an aggregate amount of \$26 million, adjusted for currency, on the purchase of raw materials used in production ("IPI tax credits"). The Brazilian tax authority subsequently challenged the recording of IPI tax credits. No such credits have been recognized since 2004. In 2009, we entered into a Brazilian government program ("IPI Amnesty") which provided extended payment terms and reduced penalties and interest to encourage taxpayers to resolve this and certain other disputed tax credit amounts. As permitted by the program, we elected to settle certain debts through the use of other existing tax credits and recorded charges of approximately \$34 million in 2009 associated with these matters. In July 2012, the Brazilian revenue authority notified us that a portion of our proposed settlement was rejected and we received tax assessments of 272 million Brazilian reais (approximately \$52 million at December 31, 2022), reflecting interest and penalties to date. We believe these tax assessments are without merit and we are vigorously defending our position. The government's assessment in this case relies heavily on its arguments regarding taxability of BEFIEX credits for certain years, which we are disputing in one of the BEFIEX government assessment cases cited in the prior paragraph. Because the IPI Amnesty case is moving faster than the BEFIEX taxability case, we could be required to pay the IPI Amnesty assessment before obtaining a final decision in the BEFIEX taxability case.

NOTES TO THE CONSOLIDATED FINANCIAL STATEMENTS - (CONTINUED)

We have received tax assessments from the Brazilian federal tax authorities relating to amounts allegedly due regarding insurance taxes (PIS/COFINS) for tax credits recognized since 2007. These credits were recognized for inputs to certain manufacturing and other business processes. These assessments are being challenged at the administrative and judicial levels in Brazil. The total amount of outstanding tax assessments received for credits recognized for PIS/COFINS inputs is approximately \$308 million Brazilian reais (approximately \$59 million at December 31, 2022). We believe these tax assessments are without merit and are vigorously defending our positions. Based on the opinion of our tax and legal advisors, we have not accrued any amount related to these assessments.

In addition to the BEFIEX, IPI tax credit and PIS/COFINS inputs matters noted above, other assessments issued by the Brazilian tax authorities related to indirect and income tax matters, and other matters, are at various stages of review in numerous administrative and judicial proceedings. The amounts related to these assessments will continue to be increased by monetary adjustments at the Selic rate, which is the benchmark rate set by the Brazilian Central Bank. In accordance with our accounting policies, we routinely assess these matters and, when necessary, record our best estimate of a loss. We believe these tax assessments are without merit and are vigorously defending our positions.

Litigation is inherently unpredictable and the conclusion of these matters may take many years to ultimately resolve. Amounts at issue in potential future litigation could increase as a result of interest and penalties in future periods. Accordingly, it is possible that an unfavorable outcome in these proceedings could have a material adverse effect on our financial statements in any particular reporting period.

Competition Investigation

In 2013, the French Competition Authority ("FCA") commenced an investigation of appliance manufacturers and retailers in France, including Whirlpool and Indesit. The FCA investigation was split into two parts, and in December 2018, we finalized a settlement with the FCA on the first part of the investigation. The second part of the FCA investigation, which is expected to focus primarily on manufacturer interactions with retailers, is ongoing. The Company is cooperating with this investigation.

Although it is currently not possible to assess the impact, if any, that matters related to the FCA investigation may have on our financial statements, matters related to the FCA investigation could have a material adverse effect on our financial statements in any particular reporting period.

Trade Customer Insolvency

The Company was a former indirect minority shareholder of Alno AG, a longstanding trade customer that filed for insolvency protection in Germany. In 2020, we paid a settlement of \in 52.75 million (approximately \$59 million at the time of payment) to resolve any potential claims the insolvency trustee might have against the Company. We are also defending third-party claims related to Alno's insolvency that we believe are without merit, and believe the ultimate resolution of these claims will not have a material adverse effect on our financial statements.

Grenfell Tower

On June 23, 2017, London's Metropolitan Police Service released a statement that it had identified a Hotpoint–branded refrigerator as the initial source of the Grenfell Tower fire in West London. U.K. authorities are conducting investigations, including regarding the cause and spread of the fire. The model in question was manufactured by Indesit Company between 2006 and 2009, prior to Whirlpool's acquisition of Indesit in 2014. We are fully cooperating with the investigating authorities. Whirlpool was named as a defendant in a product liability suit in Pennsylvania federal court related to this matter. The federal court dismissed the case with prejudice in September 2020 and the dismissal was affirmed on appeal in July 2022. Plaintiffs filed a petition with the U.S. Supreme Court in January 2023. In December 2020, lawsuits related to Grenfell Tower were filed in the U.K. against approximately 20 defendants, including Whirlpool Corporation and certain Whirlpool subsidiaries.

In the fourth quarter of 2022, we accrued an immaterial amount related to these claims in our financial statements. Additional claims may be filed related to this incident.

Other Litigation

See Note 15 for information on certain U.S. income tax litigation. In addition, we are currently defending against two lawsuits that have been certified for treatment as class actions in U.S. federal court, relating to two top-load washing machine models. In December 2019, the court in one of these lawsuits entered summary judgement in Whirlpool's favor. That ruling remains subject to appeal, and the other lawsuit is ongoing. We believe the lawsuits are without merit and are vigorously defending them. Given the preliminary stage of the proceedings, we cannot reasonably estimate a range of loss, if any, at this time. The resolution of these matters could have a material adverse effect on our financial statements in any particular reporting period.

We are currently vigorously defending a number of other lawsuits related to the manufacture and sale of our products which include class action allegations, and may become involved in similar actions. These lawsuits allege claims which include negligence, breach of contract, breach of warranty, product liability and safety claims, false advertising, fraud, and violation of federal and state regulations, including consumer protection laws. In general, we do not have insurance coverage for class action lawsuits. We are also involved in various other legal actions arising in the normal course of business, for which insurance coverage may or may not be available depending on the nature of the action. We dispute the merits of these suits and actions, and intend to vigorously defend them. Management believes, based upon its current knowledge, after taking into consideration legal counsel's evaluation of such suits and actions, and after taking into account current litigation accruals, that the outcome of these matters currently pending against Whirlpool should not have a material adverse effect, if any, on our financial statements.

Product Warranty and Legacy Product Corrective Action Reserves

Product warranty reserves are included in other current and other noncurrent liabilities in our Consolidated Balance Sheets. The following table summarizes the changes in total product warranty reserves for the periods presented:

		Product	Warra	inty
Millions of dollars		2022		2021
Balance at January 1	\$	286	\$	273
Issuances/accruals during the period		267		307
Settlements made during the period/other ⁽¹⁾		(304)		(294)
Liabilities classified to held for sale ⁽²⁾		(59)		—
Balance at December 31	\$	190	\$	286
Current portion	\$	131	\$	194
Non-current portion		59		92
Total	\$	190	\$	286

⁽¹⁾ Includes updated reserve assumptions noted below.

(2) Product warranty reserve of our European major domestic appliance business has been transferred to liabilities held for sale in the fourth quarter of 2022.

In the normal course of business, we engage in investigations of potential quality and safety issues. As part of our ongoing effort to deliver quality products to consumers, we are currently investigating certain potential quality and safety issues globally. As necessary, we undertake to effect repair or replacement of appliances in the event that an investigation leads to the conclusion that such action is warranted.

As part of this process, we investigated incident reports associated with a particular component in certain Indesit-designed horizontal axis washers produced in EMEA. In January 2020, we commenced a product recall in the U.K. and Ireland for these EMEA-produced washers, for which the recall is ongoing. In the third quarter of 2019, we accrued approximately \$105 million in estimated product



warranty expense related to this matter. During the fourth quarters of 2021 and 2020, the Company released accruals of approximately \$9 million and \$30 million, respectively, related to this campaign. These adjustments were made based on the latest available data including take rate assumptions and unit population. These estimates are based on several assumptions which are inherently unpredictable and which we may need to materially revise in the future. Settlements related to this product recall are immaterial for the twelve months ended December 31, 2022. The total settlements since the beginning of this campaign are approximately \$63 million.

Guarantees

We have guarantee arrangements in a Brazilian subsidiary. For certain creditworthy customers, the subsidiary guarantees customer lines of credit at commercial banks to support purchases following its normal credit policies. If a customer were to default on its line of credit with the bank, our subsidiary would be required to assume the line of credit and satisfy the obligation with the bank. At December 31, 2022 and December 31, 2021, the guaranteed amounts totaled 1,122 million Brazilian reais (approximately \$215 million at December 31, 2022) and 1,183 million Brazilian reais (approximately \$212 million at December 31, 2021), respectively. The fair value of these guarantees were nominal at December 31, 2022 and December 31, 2022 and December 31, 2021. Our subsidiary insures against a significant portion of this credit risk for these guarantees, under normal operating conditions, through policies purchased from high-quality underwriters.

We provide guarantees of indebtedness and lines of credit for various consolidated subsidiaries. The maximum contractual amount of indebtedness and lines of credit available under these lines for consolidated subsidiaries totaled approximately \$2.9 billion at December 31, 2022 and \$3.3 billion at December 31, 2021. Our total short-term outstanding bank indebtedness under guarantees was nominal at both December 31, 2022 and 2021.

Purchase Obligations

Our expected cash outflows resulting from non-cancellable purchase obligations are summarized by year in the table below. Non-cancellable purchase obligations related to European major domestic appliance business classified as held for sale are excluded beyond 2023.

Millions of dollars	
2023	\$ 365
2024	158
2025	68
2026	28
2027	12
Thereafter	51
Total purchase obligations	\$ 682

(9) PENSION AND OTHER POSTRETIREMENT BENEFIT PLANS

We have funded and unfunded defined benefit pension plans that cover certain employees in North America, Europe, Asia and Brazil. The United States plans comprise the majority of our obligation. All but one of these plans are frozen for all participants. The primary formula for United States salaried employees covered under the qualified defined benefit plan and the unfunded, nonqualifed Retirement Benefits Restoration Plan was based on years of service and final average salary, while the primary formula for United States hourly employees covered under the defined benefit plans was based on specific dollar amounts for each year of service. There were multiple formulas for employees covered under the qualified and nonqualified defined benefit plans that were sponsored by Maytag, including a cash balance formula. We have foreign pension plans that accrue benefits. The plans generally provide benefit payments using a formula that is based upon employee compensation and length of service.

NOTES TO THE CONSOLIDATED FINANCIAL STATEMENTS - (CONTINUED)

In addition, we sponsor an unfunded Supplemental Executive Retirement Plan that remains open to new participants and additional benefit accruals. This plan is nonqualified and provides certain key employees additional defined pension benefits that supplement those provided by the Company's other retirement plans.

A defined contribution plan is provided to all United States employees and is not classified within the net periodic benefit cost. The Company provides annual match and automatic company contributions, in cash or Company stock, of up to 7% of employees' eligible pay. Our contributions during 2022, 2021 and 2020 were \$90 million, \$91 million and \$83 million, respectively.

We provide postretirement health care benefits for eligible retired employees in the United States, Canada and Brazil. For our United States plan, which comprises the majority of our obligation, eligible retirees include those who were full-time employees with 10 years of service who attained age 55 while in service with us and those union retirees who met the eligibility requirements of their collective bargaining agreements. In general, the postretirement health and welfare benefit plans include cost-sharing provisions that limit our exposure for recent and future retirees and are contributory, with participants' contributions adjusted annually. In the United States, benefits for certain retiree populations follow a defined contribution model that allocates certain monthly or annual amounts to a retiree's account under the plan.

Pension assets and liabilities related to the European major domestic appliance business have been classified as held for sale in the fourth quarter of 2022.

The postretirement medical benefit programs are unfunded. We reserve the right to modify these benefits in the future.

Defined Benefit - Pensions and Other Postretirement Benefit Plans

Obligations and Funded Status at End of Year

	 United Pension			For Pension	eign Ben	efits	 Other Post Ben	tretir efits	
Millions of dollars	2022	2021		2022		2021	 2022		2021
Funded status									
Fair value of plan assets	\$ 2,072	\$ 2,904	\$	30	\$	665	\$ _	\$	_
Benefit obligations	2,211	2,968		60		924	121		166
Funded status	\$ (139)	\$ (64)	\$	(30)	\$	(259)	\$ (121)	\$	(166)
Amounts recognized in the consolidated balance sheets	 	 					 		
Noncurrent asset	\$ 21	\$ 56	\$	7	\$	20	\$ _	\$	_
Current liability	(9)	(9)		(4)		(12)	(25)		(24)
Noncurrent liability	 (151)	(111)		(33)		(267)	 (96)		(142)
Amount recognized	\$ (139)	\$ (64)	\$	(30)	\$	(259)	\$ (121)	\$	(166)
Amounts recognized in accumulated other comprehensive loss (pre-tax)	 		_						
Net actuarial loss	\$ 1,266	\$ 1,180	\$	111	\$	184	\$ (15)	\$	14
Prior service (credit) cost	1	 1		3		3	(52)		(93)
Amount recognized	\$ 1,267	\$ 1,181	\$	114	\$	187	\$ (67)	\$	(79)

Change in Benefit Obligation

	United Pension		For Pension	eign Bene	efits	Other Post Ben	tretire efits	ement
Millions of dollars	2022	2021	 2022		2021	 2022		2021
Benefit obligation, beginning of year	\$ 2,968	\$ 3,237	\$ 924	\$	1,029	\$ 166	\$	191
Service cost	3	3	4		5	_		—
Interest cost	82	77	15		14	5		5
Plan participants' contributions	_	_	_		1	_		_
Actuarial (gain) loss	(606)	(99)	(262)		(45)	(28)		(8)
Benefits paid	(230)	(234)	(28)		(29)	(18)		(21)
Plan amendments	_	_	—		—	(5)		_
Transfer of liabilities	—	_	—		(23)	_		_
Other adjustments	_	_	11		—	—		_
Settlements / curtailment (gain)	(6)	(16)	(7)		(18)	_		_
Foreign currency exchange rates	_		(82)		(10)	1		(1)
Reclassification of obligation to held for sale	—	—	(515)		—	_		—
Benefit obligation, end of year	\$ 2,211	\$ 2,968	\$ 60	\$	924	\$ 121	\$	166
Accumulated benefit obligation, end of year	\$ 2,205	\$ 2,955	\$ 52	\$	891	 N/A		N/A

The actuarial (gain) loss for all pension and other postretirement benefit plans in 2022 and 2021 was primarily related to a change in the discount rate used to measure the benefit obligation of those plans.



Change in Plan Assets

	_	United Pension		 For Pension	eign Ben		 Other Post Ben	tretire efits	ment
Millions of dollars		2022	2021	 2022		2021	 2022		2021
Fair value of plan assets, beginning of year	\$	2,904	\$ 3,103	\$ 665	\$	632	\$ _	\$	—
Actual return on plan assets		(605)	31	(181)		56	_		_
Employer contribution		9	20	30		30	18		21
Plan participants' contributions		_	_	_		1	_		_
Benefits paid		(230)	(234)	(28)		(29)	(18)		(21)
Transfer of plan assets		_	_	_		_	_		_
Settlements		(6)	(16)	(7)		(17)	_		—
Foreign currency exchange rates		_	_	(70)		(8)	_		_
Reclassification of plan assets to held for sale		_	—	(379)		_	_		—
Fair value of plan assets, end of year ⁽¹⁾	\$	2,072	\$ 2,904	\$ 30	\$	665	\$ _	\$	_

(1) Decrease in fair value of plan assets was primarily driven by market fluctuations during the current period.

Components of Net Periodic Benefit Cost

	_	Р	ited States ion Benefi		 Р	Foreign ion Benefi	ts		 Oth	ostretiren enefits	nent	
Millions of dollars		2022	2021	2020	2022	2021		2020	2022	2021		2020
Service cost	\$	3	\$ 3	\$ 3	\$ 4	\$ 5	\$	6	\$ —	\$ —	\$	4
Interest cost		82	77	94	15	14		17	5	5		8
Expected return on plan assets		(144)	(158)	(165)	(31)	(34)		(30)	_	—		—
Amortization:												
Actuarial loss		57	69	62	9	19		12	—	_		
Prior service cost (credit)		_	_	_	_	_		_	(46)	(46)		(28)
Curtailment (gain) / loss		_	—	—	(1)	—			_	—		(3)
Settlement loss		1	5	39	2	2		11	_	_		_
Net periodic benefit cost	\$	(1)	\$ (4)	\$ 33	\$ (2)	\$ 6	\$	16	\$ (41)	\$ (41)	\$	(19)

The following table summarizes the net periodic cost recognized in operating profit and interest and sundry (income) expense for the years ended December 31, 2022, 2021 and 2020:

	 P	ted States ion Benefi		 P	Foreign sion Benefi	ts		 Otł	Postretirem Benefits	ient	
Millions of dollars	2022	2021	2020	2022	2021		2020	2022	2021		2020
Operating profit (loss)	\$ 3	\$ 3	\$ 3	\$ 4	\$ 5	\$	6	\$ _	\$ —	\$	4
Interest and sundry (income) expense	(4)	(7)	30	(6)	1		10	(41)	(41)		(23)
Net periodic benefit cost	\$ (1)	\$ (4)	\$ 33	\$ (2)	\$ 6	\$	16	\$ (41)	\$ (41)	\$	(19)

Other Changes in Plan Assets and Benefit Obligations Recognized in Other Comprehensive Income (Loss) (Pre-Tax) in 2022

Millions of dollars	United States Pension Benefits	Foreign Pension Benefits	Other Postretirement Benefits	
Current year actuarial loss / (gain)	\$ 145	\$ (63)	\$ ((28)
Actuarial (loss) recognized during the year	(58)	(10)		—
Current year prior service cost (credit)	_	_		(5)
Prior service credit (cost) recognized during the year	-	_		46
Total recognized in other comprehensive income (loss) (pre-tax)	\$ 87	\$ (73)	\$	13
Total recognized in net periodic benefit costs and other comprehensive income (loss) (pre-tax)	\$ 86	\$ (75)	\$ ((27)

We amortize actuarial losses and prior service costs (credits) over a period of up to 20 years and 13 years, respectively.

Assumptions

Weighted-Average Assumptions used to Determine Benefit Obligation at End of Year

	United St Pension Be		Foreig Pension Ben		Other Postrei Benefit	
	2022	2021	2022	2021	2022	2021
Discount rate	5.55 %	2.85 %	4.72 %	1.89 %	6.05 %	3.41 %
Rate of compensation increase	4.50 %	4.50 %	3.52 %	3.59 %	N/A	N/A
Interest crediting rate for cash balance plans	4.30 %	1.60 %	2.85 %	2.36 %	N/A	N/A

⁽¹⁾ Weighted-average assumptions include assumptions related to pension plans classified as held for sale during the fourth quarter of 2022.

Weighted-Average Assumptions used to Determine Net Periodic Cost

	F	United States Pension Benefit	s	P	Foreign ension Benefits	; (1)	Otl	her Postretirem Benefits	ent
	2022	2021	2020	2022	2021	2020	2022	2021	2020
Discount rate	2.85%	2.50%	3.13%	1.89%	1.55%	2.04%	4.27%	3.66%	3.35%
Expected long-term rate of return on plan assets	5.50%	6.00%	6.25%	5.23%	5.48%	5.39%	N/A	N/A	N/A
Rate of compensation increase	4.50%	4.50%	4.50%	3.59%	3.47%	3.10%	N/A	N/A	N/A
Interest crediting rate for cash balance plans	1.60%	1.25%	2.05%	2.36%	1.99%	1.80%	N/A	N/A	N/A
Health care cost trend rate									
Initial rate	N/A	N/A	N/A	N/A	N/A	N/A	5.75%	6.00%	6.25%
Ultimate rate	N/A	N/A	N/A	N/A	N/A	N/A	5.00%	5.00%	5.00%
Year that ultimate rate will be reached	N/A	N/A	N/A	N/A	N/A	N/A	2025	2025	2025

⁽¹⁾ Weighted-average assumptions include assumptions related to pension plans classified as held for sale during the fourth quarter of 2022.

Discount Rate

For our United States pension and postretirement benefit plans, the discount rate was selected using a hypothetical portfolio of high quality bonds outstanding at December 31 that would provide the necessary cash flows to match our projected benefit payments. For our foreign pension and postretirement benefit plans, the discount rate was primarily selected using high quality bond yields for the respective country or region covered by the plan.

Expected Return on Plan Assets

In the United States, the expected return on plan assets is developed considering asset mix, historical asset class data and long-term expectations. The resulting weighted-average return was rounded to the nearest quarter of one percent and applied to the fair value of plan assets at December 31, 2022.

For foreign pension plans, the expected rate of return on plan assets was primarily determined by observing historical returns in the local fixed income and equity markets and computing the weighted average returns with the weights being the asset allocation of each plan.

Cash Flows

Funding Policy

Our funding policy is to contribute to our qualified United States pension plans amounts sufficient to meet the minimum funding requirement as defined by employee benefit and tax laws, plus additional amounts which we may determine to be appropriate. In certain countries other than the United States, the funding of pension plans is not common practice. Contributions to our United States pension plans may be made in the form of cash or, in the case of our defined contribution plan in our discretion, company stock. We pay for retiree medical benefits as they are incurred.

There have been no contributions to the pension trust for our U.S. defined benefit plans during the twelve months ended December 31, 2022 and 2021.

Expected Employer Contributions to Funded Plans

Millions of dollars	ited States sion Benefits	Foreign Pension Benefits
2023	\$ — \$	18

Expected Benefit Payments

Expected benefit payments related to the European major domestic appliance business classified as held for sale are excluded beyond 2023.

Millions of dollars	ed States on Benefits	Foreign Pension Benefits	Other Postretirement Benefits
2023	\$ 274	\$ 34	\$ 25
2024	218	6	12
2025	211	8	11
2026	206	6	9
2027	200	9	9
2028-2032	\$ 873	\$ 26	\$ 40

Plan Assets

Our overall investment strategy is to achieve an appropriate mix of investments for long-term growth and for near-term benefit payments with a wide diversification of asset types, fund strategies, and investment fund managers. The target allocation for our plans is approximately 20% in growth assets and 80% in immunizing fixed income securities, with exceptions for foreign pension



plans. The fixed income securities duration is intended to match that of our United States pension liabilities.

Plan assets are reported at fair value based on an exit price, representing the amount that would be received to sell an asset in an orderly transaction between market participants. As such, fair value is a market-based measurement that should be determined based on assumptions that market participants would use in pricing an asset. As a basis for considering such assumptions, a three-tiered fair value hierarchy is established, which prioritizes the inputs used in measuring fair value as follows: (Level 1) observable inputs such as quoted prices in active markets; (Level 2) inputs, other than the quoted prices in active markets that are observable, either directly or indirectly; and (Level 3) unobservable inputs in which there is little or no market data, which require the reporting entity to develop its own assumptions. Certain investments are valued based on net asset value (NAV), which approximates fair value. Such basis is determined by referencing the respective fund's underlying assets. There are no unfunded commitments or other restrictions associated with these investments. We manage the process and approve the results of a third-party pricing service to value the majority of our securities and to determine the appropriate level in the fair value hierarchy.

	•	2
Ľ	4	≺
	,	,

The fair values of our pension plan assets at December 31, 2022 and 2021, by asset category were as follows:

						Dec	cembe	er 31,					
		oted pr Level 1		Other signif observable i (Level 2	nputs	unobse	gnific ervabl Level	e inputs	١	let Asset '	Value	Total	
Millions of dollars	2022	2	2021	2022	2021	2022		2021	2	022	2021	2022	2021
Cash and cash equivalents	\$·	- \$	—	\$ 159 \$	162	\$-	- \$	—	\$	— \$	—	\$ 159 \$	162
Government and government agency securities ⁽¹⁾													
U.S. securities		_	—	82	264	-	_	—		—		82	264
International securities		_	_	42	92	-	_	_		_	_	42	92
Corporate bonds and notes ⁽¹⁾													
U.S. companies		_	_	1,194	1,585	-	_	_		_	_	1,194	1,585
International companies		_	—	187	286	-	_	—		—		187	286
Equity securities (2)													
U.S. companies		_	—	-	—	-	_	—		—	—	—	_
International companies		11	36	_	_	-	_	_		_	_	11	36
Mutual funds ⁽³⁾		_	—	73	103	-	_	—		—		73	103
Investments at net asset value													
U.S. equity securities (4)		_	—	—	_	-	_			166	308	166	308
International equity securities (4)		_	_	_	_	-	_	_		123	177	123	177
Short-term investment fund (4)		_	—	—	_	-	_			—	43	—	43
International debt securities (5)		_	—	_	_	-	_			_	178	_	178
International equity securities (5)		_	—	—	—	-	_	—		—	62	_	62
Real estate ⁽⁶⁾		_	_	_	_	-	_	_		_	55	_	55
Limited partnerships (7)													
U.S. private equity investments		_	_	_	_	1	7	26		_	_	17	26
Diversified fund of funds		_	—	—	—		1	3		—	—	1	3
Emerging growth		_		_			2	3		—		2	3
All other investments		_	—	45	29	-	_	—		—	157	45	186
	\$ '	11 \$	36	\$ 1,782 \$	2,521	\$ 2	20 \$	32	\$	289 \$	980	\$ 2,102 \$	3,569

⁽¹⁾ Valued using pricing vendors who use proprietary models to estimate the price a dealer would pay to buy a security using significant observable inputs, such as interest rates, yield curves, and credit risk.

(2) Valued using the closing stock price on a national securities exchange, which reflects the last reported sales price on the last business day of the year.

(3) Valued using the net asset value (NAV) of the fund, which is based on the fair value of underlying securities. The fund primarily invests in a diversified portfolio of equity securities, fixed income debt securities and real estate issued by non-U.S. companies.

- (4) Common and collective trust funds valued using the NAV of the fund, which is based on the fair value of underlying securities.
- (5) Fund of funds valued using the NAV of the fund, which is based on the fair value of underlying securities. International debt securities includes corporate bonds and notes and government and government agency securities.
- ⁽⁶⁾ Valued using the NAV of the fund, which is based on the fair value of underlying assets.
- (7) Valued at estimated fair value based on the proportionate share of the limited partnership's fair value, as determined by the general partner.

Fair Value Measurements Using Significant Unobservable Inputs (Level 3)

Millions of dollars	Limited Partnerships
Balance, December 31, 2021	\$ 32
Realized gain / (loss) (net)	2
Unrealized gain / (loss) (net)	(6)
Purchases	_
Settlements	(8)
Balance, December 31, 2022	\$ 20

Additional Information

The projected benefit obligation and fair value of plan assets for pension plans with a projected benefit obligation in excess of plan assets at December 31, 2022 and 2021 were as follows:

	United Pension			Foreign Pension Benefits						
Millions of dollars	2022	2021	 2022		2021					
Projected benefit obligation	\$ 1,866	\$ 2,507	\$ 37	\$		851				
Fair value of plan assets	\$ 1,706	\$ 2,386	\$ (1)	\$		578				

The projected benefit obligation, accumulated benefit obligation and fair value of plan assets for pension plans with an accumulated benefit obligation in excess of plan assets at December 31, 2022 and 2021 were as follows:

	United Pension	States Benefit		For Pension	eign Benefi	ts	
Millions of dollars	2022		2021	2022		2021	
Projected benefit obligation	\$ 1,866	\$	2,507	\$ 37	\$		851
Accumulated benefit obligation	1,860		2,494	34			831
Fair value of plan assets	\$ 1,706	\$	2,386	\$ (1)	\$		578



(10) HEDGES AND DERIVATIVE FINANCIAL INSTRUMENTS

Derivative instruments are accounted for at fair value based on market rates. Derivatives where we elect hedge accounting are designated as either cash flow, fair value or net investment hedges. Derivatives that are not accounted for based on hedge accounting are marked to market through earnings. If the designated cash flow hedges are highly effective, the gains and losses are recorded in other comprehensive income (loss) and subsequently reclassified to earnings to offset the impact of the hedged items when they occur. In the event it becomes probable the forecasted transaction to which a cash flow hedge relates will not occur, the derivative would be terminated and the amount in accumulated other comprehensive income (loss) would be recognized in earnings. The fair value of the hedge asset or liability is present in either other current assets/liabilities or other noncurrent assets/liabilities on the Consolidated Balance Sheets and in other within cash provided by (used in) operating activities in the Consolidated Statements of Cash Flows. Using derivative instruments means assuming counterparty credit risk. Counterparty credit risk relates to the loss we could incur if a counterparty were to default on a derivative contract. We generally deal with investment grade counterparties and monitor the overall credit risk and exposure to individual counterparties. We do not anticipate nonperformance by any counterparties. The amount of counterparty credit exposure is limited to the unrealized gains, if any, on such derivative contracts. We do not require nor do we post collateral on such contracts.

Hedging Strategy

In the normal course of business, we manage risks relating to our ongoing business operations including those arising from changes in commodity prices, foreign exchange rates and interest rates. Fluctuations in these rates and prices can affect our operating results and financial condition. We use a variety of strategies, including the use of derivative instruments, to manage these risks. We do not enter into derivative financial instruments for trading or speculative purposes.

Commodity Price Risk

We enter into commodity derivative contracts on various commodities to manage the price risk associated with forecasted purchases of materials used in our manufacturing process. The objective of these hedges is to reduce the variability of cash flows associated with the forecasted purchase of commodities.

Foreign Currency and Interest Rate Risk

We incur expenses associated with the procurement and production of products in a limited number of countries, while we sell in the local currencies of a large number of countries. Our primary foreign currency exchange exposures result from cross-currency sales of products. As a result, we enter into foreign exchange contracts to hedge certain firm commitments and forecasted transactions to acquire products and services that are denominated in foreign currencies. We enter into certain undesignated non-functional currency asset and liability hedges that relate primarily to short-term payables, receivables, intercompany loans and dividends. When we hedge a foreign currency denominated payable or receivable with a derivative, the effect of changes in the foreign exchange rates are reflected currently in interest and sundry (income) expense for both the payable/receivable and the derivative. Therefore, as a result of the economic hedge, we do not elect hedge accounting.

We also enter into hedges to mitigate currency risk primarily related to forecasted foreign currency denominated expenditures, intercompany financing agreements and royalty agreements and designate them as cash flow hedges. Gains and losses on derivatives designated as cash flow hedges, to the extent they are included in the assessment of effectiveness, are recorded in other comprehensive income (loss) and subsequently reclassified to earnings to offset the impact of the hedged items when they occur.

We may enter into cross-currency interest rate swaps to manage our exposure relating to cross-currency debt. Outstanding notional amounts of crosscurrency interest rate swap agreements were \$618 million and \$1,275 million at December 31, 2022 and 2021, respectively.



NOTES TO THE CONSOLIDATED FINANCIAL STATEMENTS - (CONTINUED)

We may enter into interest rate swap agreements to manage interest rate risk exposure. Our interest rate swap agreements, if any, effectively modify our exposure to interest rate risk, primarily through converting certain floating rate debt to a fixed rate basis, and certain fixed rate debt to a floating rate basis. These agreements involve either the receipt or payment of floating rate amounts in exchange for fixed rate interest payments or receipts, respectively, over the life of the agreements without an exchange of the underlying principal amounts. We may enter into swap rate lock agreements to effectively reduce our exposure to interest rate risk by locking in interest rates on probable long-term debt issuances. There were no outstanding notional amounts of interest rate swap agreements at December 31, 2022. Outstanding notional amounts of interest rate swap agreements were \$300 million at December 31, 2021.

Net Investment Hedging

The following table summarizes our foreign currency denominated debt and foreign exchange forwards/options designated as net investment hedges at December 31, 2022 and 2021:

	l	Notional (local)		Notional (USD)	Current Maturity
Instrument	2022	2021		2022	2021	
Foreign exchange forwards/options	MXN	— MXN 7,20) \$	— \$	352	N/A

For instruments that are designated and qualify as a net investment hedge, the effective portion of the instruments' gain or loss is reported as a component of other comprehensive income (loss) and recorded in accumulated other comprehensive loss. The gain or loss will be subsequently reclassified into net earnings when the hedged net investment is either sold or substantially liquidated. The remaining change in fair value of the hedge instruments represents the ineffective portion, which is immediately recognized in interest and sundry (income) expense on our Consolidated Statements of Income. During the fourth quarter of 2022, Whirlpool substantially liquidated its foreign currency denominated investment in Mexico. As a result, losses of approximately \$53 million recorded in Accumulated other comprehensive loss were reclassified into Interest and sundry (income) expense in the Consolidated Financial Statements. As of December 31, 2022, there were no outstanding hedges designated as net investment hedges.

The following table summarizes our outstanding derivative contracts and their effects on our Consolidated Balance Sheets at December 31, 2022 and 2021. Hedge assets and liabilities of our European major domestic appliance business have been classified as held for sale and are excluded from the table below.

						Fair	Valu	e of					
	 Notiona	l Am	ount	 Hedge	Ass	ets		Hedge L	.iabili	ties	Type of	Maximum Te	rm (Months)
Millions of dollars	2022		2021	2022		2021		2022		2021	Type of Hedge	2022	2021
Derivatives accounted for as hedges ⁽¹⁾													
Commodity swaps/options	\$ 170	\$	297	\$ 7	\$	40	\$	17	\$	13	(CF)	24	21
Foreign exchange forwards/options ⁽²⁾	998		2,872	24		91		20		64	(CF/NI)	15	122
Cross-currency swaps	618		1,275	5		31		42		7	(CF)	74	86
Interest rate derivatives	_		300	_		_		—		14	(CF)	0	41
Total derivatives accounted for as hedges				\$ 36	\$	162	\$	79	\$	98			
Derivatives not accounted for as hedges				 									
Commodity swaps/options	\$ 1	\$	2	\$ _	\$	_	\$	_	\$	_	N/A	0	14
Foreign exchange forwards/options ⁽²⁾	439		2,240	5		20		6		18	N/A	5	12
Total derivatives not accounted for as hedges				\$ 5	\$	20	\$	6	\$	18			
Total derivatives				\$ 41	\$	182	\$	85	\$	116			
				 			_						
Current				\$ 40	\$	170	\$	41	\$	93			
Noncurrent				 1		12	_	44		23			
Total derivatives				\$ 41	\$	182	\$	85	\$	116			

⁽¹⁾ Derivatives accounted for as hedges are considered either cash flow (CF) or net investment (NI) hedges.

(2) Foreign exchange forwards/options have decreased due to repayment of intercompany loans, exclusion of derivatives held for sale, and liquidation of net investment hedges

The following tables summarize the effects of derivative instruments on our Consolidated Statements of Income (Loss) and Consolidated Statements of Comprehensive Income (Loss) for the years ended December 31, 2022 and 2021:

	Gain (I Recognize (Effective F	Loss) ed in OCI Portion) ⁽³⁾	
Millions of dollars	2022	2	021
Cash flow hedges			
Commodity swaps/options	\$ (3)	\$	66
Foreign exchange forwards/options	113		92
Cross-currency swaps	(47)		110
Interest rate derivatives	56		14
Net investment hedges			
Foreign currency	(26)		1
	\$ 93	\$	283

	Location of Gain (Loss) Reclassified from OCI into Earnings	 Gain (Loss) Re OCI into (Effective P	Earnin	as
Cash Flow Hedges - Millions of dollars	(Effective Portion)	2022		2021
Commodity swaps/options (3)	Cost of products sold	\$ 39	\$	68
Foreign exchange forwards/options	Net sales	—		2
Foreign exchange forwards/options	Cost of products sold	(26)		(3)
Foreign exchange forwards/options	Interest and sundry (income) expense	130		71
Cross-currency swaps ⁽⁵⁾	Interest and sundry (income) expense	(50)		117
		\$ 93	\$	255

	Location of Gain (Loss) Recognized on	Gain (Los Ad	ss) Recogniz	ed on Dei r as Hedg	rivatives ı es ⁽³⁾	not
Derivatives not Accounted for as Hedges - Millions of dollars	Derivatives not Accounted for as Hedges	202	22		2021	
Foreign exchange forwards/options	Interest and sundry (income) expense	\$	(24)	\$		74

(3) Change in gain (loss) recognized in OCI (effective portion) is primarily driven by increases in commodity prices and fluctuations in currency and interest rates. The tax impact of the cash flow hedges was \$(2) million and \$(1) million in 2022 and 2021, respectively. The tax impact of the net investment hedges was \$6 million and \$(1) million in 2022 and 2021, respectively.

(4) Change in gain (loss) reclassified from OCI into earnings (effective portion) was primarily driven by fluctuations in currency and commodity prices and interest rates compared to prior year.

⁽⁵⁾ Change in cross-currency swaps is primarily driven by the currency change in the Euro year-over-year.

For cash flow hedges, the amount of ineffectiveness recognized in interest and sundry (income) expense was nominal during 2022 and 2021. There were no hedges designated as fair value in 2022 and 2021. The net amount of unrealized gain or loss on derivative instruments included in accumulated other comprehensive income (loss) related to contracts maturing and expected to be realized during the next twelve months is a gain of approximately \$4 million at December 31, 2022.



(11) FAIR VALUE MEASUREMENTS

Fair value is measured based on an exit price, representing the amount that would be received to sell an asset or paid to transfer a liability in an orderly transaction between market participants. As such, fair value is a market-based measurement that should be determined based on assumptions market participants would use in pricing an asset or liability. Assets and liabilities measured at fair value are based on a market valuation approach using prices and other relevant information generated by market transactions involving identical or comparable assets or liabilities. As a basis for considering such assumptions, a three-tiered fair value hierarchy is established, which prioritizes the inputs used in measuring fair value as follows: (Level 1) observable inputs such as quoted prices in active markets; (Level 2) inputs, other than the quoted prices in active markets that are observable, either directly or indirectly; and (Level 3) unobservable inputs in which there is little or no market data, which require the reporting entity to develop its own assumptions.

Assets and liabilities measured at fair value on a recurring basis at December 31, 2022 and 2021 are as follows:

	Total Co	ost B	asis	Quoted Active M Identica (Lev	arke	ts for sets	Significa Observal (Lev	nputs	Total Fa	ir Va	ilue
Millions of dollars	2022		2021	2022		2021	2022	2021	2022		2021
Short-term investments (1)	\$ 1,209	\$	1,905	\$ 934	\$	1,697	\$ 275	\$ 208	\$ 1,209	\$	1,905
Net derivative contracts			_	—		—	(44)	66	(44)		66

(1) Short-term investments are primarily comprised of money market funds and highly liquid, low risk investments with initial maturities less than 90 days.

The non-recurring fair values represent only those assets whose carrying values were adjusted to fair value during the reporting period. There were no goodwill or intangible asset impairment charges recorded in 2021. See Note 6 to the Consolidated Financial Statements for additional information.

Goodwill

We have four reporting units for which we assess for impairment. We use a discounted cash flow analysis to determine fair value (Level 3 input) and consistent projected financial information in our analysis of goodwill and intangible assets. During the second quarter of 2022, the discounted cash flow analysis for the quantitative impairment assessment for the EMEA reporting unit utilized a discount rate of 15%. Based on the quantitative assessment performed as of May 31, 2022, the carrying value of the EMEA reporting unit exceeded its fair value resulting in a goodwill impairment loss for the full carrying amount of \$278 million during the second quarter of 2022 and for the twelve months ended December 31, 2022.

Other Intangible Assets

The relief-from-royalty method for the quantitative impairment assessment for other intangible assets in the EMEA reporting unit during the second quarter of 2022 utilized discount rates of 19% and royalty rates ranging from 1.5% - 3.5%. Based on the quantitative assessment performed as of May 31, 2022, the carrying value of the *Indesit* and *Hotpoint** trademarks exceeded their fair value (Level 3 input), resulting in an impairment charge of \$106 million during the second quarter of 2022. Indefinite-lived intangible assets of *Indesit* and *Hotpoint** with carrying amounts of approximately \$201 million and \$137 million were written down to fair values (Level 3 input) of \$131 million and \$101 million, resulting in impairment charges of \$70 million and \$36 million, respectively.

During the fourth quarter of 2022, the remaining carrying amounts of *Indesit* and *Hotpoint** trademarks were included in the net assets of the European major domestic appliance disposal group which was classified as held for sale.

* Whirlpool ownership of the Hotpoint brand in the EMEA and Asia Pacific regions is not affiliated with the Hotpoint brand sold in the Americas.

European Major Domestic Appliance Business Held for Sale

On January 16, 2023, the Company entered into a contribution agreement with Arçelik A.Ş ("Arcelik"). Under the terms of the agreement, Whirlpool will contribute its European major domestic appliance business, and Arcelik will contribute its European major domestic appliance, consumer electronics, air conditioning, and small domestic appliance businesses into the newly formed entity of which Whirlpool will own 25% and Arcelik 75%.

On December 20, 2022, the Company's board authorized the transaction with Arcelik and the European major domestic appliance business was classified as held for sale during the fourth quarter of 2022. The disposal group was measured at fair value less cost to sell. We used a discounted cash flow analysis and multiple market data points in our analysis to determine fair value (Level 3 input) of the 25% interest retained, resulting in an estimated fair value of \$139 million. The discounted cash flow analysis utilized a discount rate of 16.5%.

See Note 6 and 17 to the Consolidated Financial Statements for additional information.

InSinkErator Acquisition

On October 31, 2022, we completed the acquisition of the InSinkErator business pursuant to the terms of the purchase agreement with Emerson. The acquisition has been accounted for as a business combination under the acquisition method of accounting. This requires allocation of the purchase price to the estimated fair values of the identifiable assets acquired and liabilities assumed, including goodwill and other intangible assets. The Company is in the process of finalizing third-party valuations for the purchase price allocation which are subject to change. The Company expects to finalize purchase accounting adjustments as soon as practicable, but no later than one year from the acquisition date.

The estimated value of property, plant and equipment includes adjustments totaling \$36 million to increase the net book value to the preliminary fair value estimate of \$174 million. The fair value of property, plant and equipment was determined using both a cost and market approach. The model used primarily included Level 2 and 3 inputs. This estimate is based on other comparable acquisitions and historical experience, and preliminary expectations as to the duration of time we expect to realize benefits from those assets.

The estimated value of inventory includes adjustments totaling \$10 million to step-up inventory to an estimated fair value of \$93 million. The fair value of inventory was estimated using the comparative sales method. The model used primarily included Level 2 and 3 inputs. To estimate the fair value of inventory, we considered the components of InSinkErator's inventory, as well as estimates of selling prices and selling and distribution costs that were based on InSinkErator's historical experience.

The estimated fair values of identifiable intangible assets acquired were prepared using an income valuation approach, which requires a forecast of expected future revenues, future cash flows and discount rates (Level 3 inputs), either through the use of the relief-from-royalty method, the multiperiod excess earnings method or the with and without method.

See Note 17 to the Consolidated Financial Statements for additional information.



Russia Sale Transaction

During the second quarter of 2022, we entered into an agreement to sell our Russia business. We classified this disposal group as held for sale with a fair value of zero. Fair value, which is less than the carrying amount of the Russia business, was estimated based on purchase price which includes contingent consideration based on future business and other conditions (Level 2 input). We recorded an impairment charge of \$333 million for the write-down of the net assets to their fair value.

See Note 17 to the Consolidated Financial Statements for additional information.

Elica PB India Acquisition

As of September 30, 2021, the Company consolidated Elica PB India. As a result, the previously held equity interest of 49% was remeasured at a fair value of \$74 million (Level 2 input) on the acquisition date, resulting in an implied fair value of approximately \$150 million.

For additional information, see Note 1 to the Consolidated Financial Statements.

Whirlpool China Equity Method Investment

During the second quarter of 2021, the partial tender offer for Whirlpool China was completed and the entity was deconsolidated. Subsequent to the share transfer, which was completed on May 6, 2021, the Company holds an equity interest of approximately 20% in Whirlpool China. The fair value of the retained investment in Whirlpool China at the date of deconsolidation was calculated based on the Whirlpool China stock price (Level 1 input), the portion of interest retained and the shares outstanding, resulting in a fair value of \$214 million.

For additional information see Note 17 to the Consolidated Financial Statements.

Turkey Subsidiary Divestment

During the second quarter of 2021, we entered into a share transfer agreement to sell our Turkish subsidiary and the sale was completed on June 30, 2021. Fair value was calculated based on the cash purchase price, subject to customary adjustments at closing (Level 2 input), and we recorded a loss on sale and disposal of businesses of \$40 million for the write-down of the assets to the fair value of \$111 million. An immaterial adjustment to the loss on sale and disposal of business was recorded in the third quarter of 2021.

For additional information see Note 17 to the Consolidated Financial Statements.

Other Fair Value Measurements

The fair value of long-term debt (including current maturities) was \$7.0 billion and \$5.8 billion at December 31, 2022 and 2021, respectively, and was estimated using a discounted cash flow analysis based on incremental borrowing rates for similar types of borrowing arrangements (Level 2 input).

(12) STOCKHOLDERS' EQUITY

Comprehensive Income (Loss)

Comprehensive income (loss) primarily includes (1) our reported net earnings (loss), (2) foreign currency translation, including net investment hedges, (3) changes in the effective portion of our open derivative contracts designated as cash flow hedges, and (4) changes in our unrecognized pension and other postretirement benefits.

The following table shows the components of accumulated other comprehensive income (loss) available to Whirlpool at December 31, 2020, 2021, and 2022, and the activity for the years then ended:

Millions of dollars		Foreign Currency	Derivative Instruments	Pension and Postretirement Liability	Total
December 31, 2019	\$	(1,532)	\$ (46)	\$ (1,040)	\$ (2,618)
Unrealized gain (loss)		(385)	 83	 _	 (302)
Unrealized actuarial gain(loss) and prior service credit (cost)		—	_	171	171
Tax effect		1	 (16)	 (45)	 (60)
Other comprehensive income (loss), net of tax		(384)	 67	 126	(191)
Less: Other comprehensive loss available to noncontrolling interests		2	_	—	2
Other comprehensive income (loss) available to Whirlpool		(386)	 67	 126	 (193)
December 31, 2020	\$	(1,918)	\$ 21	\$ (914)	\$ (2,811)
Unrealized gain (loss)		364	 27	 _	 391
Unrealized actuarial gain (loss) and prior service credit (cost)		—	—	104	104
Tax effect		(1)	 (14)	 (26)	 (41)
Other comprehensive income (loss), net of tax		363	13	78	454
Less: Other comprehensive loss available to noncontrolling interests	_	_	 _	 _	 —
Other comprehensive income (loss) available to Whirlpool		363	13	78	454
December 31, 2021	\$	(1,555)	\$ 34	\$ (836)	\$ (2,357)
Unrealized gain (loss)		280	26	_	306
Unrealized actuarial gain (loss) and prior service credit (cost)		—	_	(27)	(27)
Tax effect		_	 (2)	 (10)	 (12)
Other comprehensive income (loss), net of tax		280	24	 (37)	267
Less: Other comprehensive loss available to noncontrolling interests		_	 _	_	 _
Other comprehensive income (loss) available to Whirlpool		280	 24	 (37)	 267
December 31, 2022	\$	(1,275)	\$ 58	\$ (873)	\$ (2,090)

Net Earnings per Share

Diluted net earnings per share of common stock include the dilutive effect of stock options and other share-based compensation plans. Basic and diluted net earnings per share of common stock were calculated as follows:

Millions of dollars and shares	2022	2021	2020
Numerator for basic and diluted earnings per share - net earnings (loss) available to Whirlpool	\$ (1,519)	\$ 1,783	\$ 1,075
Denominator for basic earnings per share – weighted-average shares	 55.9	 62.1	 62.7
Effect of dilutive securities – stock-based compensation	 _	 0.8	 0.6
Denominator for diluted earnings per share – adjusted weighted-average shares	55.9	 62.9	 63.3
Anti-dilutive stock options/awards excluded from earnings per share	 0.6	 0.1	 1.3

Dividends

Dividends per share paid to shareholders were \$7.00, \$5.45 and \$4.85 during 2022, 2021 and 2020, respectively.

Share Repurchase Program

On April 19, 2021, our Board of Directors authorized a share repurchase program of up to \$2 billion, which has no expiration date. On February 14, 2022, the Board of Directors authorized an additional \$2 billion in share repurchases under the Company's ongoing share repurchase program. During the twelve months ended December 31, 2022, we repurchased approximately 4.8 million shares under these share repurchase programs at an aggregate price of approximately \$903 million. At December 31, 2022, there were approximately \$2.6 billion in remaining funds authorized under this program.

Share repurchases are made from time to time on the open market as conditions warrant. The program does not obligate us to repurchase any of our shares and it has no expiration date.

(13) SHARE-BASED INCENTIVE PLANS

We sponsor several share-based employee incentive plans. Share-based compensation expense for grants awarded under these plans was \$58 million, \$82 million and \$67 million in 2022, 2021, and 2020, respectively. Related income tax benefits recognized in earnings were \$10 million, \$10 million and \$9 million in 2022, 2021, and 2020, respectively.

At December 31, 2022, unrecognized compensation cost related to non-vested stock option and stock unit awards totaled \$93 million. The cost of these non-vested awards is expected to be recognized over a weighted-average remaining vesting period of 29 months.

Share-Based Employee Incentive Plans

On April 17, 2018, our stockholders approved the 2018 Omnibus Stock and Incentive Plan ("2018 OSIP"). This plan was adopted by our Board of Directors on February 20, 2018 and provides for the issuance of stock options, performance stock units, and restricted stock units, among other award types. No new awards may be granted under the 2018 OSIP after the tenth anniversary of the date that the stockholders approved the plan. However, the term and exercise of awards granted before then may extend beyond that date. At December 31, 2022, approximately 1.1 million shares remain available for issuance under the 2018 OSIP.

Stock Options

Eligible employees may receive stock options as a portion of their total compensation. Such options generally become exercisable over a 3-year period in substantially equal increments, expire 10 years from the date of grant and are subject to forfeiture upon termination of employment, other than by



NOTES TO THE CONSOLIDATED FINANCIAL STATEMENTS - (CONTINUED)

death, disability, retirement, or with the consent of the Committee (as defined in the award agreement). We use the Black-Scholes option-pricing model to measure the fair value of stock options granted to employees. Granted options have exercise prices equal to the market price of Whirlpool common stock on the grant date. The principal assumptions used in valuing options include: (1) risk-free interest rate - an estimate based on the yield of United States zero coupon securities with a maturity equal to the expected life of the option; (2) expected volatility - an estimate based on the historical volatility of Whirlpool common stock for a period equal to the expected life of the option; and (3) expected option life - an estimate based on historical experience. Stock options are expensed on a straight-line basis, net of estimated forfeitures. Based on the results of the model, the weighted-average grant date fair value of stock options granted for 2022, 2021, and 2020 were \$53.16, \$52.44 and \$29.53, respectively, using the following assumptions:

Weighted Average Black-Scholes Assumptions	2022	2021	2020
Risk-free interest rate	1.9 %	0.5 %	1.4 %
Expected volatility	37.4 %	37.7 %	29.3 %
Expected dividend yield	2.9 %	2.5 %	3.2 %
Expected option life, in years	5	5	5

Stock Option Activity

The following table summarizes stock option activity during 2022:

In thousands, except per share data	Number of Options	Weighted- Average Exercise Price
Outstanding at January 1	844	\$ 173.08
Granted	183	196.62
Exercised	(28)	129.22
Canceled or expired	(16)	182.63
Outstanding at December 31	983	\$ 178.57
Exercisable at December 31	629	\$ 173.21

The total intrinsic value of stock options exercised was \$2 million, \$121 million and \$13 million for 2022, 2021, and 2020, respectively. The related tax benefits were \$0.3 million, \$23 million and \$3 million for 2022, 2021, and 2020, respectively. Cash received from the exercise of stock options was \$4 million, \$77 million, and \$44 million for 2022, 2021, and 2020, respectively.

The table below summarizes additional information related to stock options outstanding at December 31, 2022:

Options in thousands / dollars in millions, except per-share data	Dutstanding Net of xpected Forfeitures	Options Exercisable
Number of options	976	629
Weighted-average exercise price per share	\$ 178.46	\$ 173.21
Aggregate intrinsic value	\$ 1	\$ 1
Weighted-average remaining contractual term, in years	6	4

Stock Units

Eligible employees may receive restricted stock units or performance stock units as a portion of their total compensation.

Restricted stock units are typically granted to selected management employees on an annual basis and vest over three years. Periodically, restricted stock units may be granted to selected employees based on special recognition or retention circumstances and generally vest from three years to seven years. Previously granted awards accrue dividend equivalents on outstanding units (in the

form of additional stock units) based on dividends declared on Whirlpool common stock. These awards convert to unrestricted common stock at the conclusion of the vesting period.

Performance stock units are granted to management employees on an annual basis and generally vest at the end of a three year performance period, converting to unrestricted common stock at the conclusion of the vesting period. The final award may equal 0% to 200% of the target grant, based on Whirlpool performance results relative to pre-established goals.

We measure compensation cost for stock units based on the closing market price of Whirlpool common stock at the grant date, with adjustments for performance stock units to reflect the final award granted. The weighted average grant date fair values of awards granted during 2022, 2021, and 2020 were \$158.27, \$191.64 and \$141.38, respectively. The total fair value of stock units vested during 2022, 2021, and 2020 was \$67 million, \$43 million and \$37 million, respectively.

The following table summarizes stock unit activity during 2022:

Stock units in thousands, except per-share data	Number of Stock Units	Weighted- Average Grant Date Fair Value
Non-vested, at January 1	1,022	\$ 155.92
Granted	561	158.27
Canceled	(59)	172.21
Vested and transferred to unrestricted	(361)	133.53
Non-vested, at December 31	1,163	\$ 161.51

Non-employee Director Equity Awards

In 2022, each non-employee director received an annual grant of unrestricted Whirlpool common stock, with the number of shares issued to the director determined by dividing \$150,000 by the closing price of Whirlpool common stock on the date of the annual meeting of our stockholders.

(14) **RESTRUCTURING CHARGES**

We periodically take action to improve operating efficiencies, typically in connection with business acquisitions or changes in the economic environment. Our footprint and headcount reductions and organizational integration actions relate to discrete, unique restructuring events, primarily reflected in the following plans:

In 2020, the Company committed to workforce reduction plans in the United States and globally, as part of the Company's continued cost reduction efforts. The workforce reduction plans included a voluntary retirement program, and other voluntary and involuntary severance actions. These actions are substantially complete. The Company has incurred \$216 million in employee termination costs related to these actions through December 31, 2022. Cash settlement of \$192 million has been paid to date with the remaining cash settlement of \$24 million expected to be paid over the duration of 2023 and 2024.

In addition, we ceased production in our Naples, Italy manufacturing plant and exited the facility in 2020. The collective dismissal procedure was completed in 2021. In connection with this action, we have incurred approximately \$144 million total costs comprising \$44 million in asset impairment costs, \$30 million in other associated costs and \$70 million in employee-related costs through December 31, 2022. Cash settlement of \$98 million has been paid to date with the remaining nominal cash settlement to be paid in 2023. In the fourth quarter of 2022, the Company transferred the Naples manufacturing plant to the Italian government. No material financial impact arose as a result of the transaction.

The following tables summarize the changes to our restructuring liability for the years ended December 31, 2022 and 2021:

Millions of Dollars	mber 31, 2021	Charge to Earnings	N Cash Paid	on-Cash and Other	December 31, 2022
Employee Termination	\$ 53 \$	7\$	(34) \$	— \$	26
Asset Impairment	8	9	—	(12) \$	5
Facility exit costs	_	2	(2)	— \$	_
Other exit costs	(4)	3	(4)	— \$	(5)
Total	\$ 57 \$	21 \$	(40) \$	(12) \$	26

Millions of dollars	De	ecember 31, 2020	Charge to Earnings	Cash Paid	Non-cash and Other	December 31, 2021
Employee termination costs	\$	145 \$	30 \$	(122) \$	— \$	53
Asset impairment costs		8	1	—	(1)	8
Facility exit costs		_	2	(2)		
Other exit costs		20	5	(22)	(7)	(4)
Total	\$	173 \$	38 \$	(146)\$	(8) \$	57

The following table summarizes 2022 and 2021 restructuring charges by operating segment:

Millions of dollars	2022 C	harges 2021	Charges 202	0 Charges
North America	\$	— \$	— \$	81
EMEA		23	38	154
Latin America		(2)	—	20
Asia		_	—	10
Corporate / Other		—	—	23
Total	\$	21 \$	38 \$	288

(15) INCOME TAXES

Income tax expense was \$265 million, \$518 million, and \$382 million in 2022, 2021 and 2020, respectively. The change in tax expense in 2022 compared to 2021 includes overall lower level of earnings, partially offset by the impact of non-deductible charges, including loss on sale and disposal as well as goodwill impairment, and increases in valuation allowances.

The increase in tax expense in 2021 compared to 2020 is primarily due to higher earnings and related tax expense, audits and settlements, partially offset by legal entity restructuring tax benefits. Included in Settlements and changes in unrecognized tax benefits in the table below is \$98 million of net tax expense and interest related to an unfavorable ruling discussed in Other Income Tax Matters.

The following table summarizes the difference between an income tax benefit and tax expense at the United States statutory rate of 21% in 2022, 2021, and 2020, respectively, and the income tax expense at effective worldwide tax rates for the respective periods:

Millions of dollars	2022	2021		2020
Earnings (loss) before income taxes				
United States	\$ (158)	\$ 1,2	37 \$	1,020
Foreign	 (1,069)	1,04	15	427
Earnings (loss) before income taxes	\$ (1,227)	\$ 2,3	32 \$	1,447
Income tax (benefit) expense computed at United States statutory rate	\$ (258)	\$ 49	90 \$	304
U.S. government tax incentives	(19)	(*	9)	(17)
Foreign government tax incentives	(23)	(2	23)	(20)
Foreign tax rate differential	(3)	Ì	66	30
U.S. foreign tax credits	11	(2	29)	(25)
Valuation allowances	222		1	15
State and local taxes, net of federal tax benefit	(21)	:	57	40
Foreign withholding taxes	52		19	8
U.S. tax on foreign dividends and subpart F income	22		9	34
Settlements and changes in unrecognized tax benefits	3	1	00	50
Changes in enacted tax rates	(2)	(*	4)	(6)
Nondeductible loss on sale and disposal of businesses	421		_	—
Nondeductible goodwill impairments	59		_	
Legal Entity Debt Restructuring	(159)		_	—
Divestiture tax impact	—	(3	35)	
Legal entity restructuring tax impact	_	(!	98)	(82)
Other items, net	(40)		(6)	51
Income tax computed at effective worldwide tax rates	\$ 265	\$ 5	18 \$	382

Current and Deferred Tax Provision

The following table summarizes our income tax (benefit) provision for 2022, 2021 and 2020:

	2022			2021				2020			
Millions of dollars	Current		Deferred		Current		Deferred		Current		Deferred
United States	\$ (40)	\$	65	\$	132	\$	251	\$	90	\$	81
Foreign	180		85		184		(126)		182		(24)
State and local	(9)		(16)		80		(3)		42		11
	\$ 131	\$	134	\$	396	\$	122	\$	314	\$	68
Total income tax expense		\$	265			\$	518			\$	382

United States Tax on Foreign Dividends

We have historically reinvested all unremitted earnings of the majority of our foreign subsidiaries and affiliates, and therefore have not recognized any U.S. deferred tax liability on those earnings. The Company had cash and cash equivalents of approximately \$2.0 billion at December 31, 2022, of which approximately \$1.3 billion was held by subsidiaries in foreign countries. Our intent is to permanently reinvest substantially all of these funds outside of the United States and our current plans do not demonstrate a need to repatriate the cash to fund our U.S. operations. However, if these funds were repatriated, they would likely not be subject to United States federal income tax

under the previously taxed income or the dividend exemption rules. We would likely be required to accrue and pay United States state and local taxes and withholding taxes payable to various countries. It is not practicable to estimate the tax impact of the reversal of the outside basis difference, or the repatriation of cash due to the complexity of its hypothetical calculation.

Valuation Allowances

At December 31, 2022, we had net operating loss carryforwards of \$5.8 billion, \$578 million of which were U.S. state net operating loss carryforwards, compared to \$5.8 billion and \$306 million at December 31, 2021, respectively. Of the total net operating loss carryforwards at December 31, 2022, \$3.5 billion do not expire, with substantially all of the remaining carryforwards expiring in various years through 2039. At December 31, 2022, we had \$421 million of United States general business credit carryforwards available to offset future payments of federal income taxes, expiring between 2032 and 2042.

Net operating loss carryforwards of \$2.0 billion relates to the European major domestic appliance business as of December 31, 2022. Net deferred tax assets of \$602 million, including \$62 million of valuation allowances, associated with the disposal group has been transferred to assets held for sale in the fourth quarter of 2022. For additional information, see Notes 11 and 17 to the Consolidated Financial Statements.

We routinely review the future realization of deferred tax assets based on projected future reversal of taxable temporary differences, available tax planning strategies and projected future taxable income. We have recorded a valuation allowance to reflect the net estimated amount of certain deferred tax assets associated with net operating loss and other deferred tax assets we believe will be realized. Our recorded valuation allowance of \$412 million at December 31, 2022 consists of \$334 million of net operating loss carryforward deferred tax assets and \$78 million of other deferred tax assets. Our recorded valuation allowance was \$195 million at December 31, 2021 and consisted of \$131 million of net operating loss carryforward deferred tax assets and \$64 million of other deferred tax assets. The increase in our valuation allowance was primarily driven by the European major domestic appliance business transaction and includes \$222 million recognized in net earnings, with the remaining change related to reclassification within our net deferred tax asset.

Deferred Tax Liabilities and Assets

Deferred income taxes reflect the net tax effects of temporary differences between the carrying amounts of assets and liabilities used for financial reporting purposes and the amounts used for income tax purposes. The following table summarizes the significant components of our deferred tax liabilities and assets at December 31, 2022 and 2021:

Millions of dollars	20	22	2021
Deferred tax liabilities			
Intangibles	\$	329 \$	404
Property, net		185	181
Right of use assets		220	245
Inventory Reserves		20	41
Other		168	207
Total deferred tax liabilities	\$	922 \$	1,078
Deferred tax assets			
U.S. general business credit carryforwards, including Energy Tax Credits	\$	421 \$	386
Lease liabilities		231	255
Pensions		40	70
Loss carryforwards		1,300	1,347
Postretirement obligations		30	41
Foreign tax credit carryforwards		9	33
Research and development capitalization		194	130
Employee payroll and benefits		46	104
Accrued expenses		52	80
Product warranty accrual		48	54
Receivable and inventory allowances		61	61
Other		552	597
Total deferred tax assets		2,984	3,158
Valuation allowances for deferred tax assets		(412)	(195)
Deferred tax assets, net of valuation allowances		2,572	2,963
Reclassification of net deferred tax assets to held for sale	\$	(602) \$	_
Net deferred tax assets	\$	1,048 \$	1,885

Unrecognized Tax Benefits

The following table represents a reconciliation of the beginning and ending amount of unrecognized tax benefits that if recognized would impact the effective tax rate, excluding federal benefits of state and local tax positions, and interest and penalties:

Millions of dollars	2022	2021	2020	
Balance, January 1	\$ 580	\$ 427	\$ 39	4
Additions for tax positions of the current year	24	17	1	7
Additions for tax positions of prior years	32	179	2	21
Reductions for tax positions of prior years	(45)	(34)	((2)
Settlements during the period	(1)	(7)	-	-
Lapses of applicable statute of limitation	(1)	(2)	((3)
Balance, December 31	\$ 589	\$ 580	\$ 42	27

Interest and penalties associated with unrecognized tax benefits resulted in a net expense of \$24 million, \$14 million, \$10 million in December 31, 2022, 2021 and 2020, respectively. We have accrued a total of \$90 million, \$66 million and \$52 million at December 31, 2022, 2021 and 2020, respectively.

It is reasonably possible that certain unrecognized tax benefits of \$78 million could be settled with various related jurisdictions during the next 12 months.

We are in various stages of tax disputes (including audits, appeals and litigation) with certain governmental tax authorities. We establish liabilities for the difference between tax return provisions and the benefits recognized in our financial statements. Such amounts represent a reasonable provision for taxes ultimately expected to be paid, and may need to be adjusted over time as more information becomes known. We are no longer subject to any significant tax disputes (including audits, appeals and litigation) for the years before 2009 relating to US Federal income taxes and for the years before 2003 relating to any state, local or foreign income taxes.

Other Income Tax Matters

During its examination of Whirlpool's 2009 U.S. federal income tax return, the IRS asserted that income earned by a Luxembourg subsidiary via its Mexican branch should be recognized as income on its 2009 U.S. federal income tax return. The Company believed the proposed assessment was without merit and contested the matter in United States Tax Court (US Tax Court). Both Whirlpool and the IRS moved for partial summary judgment on this issue. On May 5, 2020, the US Tax Court granted the IRS's motion for partial summary judgment and denied Whirlpool's.

The Company appealed the US Tax Court decision to the United States Court of Appeals for the Sixth Circuit, and, on December 6, 2021, the threejudge panel, in a divided decision, affirmed the U.S. Tax Court decision (the "Ruling"). The Company recorded a reserve of \$98 million in the fourth quarter of 2021, which represents the expected increase in the Company's net income tax expense, plus interest, for 2009 through 2019, which represents all of the Company's tax years that were affected by the Ruling. On January 20, 2022, the Company filed a petition for rehearing with the Sixth Circuit, which was denied on March 2, 2022. On June 30, 2022, the Company filed a petition for certiorari with the U.S. Supreme Court, which was denied on November 21, 2022. The Company considers this tax dispute settled and no adjustments to the reserve have been recognized.

(16) SEGMENT INFORMATION

Our reportable segments are based upon geographic region and are defined as North America, EMEA, Latin America and Asia. These regions also represent our operating segments. Each segment manufactures home appliances and related components, but serves strategically different marketplaces. The chief operating decision maker evaluates performance based upon each segment's earnings (loss) before interest and taxes (EBIT), which we define as operating profit less interest and sundry (income) expense and excluding restructuring costs, asset impairment charges and certain other items that management believes are not indicative of the region's ongoing performance, if any. Total assets by segment are those assets directly associated with the respective operating activities. The "Other/Eliminations" column primarily includes corporate expenses, assets and eliminations, as well as restructuring costs, asset impairments and certain other items that management believes are eliminated within each region.

Sales to Lowe's, a North American retailer, represented approximately 14%, 13%, and 13% of our consolidated net sales in 2022, 2021 and 2020, respectively. Lowe's represented approximately 37% and 21% of our consolidated accounts receivable as of December 31, 2022 and 2021, respectively. The proportional increase in Lowe's accounts receivable balance is due to a decrease in consolidated accounts receivable driven by European major domestic appliance business reclassified as held for sale. Lowe's accounts receivable has decreased by 9% from the prior year.

The United States individually comprised at least 10% of consolidated net sales in 2022, 2021 and 2020 in the amounts of \$10.5 billion, \$11.5 billion and \$10.3 billion, respectively.

The following table summarizes the countries that represent at least 10% of consolidated long-lived assets for the years ended December 31, 2022 and 2021. Long-lived assets includes property, plant and equipment and right-of-use assets at December 31, 2022 and 2021. Long-lived assets of \$985 million of our European major appliance business have been transferred to assets held for sale in the fourth quarter of 2022.

Millions of dollars	United States	Mexico	All Other Countries	Total
2022				
Long-lived assets	\$1,742	\$389	\$662	\$2,793

Millions of dollars	United States	Italy	Mexico	Poland	All Other Countries	Total
2021						
Long-lived assets	\$1,758	\$473	\$408	\$389	\$723	\$3,751

		OPERATING SEGMENTS											
			North				Latin				Other/		Total
Millions of dollars Net sales			America		EMEA		America		Asia		Eliminations		Whirlpool
net sales	2022	¢	44 474	¢	4 0 0 0	¢	2 4 9 7	¢	4 4 0 0	•		¢	40 704
	2022	Þ	11,474	\$	4,023	\$	3,127	\$	1,100	\$	_	\$	19,724
	2021		12,491		5,088		3,167		1,239		—		21,985
	2020		11,210		4,389		2,592		1,265		_		19,456
Intersegment sales													
	2022	\$	261	\$	85	\$	1,494	\$	42	\$		\$	_
	2021		312		102		1,277		252		(1,943)		
	2020		249		93		1,227		379		(1,948)		_
Depreciation and amortization													
	2022	\$	198	\$	134	\$	65	\$	20	\$	58	\$	475
	2021		175		168		63		26		62		494
	2020		193		177		62		70		66		568
EBIT													
	2022	\$	1,319	\$	(58)	\$	200	\$	54	\$	(2,571)	\$	(1,056)
	2021		2,220		100		265		66		(152)		2,499
	2020		1,758		2		219		(7)		(336)		1,636
Total assets			.,						(.)		()		.,
	2022	\$	10,913	\$	5,240	\$	4,343	\$	1,516	\$	(4,888)	\$	17,124
	2021	Ŧ	7.980	•	10,210	Ť	4,716	Ŧ	1,565	Ť	(4,186)	Ŷ	20,285
	2020		7,597		11,296		4,244		2,573		(5,274)		20,436
Capital expenditures	2020		1,001		,200		., - 17		2,070		(0,274)		20,100
	2022	\$	238	\$	132	\$	121	\$	27	\$	52	\$	570
	2022	Ψ	169	Ψ	152	Ψ	133	Ψ	30	Ψ	41	Ψ	525
			109		116		64		50 50				
	2020		137		116		64		50		43		410

NOTES TO THE CONSOLIDATED FINANCIAL STATEMENTS - (CONTINUED)

Assets of \$3.4 billion associated with our European major domestic appliance business have been classified as assets held for sale in the fourth quarter of 2022. Remaining assets of the EMEA operating segment primarily consist of intercompany loans from other Whirlpool entities which eliminate at total Whirlpool level and assets of the small domestic appliance business.

Assets of \$3.0 billion were acquired in connection with the InSinkErator acquisition which increased the total assets of North America operating segment during the fourth quarter of 2022.

For additional information, see Notes 11 and 17 to the Consolidated Financial Statements.

The following table summarizes the reconciling items in the Other/Eliminations column for total EBIT for the periods presented:

	 Twelve Mont	hs Ended December	er 31,	
in millions	2022	2021	2020	
Items not allocated to segments:				
Restructuring costs	\$ (21) \$	(38) \$	(288)	
Gain (loss) on previously held equity interest	—	42	_	
Gain (loss) on sale and disposal of businesses	(1,869)	107	7	
Impairment of goodwill, intangibles and other assets	(396)	—	_	
Product warranty and liability income (expense)	_	9	30	
Corrective action recovery	_	—	14	
Sale-leaseback, real estate and receivable adjustment	_	_	113	
Corporate expenses and other	(285)	(272)	(212)	
Total other/eliminations	\$ (2,571) \$	(152) \$	(336)	

A reconciliation of our segment information for total EBIT to the corresponding amounts in the Consolidated Statements of Income (Loss) is shown in the table below for the periods presented:

	 Twelve Mont	hs Ended December	31,
in millions	2022	2021	2020
Operating profit	\$ (1,056) \$	2,348 \$	1,615
Interest and sundry (income) expense	(19)	(159)	(21)
Equity method investment income (loss), net of tax	(19)	(8)	
Total EBIT	\$ (1,056) \$	2,499 \$	1,636
Interest expense	190	175	189
Income tax expense	 265	518	382
Net earnings (loss)	\$ (1,511) \$	1,806 \$	1,065
Less: Net earnings (loss) available to noncontrolling interests	 8	23	(10)
Net earnings (loss) available to Whirlpool	\$ (1,519) \$	1,783 \$	1,075



(17) ACQUISITIONS AND DIVESTITURES

European Major Domestic Appliance Business Held for Sale

On January 16, 2023, Whirlpool entered into a contribution agreement with Arçelik B.V. ("Arcelik") to carve out and contribute our major domestic appliance European business operations into a newly formed European appliance company which constitutes a combination of Arcelik's and Whirlpool's European businesses. Whirlpool will own approximately 25% and Arcelik will own approximately 75% of the European appliance company. Separately, Whirlpool agreed in principle to the sale of Whirlpool's Middle East and Africa business to Arcelik. These transactions are collectively referred to as European major domestic appliance business. The sale includes the Company's major domestic appliance business in EMEA, including nine production sites. The transaction is subject to customary conditions at closing and expected to be completed in the second half of 2023.

European major domestic appliance business is reported within our EMEA reportable segment and met the criteria for held for sale accounting during the fourth guarter of 2022. The operations of the European disposal group did not meet the criteria to be presented as discontinued operations.

Upon closing, the transaction will result in the deconsolidation of the European major appliances business. In connection with the sale, we recorded a loss on disposal of \$1,521 million in the fourth quarter of 2022. The loss includes a write-down of the net assets of \$1,151 million of the disposal group to a fair value of \$139 million and also includes \$393 million of cumulative currency translation adjustments, \$98 million release of other comprehensive loss on pension and \$18 million of other transaction related costs. No goodwill is included in the disposal group. For additional information see Note 11 to the Consolidated Financial Statements.

Both Whirlpool and the post-closing controlling interest shareholder retain an option for Arcelik to purchase the remaining equity interest in a newly formed European appliance company for fair value, which could be material to the financial statements of the Company, depending on the performance of the business.

The following table presents the carrying amounts of the major classes of the disposal group's assets and liabilities as of December 31, 2022 and 2021, respectively.



NOTES TO THE CONSOLIDATED FINANCIAL STATEMENTS - (CONTINUED)

		December 3 ⁻		1,	
Millions of dollars			2022	2021	
Carrying amounts of major c	lasses of assets				
Current Assets					
Cash and cash equivalents		\$	94 \$	507	
Accounts receivable, net of a	Illowance of \$32 and \$32, respectively		667	835	
Inventories			650	739	
Prepaid and other current as	sets		145	231	
Total current assets			1,556	2,312	
Property, net of accumulated d	epreciation of \$1,648 and \$1,842, respectively		822	895	
Right of use assets			163	173	
Goodwill			_	296	
Other intangibles, net of accum	nulated amortization of \$141 and \$145, respectively		279	420	
Deferred income taxes			610	559	
Other noncurrent assets			17	29	
Total noncurrent assets			1,891	2,372	
Total assets		\$	3,447 \$	4,684	
Carrying amounts of major c	lasses of liabilities				
Current liabilities					
Accounts payable		\$	1,394 \$	1,769	
Accrued expenses			152	163	
Accrued advertising and pror	notions		172	248	
Employee compensation			107	158	
Notes payable			3	4	
Other current liabilities			125	140	
Total current liabilities			1,953	2,482	
Noncurrent liabilities					
Long-term debt			2	4	
Pension benefits			122	229	
Lease liabilities			131	137	
Other noncurrent liabilities			88	73	
Total noncurrent liabilities			343	443	
Total liabilities		\$	2,296 \$	2,925	
Total net assets of the dispos	sal group classified as held for sale	\$	1,151		
Assets held for sale	Fair value of interest retained	\$	139		
Liabilities held for sale	Cumulative currency translation adjustment and Other comprehensive loss on pension	\$	490		
	· · · ·				

The following table summarizes European major appliances business' earnings (loss) available to Whirlpool before income taxes for the twelve months ended December 31, 2022, 2021 and 2020, respectively:

	Twelve Months Ended December 31,				
in millions	2022	2021	2020		
Earnings (loss) before income taxes	\$(106)	\$(46)	\$(111)		

Earnings (loss) before income taxes excludes intercompany other income and expense which eliminates at Total Whirlpool level. Additionally, the EMEA operating segment includes other businesses which are not classified as held for sale.

InSinkErator Acquisition

On August 7, 2022, the Company entered into an Asset and Stock Purchase Agreement (the "Purchase Agreement") with Emerson Electric Co. ("Emerson") to purchase Emerson's InSinkErator business, a manufacturer of food waste disposers and instant hot water dispensers for home and commercial use, for a purchase price of \$3 billion in cash, subject to customary adjustments.

On October 31, 2022, we completed the acquisition of the InSinkErator business pursuant to the terms of the Purchase Agreement. We used the net proceeds from a \$2.5 billion borrowing under our delayed draw term loan facility and \$500 million of cash on hand to fund the acquisition. See Note 7 to the Consolidated Financial Statements for additional information about the term loan facility.

We believe that the acquisition is an accelerator of our ongoing portfolio transformation and aligned with our stated goals of investing in high-growth and high-margin businesses.

Purchase Price Allocation

The acquisition has been accounted for as a business combination under the acquisition method of accounting. This requires allocation of the purchase price to the estimated fair values of the identifiable assets acquired and liabilities assumed, including goodwill and other intangible assets. The Company is in the process of finalizing third-party valuations for the preliminary purchase price allocation which are subject to change. The Company expects to finalize purchase accounting adjustments as soon as practicable, but no later than one year from the acquisition date.

The following table presents the preliminary allocation of purchase price related to the InSinkErator acquisition, as of the acquisition date October 31, 2022:



NOTES TO THE CONSOLIDATED FINANCIAL STATEMENTS - (CONTINUED)

(in millions)	Amount
Cash and cash equivalents	\$ 7
Receivables, net	74
Inventories	93
Other current assets	1
Property, plant and equipment, net	174
Goodwill	1,137
Other intangible assets	1,630
Other assets	11
Accounts payable	49
Accrued expenses	26
Other current liabilities	34
Deferred income taxes	1
Other long-term liabilities	 10
Total Estimated Purchase Consideration	\$ 3,007

The estimated useful lives of the intangible assets acquired are based on our historical experience and expectations as to the duration of time we expect to realize benefits from those assets. The estimated fair value of the identifiable intangible assets acquired, their useful life and the related valuation methodology are as follows:

Millions of dollars	Prelimina	ary Fair Value	Estimated Useful Life	Valuation Methodology
Preliminary fair value of intangible assets acquired:				
Trademarks	\$	1,300	Indefinite	Relief-from-royalty
		000		Multi-period excess earnings /
Customer relationships		330	16 years	with and without method
Intangible assets acquired	\$	1,630		

For additional information see Note 11 to the Consolidated Financial Statements.

The majority of the intangible asset valuation relates to the *InSinkErator* brand, which is an indefinite lived intangible. The Company's preliminary assessment as to trademarks having an indefinite life was based on a number of factors, including the competitive environment, market share, brand reputation for quality and performance and product life cycles. The customer relationship intangibles of InSinkErator were mainly allocated to its traditional trade distributors, which have an estimated useful life of up to 16 years based on low historical and projected customer attrition rates among its retailers. The finite-lived intangible assets will be amortized using a straight-line method.

The results of InSinkErator's operations that have been included in our Consolidated Statements of Income (Loss) from the acquisition date through December 31, 2022 are as follows:

Millions of dollars	December 31, 2022	
	December 31, 2022	
Net Sales	\$	93
Earnings before income taxes		4
Net Earnings	\$	3

Goodwill of \$1.1 billion which is not deductible for tax purposes, arose from this transaction and is allocated to the North America reportable segment, and consists of expected future economic benefits that will arise from expected future product sales, value creation opportunities, operating efficiencies and other synergies that might result from the acquisition. The allocation has been made on the basis that the anticipated synergies identified will primarily benefit this reportable segment.

During the year ended December 31, 2022, we incurred transaction and other costs in connection with the acquisition of approximately \$44 million which are included in Selling, general and administrative expense in our Consolidated Statement of Income (Loss).

Pro Forma Financial Information

The following table provides pro forma results of Whirlpool's operations for the years ended December 31, 2022 and 2021, as if InSinkErator had been acquired as of January 1, 2021. The pro forma results are not necessarily indicative of the results that would have occurred if the acquisition had occurred on the dates indicated or that may result in the future.

		Year ended December 31,			
Millions of dollars		2022		2021	
Net Sales	:	\$	20,246	\$	22,565
Net earnings available to Whirlpool		\$	(1,493)	\$	1,716

These pro forma amounts have been calculated applying the company's accounting policies and making certain adjustments, which primarily include: (i) depreciation adjustments relating to fair value step-ups to property, plant and equipment; (ii) amortization adjustments relating to fair value estimates of acquired intangible assets; (iii) incremental interest expense associated with the \$2.5 billion term loan borrowing to fund the acquisition and amortization of related debt issuance costs; and (iv) transaction and debt financing related costs of approximately \$44 million recorded in selling, general and administrative expense. Pro forma results do not include any anticipated cost savings or other effects of the integration of the acquisition.

Russia Sale Transaction

On June 27, 2022, Whirlpool EMEA SpA, a subsidiary of the Company, entered into a share purchase agreement to sell the Company's Russian business to Arçelik A.Ş. ("Arcelik"), subject to customary conditions at closing. The sale included the entirety of the Company's operations in Russia, including the Company's manufacturing facility in Lipetsk, Russia, and the sales organization in Moscow, Russia, as well as sales operations in Kazakhstan and other select CIS countries.

On August 31, 2022, we completed the sale to Arcelik. The consideration includes contingent consideration based on future business and other conditions of the Russian operations. We will recognize the benefit of the contingent consideration when received due to the uncertainty in the Russian marketplace. Additionally, the contingent consideration is subject to a cap based on the agreed net asset value of the Russian business of €261 million at closing (approximately \$262 million at August 31, 2022).

In connection with the sale, we recorded a loss on disposal of \$346 million in the second quarter of 2022. The loss includes a charge of \$333 million for the write-down of the net assets of the disposal group to fair value and \$13 million of cumulative currency translation adjustments. On the closing date of August 31, 2022, we recorded an immaterial adjustment to the final loss amount, resulting in a total loss of \$348 million for the nine months ended September 30, 2022.

The Russia business was reported within our EMEA reportable segment and met the criteria for held for sale accounting during the second quarter of 2022. The operations of Russia did not meet the criteria to be presented as discontinued operations. Earnings before income taxes for Russia were not material for the periods presented.

For additional information see Note 11 to the Consolidated Financial Statements.



Whirlpool China Divestment

On August 25, 2020, Guangdong Galanz Household Appliances Manufacturing Co., Ltd. ("Galanz") announced its intention to pursue a tender offer for majority control of Whirlpool China Co. Ltd. ("Whirlpool China"), a majority-owned subsidiary of the Company with shares listed on the Shanghai Stock Exchange. In its announcement, Galanz noted that it expected to offer RMB 5.23 per share (approximately \$0.76 per share as of August 25, 2020) to obtain no less than 51% and no more than 61% of Whirlpool China's outstanding shares. This share price offer was equal to the daily weighted average trading price for Whirlpool China stock over the 30 trading days prior to the announcement.

In the first quarter of 2021, our Board of Directors approved the sale of Whirlpool China, which was reported within our Asia reportable segment and met the criteria for held for sale accounting during the first quarter of 2021. The operations of Whirlpool China did not meet the criteria to be presented as discontinued operations.

On May 6, 2021, the tender offer was completed and the share transfer was executed for a consideration of RMB 1.25 billion (approximately \$193 million on the date of completion). Subsequent to the share transfer, the Company holds an equity interest of 20% in Whirlpool China.

In connection with the sale, we recorded a gain, net of transaction and other costs, of \$284 million during the second quarter of 2021. The gain on sale is equal to the difference between the total transaction amount and carrying value of Whirlpool China, which includes \$74 million of cumulative foreign currency translation adjustments and \$80 million of goodwill allocated to the disposal group. The total transaction amount includes \$193 million of consideration received from the sale of Whirlpool China shares, \$214 million for the fair value of the interest retained and the \$783 million carrying value of the equity interest in Whirlpool China. The fair value of the interest retained was based on the ownership amount and the stock price of Whirlpool China as of the closing date of the transaction and we account for the remaining minority interest under the equity method of accounting as of June 30, 2021.

Earnings before income taxes prior to the share transfer of Whirlpool China were not material to the Company for the periods presented.

Turkey Subsidiary Divestment

On May 17, 2021, we entered into a share transfer agreement with Arcelik to sell our Turkish subsidiary for a cash purchase price of €78 million (approximately \$93 million as of June, 30 2021), subject to customary adjustments at closing.

On June 30, 2021, we completed the sale of the Turkish subsidiary. In connection with the sale, we recorded a loss on disposal of \$164 million as of June 30, 2021. The loss includes a charge of \$40 million for the write-down of the assets of the disposal group to fair value and allocated goodwill, and \$124 million of cumulative foreign currency translation adjustments included in the carrying amount of the disposal group. During the third quarter of 2021, amounts for working capital and other customary post-closing adjustments were finalized and an additional \$13 million loss related to the sale of business was recorded.

The Turkish subsidiary, whose primary asset was a manufacturing plant, was reported within our EMEA reportable segment. The operations of Turkey did not meet the criteria to be presented as discontinued operations. Earnings before income taxes for Turkey were not material for the periods presented.

See Note 11 to the Consolidated Financial Statements for additional information.

ITEM 9. CHANGES IN AND DISAGREEMENTS WITH ACCOUNTANTS ON ACCOUNTING AND FINANCIAL DISCLOSURE

None.

ITEM 9A. CONTROLS AND PROCEDURES

Disclosure controls and procedures. Whirlpool maintains disclosure controls and procedures (as defined in Rule 13a-15(e) of the Securities Exchange Act of 1934, as amended (the "Securities Exchange Act")) that are designed to provide reasonable assurance that information required to be disclosed in our filings under the Securities Exchange Act is recorded, processed, summarized, and reported within the periods specified in the rules and forms of the SEC and that such information is accumulated and communicated to Whirlpool's management, including its Chief Executive Officer and Chief Financial Officer, as appropriate, to allow timely decisions regarding required disclosure.

Prior to filing this report, we completed an evaluation under the supervision and with the participation of Whirlpool management, including the Chief Executive Officer and Chief Financial Officer, of the effectiveness of the design and operation of our disclosure controls and procedures as of December 31, 2022. Based on this evaluation, the Chief Executive Officer and Chief Financial Officer concluded that our disclosure controls and procedures were effective at the reasonable assurance level as of December 31, 2022.

Management's annual report on internal control over financial reporting. Pursuant to Section 404 of the Sarbanes-Oxley Act of 2002 and the rules and regulations adopted pursuant thereto, we included a report of management's assessment of the effectiveness of our internal control over financial reporting as part of this report. Management's report is included on page <u>134</u> of this report under the caption entitled "Management's Report on Internal Control Over Financial Reporting" and is incorporated herein by reference.

Our internal control over financial reporting as of December 31, 2022 has been audited by Ernst & Young LLP, an independent registered public accounting firm, as stated in their report, which is included on page <u>135</u> of this report under the caption entitled "Report of Independent Registered Public Accounting Firm" and is incorporated herein by reference.

There were no changes in our internal control over financial reporting during the year ended December 31, 2022 that have materially affected, or are reasonably likely to materially affect, our internal control over financial reporting.

ITEM 9B. OTHER INFORMATION

None.

ITEM 9C. DISCLOSURE REGARDING FOREIGN JURISDICTIONS THAT PREVENT INSPECTIONS

Not Applicable.

PART III

ITEM 10. DIRECTORS, EXECUTIVE OFFICERS AND CORPORATE GOVERNANCE

Information regarding our executive officers is included in ITEM 1 of PART I of this report under "Information About Our Executive Officers."

Information regarding the background of the directors, matters related to the Audit Committee, and the process by which our shareholders may recommend nominees to our Board of Directors can be found under the captions "Directors and Nominees for Election as Directors," "Board of Directors and Corporate Governance - Board of Directors and Committees," and "Board of Directors and Corporate Governance - Director Nominations by Stockholders" in the proxy statement, which will be filed pursuant to SEC Regulation 14A not later than 120 days after the end of the Company's fiscal year ended December 31, 2022 ("Proxy Statement").

We have adopted a code of ethics that applies to all of our employees, officers and directors, including our principal executive officer, principal financial officer and principal accounting officer. The text of our code of ethics, titled "Our Integrity Manual", is posted on our website at whirlpoolcorp.com/ethics. Whirlpool intends to disclose future amendments to, or waivers from, certain provisions of the code of ethics for executive officers and directors on this website within four business days following the date of such amendment or waiver. Stockholders may request a free copy of Our Integrity Manual from:

Investor Relations Whirlpool Corporation 2000 North M-63 Mail Drop 2609 Benton Harbor, MI 49022-2692 Email: investor_relations@whirlpool.com

Whirlpool has also adopted Corporate Governance Guidelines and written charters for its Audit, Finance, Human Resources and Corporate Governance and Nominating Committees, all of which are posted on our website: whirlpoolcorp.com (scroll to the bottom of the main page and click on "Policies.") Stockholders may request a free copy of the charters and guidelines from the address or email address set forth above.

ITEM 11. EXECUTIVE COMPENSATION

Information regarding compensation of our executive officers and directors can be found under the captions "Non-employee Director Compensation," "Compensation Discussion and Analysis," "2022 Executive Compensation Tables," "Pay Ratio Disclosure,""Compensation Risk Assessment," and "Human Resources Committee Interlocks and Insider Participation" in the Proxy Statement, which is incorporated herein by reference. See also the information under the caption "Human Resources Committee Report" in the Proxy Statement, which is incorporated herein by reference; however, such information is only "furnished" hereunder and not deemed "soliciting material" or "filed" with the SEC or subject to Regulation 14A or 14C or to the liabilities of Section 18 of the Securities Exchange Act of 1934.

ITEM 12. SECURITY OWNERSHIP OF CERTAIN BENEFICIAL OWNERS AND MANAGEMENT AND RELATED STOCKHOLDER MATTERS

Information regarding the security ownership of any person that we know to beneficially own more than 5% of Whirlpool stock and by each Whirlpool director, each Whirlpool named executive officer, and all directors and executive officers as a group, can be found under the captions "Security Ownership" and "Beneficial Ownership" in the Proxy Statement, which is incorporated herein by reference. Information relating to securities authorized under equity compensation plans can be found under the caption "Equity Compensation Plan Information" in the Proxy Statement, which is incorporated herein by reference.

ITEM 13. CERTAIN RELATIONSHIPS AND RELATED TRANSACTIONS, AND DIRECTOR INDEPENDENCE

Information regarding certain relationships and related transactions (if any) and the independence of Whirlpool's directors, can be found under the captions "Related Person Transactions" and "Board of Directors and Corporate Governance - Board of Directors and Committees" in the Proxy Statement, which is incorporated herein by reference.

ITEM 14. PRINCIPAL ACCOUNTANT FEES AND SERVICES

Information regarding our auditors and the Audit Committee's pre-approval policies can be found under the caption "Matters Relating to Independent Registered Public Accounting Firm" in the Proxy Statement, which is incorporated herein by reference.

PART IV

ITEM 15. EXHIBITS, FINANCIAL STATEMENT SCHEDULES

(a) The following documents are filed as a part of this report:

1. Financial statements	
	PAGE
Consolidated Statements of Income (Loss)	<u>57</u>
Consolidated Statements of Comprehensive Income (Loss)	<u>58</u>
Consolidated Balance Sheets	<u>59</u>
Consolidated Statements of Cash Flows	<u>60</u>
Consolidated Statements of Changes in Stockholders' Equity	<u>61</u>
Notes to the Consolidated Financial Statements	<u>62</u>
Report by Management on the Consolidated Financial Statements	<u>133</u>
Report of Independent Registered Public Accounting Firm	<u>135</u>

2. Financial Statement Schedules - "Schedule II - Valuation and Qualifying Accounts" is contained on page <u>140</u> of this report. Certain schedules for which provisions are made in the applicable accounting regulations of the Securities and Exchange Commission are not required under the related instructions or are inapplicable, and therefore have been omitted.

(b) The exhibits listed in the "Exhibit Index" is contained on page 125 of this report.

(c) Individual financial statements of the registrant's affiliated foreign companies, accounted for by the equity method, have been omitted since no such company individually constitutes a significant subsidiary.

ITEM 16. Form 10-K Summary

None.

ANNUAL REPORT ON FORM 10-K ITEMS 15(a)(3) and 15(b) EXHIBIT INDEX YEAR ENDED DECEMBER 31, 2022

The following exhibits are submitted herewith or incorporated herein by reference in response to Items 15(a)(3) and 15(b). Each exhibit that is considered a management contract or compensatory plan or arrangement required to be filed pursuant to Item 15(a)(3) of Form 10-K is identified by a "(Z)."

Number and Description of Exhibit

2(i)**	Purchase Agreement dated April 24, 2018 by and among Whirlpool Corporation, certain subsidiaries thereof, and Nidec Corporation [Incorporated by reference from Exhibit 2.1 to the Company's Form 8-K (Commission file number 1-3932) filed on April 24, 2018]
2(ii)**	Amendment dated May 3, 2019 to Purchase Agreement dated April 24, 2018 by and among Whirlpool Corporation, certain subsidiaries thereof, and Nidec Corporation [Incorporated by reference from Exhibit 2.1 to the Company's Form 10-Q (Commission file number 1-3932) for the quarter ended June 30, 2019]
2(iii)**	Asset and Stock Purchase Agreement between Emerson Electric Co. and Whirlpool Corporation, dated August 7, 2022 [Incorporated by reference from Exhibit 2.1 to the Company's Form 8-K (Commission file number 1-3932) filed August 10, 2022]
2(iv)**	Contribution Agreement dated January 16, 2023 by and among Whirlpool Corporation, Whirlpool EMEA Holdings LLC, Arçelik A.Ş., Beko Europe B.V. and Ardutch B.V. [Incorporated by reference from Exhibit 2.1 to the Company's Form 8-K (Commission file number 1-3932) filed January 17, 2023]
3(i)	Restated Certificate of Incorporation of Whirlpool Corporation (amended and restated as of April 22, 2009) [Incorporated by reference from Exhibit 3.1 to the Company's Form 8-K (Commission file number 1-3932) filed on April 23, 2009]
3(ii)	By-Laws of Whirlpool Corporation (amended and restated effective October 18, 2016) [Incorporated by reference from Exhibit 3.2 to the Company's Form 8-K (Commission file number 1-3932) filed on October 21, 2016]
4(i)	The registrant hereby agrees to furnish to the Securities and Exchange Commission, upon request, a copy of instruments defining the rights of holders of each issue of long-term debt of the registrant and its subsidiaries.
4(ii)	Indenture dated as of April 15, 1990 between Whirlpool Corporation and Citibank, N.A. [Incorporated by reference from Exhibit 4(a) to the Company's Registration Statement on Form S-3 (Commission file number 33-40249) filed on May 6, 1991]
4(iii)	Indenture dated as of March 20, 2000 between Whirlpool Corporation and U.S. Bank, National Association (as successor to Citibank, N.A.) [Incorporated by reference from Exhibit 4(a) to the Company's Registration Statement on Form S-3 (Commission file number 333-32886) filed on March 21, 2000]
4(iv)	Indenture dated as of June 15, 1987 between Maytag Corporation and The First National Bank of Chicago [Incorporated by reference from Maytag Corporation's Quarterly Report on Form 10-Q (Commission file number 1-00655) for the quarter ended June 30, 1987]

4(v)	Ninth Supplemental Indenture dated as of October 30, 2001 between Maytag Corporation and Bank One, National Association [Incorporated by reference from Exhibit 4.1 to Maytag Corporation's Form 8-K (Commission file number 1-00655) filed on October 31, 2001]
4(vi)	Tenth Supplemental Indenture dated as of December 30, 2010, between Maytag Corporation, Whirlpool Corporation and The Bank of New York Mellon Trust Company, N.A. [Incorporated by reference from Exhibit 4(vi) to the Company's Annual Report on Form 10-K (Commission file number 1-3932) for the fiscal year ended December 31, 2010]
4(vii)	Indenture, dated November 2, 2016, among Whirlpool Finance Luxembourg S.à. r.l., Whirlpool Corporation and U.S. Bank National Association [Incorporated by reference from Exhibit 4.1 to the Company's Form 8-K (Commission file number 1-3932) filed on November 2, 2016]
4(viii)	Description of Whirlpool Corporation's securities [Incorporated by reference from Exhibit 4(viii) to the Company's Annual Report on Form 10-K (Commission file number 1-3932) for the fiscal year ended December 31, 2021]
4(ix)	Indenture, dated February 21, 2020, among Whirlpool EMEA Finance S.à. r.l., Whirlpool Corporation and U.S. National Bank Association [Incorporated by reference from Exhibit 4.1 to the Company's Form 8-K (Commission file number 1-3932) filed on February 21, 2020].
10(i)(a)	Fifth Amended and Restated Long Term Credit Agreement dated as of May 3, 2022 among Whirlpool Corporation, the other borrowers party thereto, the lenders party thereto, JPMorgan Chase Bank, N.A., as Administrative Agent, Citibank, N.A., as Syndication Agent, and BNP Paribas, Mizuho Bank, Ltd. and Wells Fargo Bank, National Association, as Documentation Agents [Incorporated by reference from Exhibit 10.1 to the Company's Form 10-Q (Commission file number 1-3932) for the quarter ended June 30, 2022]
10(i)(b)	Term Loan Agreement dated as of September 23, 2022 among Whirlpool Corporation, Sumitomo Mitsui Banking Corporation, as Administrative Agent and Syndication Agent and as lender, and certain other financial institutions [Incorporated by reference from Exhibit 10.2 to the Company's Form 10-Q (Commission file number 1-3932) for the quarter ended September 30, 2022]
10(iii)(a)	<u>Whirlpool Corporation Nonemployee Director Stock Ownership Plan (amended as of February 16, 1999, effective April 20, 1999)</u> (Z) [Incorporated by reference from Exhibit A to the Company's Proxy Statement (Commission file number 1-3932) for the 1999 annual meeting of stockholders]
10(iii)(b)	Whirlpool Corporation Charitable Award Contribution and Additional Life Insurance Plan for Directors (effective April 20, 1993) (Z) [Incorporated by reference from Exhibit 10(iii)(p) to the Company's Annual Report on Form 10-K (Commission file number 1-3932) for the fiscal year ended December 31, 1994]
10(iii)(c)	Whirlpool Corporation Deferred Compensation Plan for Directors (as amended effective January 1, 1992 and April 20, 1993) (Z) [Incorporated by reference from Exhibit 10(iii)(f) to the Company's Annual Report on Form 10-K (Commission file number 1-3932) for the fiscal year ended December 31, 1993]

10(iii)(d)	<u>Whirlpool Corporation Deferred Compensation Plan II for Non-Employee Directors (as amended and restated, effective January 1, 2009) (Z) [Incorporated by reference from Exhibit 10(iii)(e) to the Company's Annual Report on Form 10-K (Commission file number 1-3932) for the fiscal year ended December 31, 2008]</u>
10(iii)(e)	Whirlpool Corporation Nonemployee Director Equity Plan (effective January 1, 2005) (Z) [Incorporated by reference from Exhibit 99.1 to the Company's Form 8-K (Commission file number 1-3932) filed on April 21, 2005]
10(iii)(f)	Amendment of the Whirlpool Corporation Nonemployee Director Equity Plan (effective January 1, 2008) (Z) [Incorporated by reference to Exhibit 10(iii)(a) to the Company's Quarterly Report on Form 10-Q (Commission file number 1-3932) filed on April 24, 2008]
10(iii)(g)	Nonemployee Director Stock Option Form of Agreement (Z) [Incorporated by reference from Exhibit 10(iii)(b) to the Company's Quarterly Report on Form 10-Q (Commission file number 1-3932) filed on April 24, 2008]
10(iii)(h)	Nonemployee Director Stock Option Form of Agreement (Z) [Incorporated by reference from Exhibit 10.2 to the Company's Form 8- K (Commission file number 1-3932) filed on April 26, 2010]
10(iii)(i)	Retention Agreement dated August 17, 2022 between Whirlpool Corporation and Gilles Morel [Incorporated by reference from Exhibit 10.1 to the Company's Form 10-Q (Commission file number 1-3932) for the quarter ended September 30, 2022]
10(iii)(j)	Omnibus Equity Plans 409A Amendment (effective December 19, 2008) (Z) [Incorporated by reference from Exhibit 10(iii)(n) to the Company's Annual Report on Form 10-K (Commission file number 1-3932) for the fiscal year ended December 31, 2008]
10(iii)(k)	Whirlpool Corporation 2010 Omnibus Stock and Incentive Plan (Z) [Incorporated by reference from Exhibit 10.1 to the Company's Form 8-K (Commission file number 1-3932) filed on April 26, 2010]
10(iii)(I)	Whirlpool Corporation Amended and Restated 2010 Omnibus Stock and Incentive Plan (Z) [Incorporated by reference from Exhibit 10.1 to the Company's Registration Statement on Form S-8 (Commission file number 333-187948) filed on April 16, 2013]
10(iii)(m)	Form of Agreement for the Whirlpool Corporation Career Stock Grant Program (pursuant to one or more of Whirlpool's Omnibus Stock and Incentive Plans) (Z) [Incorporated by reference from Exhibit 10(iii)(q) to the Company's Annual Report on Form 10-K (Commission file number 1-3932) for the fiscal year ended December 31, 1995]
10(iii)(n)	Form of Amendment to Whirlpool Corporation Career Stock Grant Agreement (Z) [Incorporated by reference from Exhibit 10(iii)(p) to the Company's Annual Report on Form 10-K (Commission file number 1-3932) for the fiscal year ended December 31, 2008]
10(iii)(o)	Form of Stock Option Grant Document for the Whirlpool Corporation Stock Option Program (pursuant to one or more of Whirlpool's Omnibus Stock and Incentive Plans)(Rev. 02/17/04). (Z) [Incorporated by reference from Exhibit 10(i) to the Company's Form 8-K (Commission file number 1-3932) filed on January 25, 2005]

10(iii)(p)	Form of Restricted Stock Unit Agreement (pursuant to one or more of Whirlpool's Omnibus Stock and Incentive Plans) (Z) [Incorporated by reference from Exhibit 10.1 to the Company's Form 8-K (Commission file number 1-3932) filed on June 21, 2010]
10(iii)(q)	Whirlpool Corporation 2010 Omnibus Stock and Incentive Plan Restricted Stock Unit Award (Z) [Incorporated by reference from Exhibit 10(iii)(a) to the Company's Form 10-Q (Commission file number 1-3932) for the quarter ended March 31, 2011]
10(iii)(r)	Whirlpool Corporation 2010 Omnibus Stock and Incentive Plan Strategic Excellence Program Performance Unit Award (Z) [Incorporated by reference from Exhibit 10(iii)(b) to the Company's Form 10-Q (Commission file number 1-3932) for the quarter ended March 31, 2011]
10(iii)(s)	Whirlpool Corporation 2010 Omnibus Stock and Incentive Plan Strategic Excellence Program Stock Option Grant (Z) [Incorporated by reference from Exhibit 10(iii)(c) to the Company's Form 10-Q (Commission file number 1-3932) for the quarter ended March 31, 2011]
10(iii)(t)	Whirlpool Corporation 2010 Omnibus Stock and Incentive Plan Strategic Excellence Program Restricted Stock Unit Award (Z). [Incorporated by reference from Exhibit 10(iii)(d) to the Company's Form 10-Q (Commission file number 1-3932) for the quarter ended March 31, 2011]
10(iii)(u)	Whirlpool Corporation 2010 Omnibus Stock and Incentive Plan Strategic Excellence Program Stock Option Grant Document (Z) [Incorporated by reference from Exhibit 10(iii)(a) to the Company's form 10-Q (Commission file number 1-3932) for the quarter ended March 31, 2012]
10(iii)(v)	Whirlpool Corporation 2010 Omnibus Stock and Incentive Plan Strategic Excellence Program Performance Restricted Stock Unit / Performance Unit Grant Document (Z) [Incorporated by reference from Exhibit 10(iii)(b) to the Company's form 10-Q (Commission file number 1-3932) for the quarter ended March 31, 2012]
10(iii)(w)	Whirlpool Corporation Amended and Restated 2010 Omnibus Stock and Incentive Plan Strategic Excellence Program Performance Unit Award for Executive Chairman (Z).[Incorporated by reference from Exhibit 10.2 to the Company's Form 10-Q (Commission file number 1-3932) for the quarter ended March 31, 2018]
10(iii)(x)	Whirlpool Corporation 2018 Omnibus Stock and Incentive Plan (Z) [Incorporated by reference from Exhibit 10.1 to the Company's Form 8-K (Commission file number 1-3932) filed on April 18, 2018]
10(iii)(y)	Form of Compensation and Benefits Assurance Agreements (Z) [Incorporated by reference from Exhibit 10.1 to the Company's Form 8-K (Commission file number 1-3932) filed on August 23, 2010]
10(iii)(z)	Whirlpool Corporation Executive Deferred Savings Plan (as amended effective January 1, 1992) (Z) [Incorporated by reference from Exhibit 10(iii)(n) to the Company's Annual Report on Form 10-K (Commission file number 1-3932) for the fiscal year ended December 31, 1993]
10(iii)(aa)	Whirlpool Corporation Executive Deferred Savings Plan II (as amended and restated, effective January 1, 2009), including Supplement A, Whirlpool Executive Restoration Plan (as amended and restated, effective January 1, 2009) (Z) [Incorporated by reference from Exhibit 10(iii)(y) to the Company's Annual Report on Form 10-K (Commission file number 1-3932) for the fiscal year ended December 31, 2008]

10(iii)(bb)	Amendment to the Whirlpool Corporation Executive Deferred Savings Plan II (dated December 21, 2009) (Z) [Incorporated by reference from Exhibit 10(iii)(x) to the Company's Annual Report on Form 10-K (Commission file number 1-3932) for the fiscal year ended December 31, 2009]
10(iii)(cc)	Whirlpool Retirement Benefits Restoration Plan (as amended and restated effective January 1, 2009) (Z) [Incorporated by reference from Exhibit 10(iii)(dd) to the Company's Annual Report on Form 10-K (Commission file number 1-3932) for the fiscal year ended December 31, 2008]
10(iii)(dd)	Whirlpool Supplemental Executive Retirement Plan (as amended and restated, effective January 1, 2009) (Z) [Incorporated by reference from Exhibit 10(iii)(ee) to the Company's Annual Report on Form 10-K (Commission file number 1-3932) for the fiscal year ended December 31, 2008]
10(iii)(ee)	Whirlpool Corporation Form of Indemnity Agreement (Z) [Incorporated by reference from Exhibit 10.1 to the Company's Form 8-K (Commission file number 1-3932) filed on February 23, 2006]
10(iii)(ff)	Whirlpool Corporation Performance Excellence Plan (Z) [Incorporated by reference from Exhibit 10(iii)(a) to the Company's Quarterly Report on Form 10-Q (Commission file number 1-3932) for the quarter ended March 31, 2014]
10(iii)(gg)	Whirlpool Corporation 2014 Executive Performance Excellence Plan (Z) [Incorporated by reference from Exhibit 10.1 to the Company's Form 8-K (Commission file number 1-3932) filed on April 17, 2014]
10(iii)(hh)	Agreement dated May 1, 2012 by and between Whirlpool Corporation and Mr. João Carlos Costa Brega (Z) [Incorporated by reference from Exhibit 10(iii)(ii) to the Company's Annual Report on Form 10-K (Commission file number 1-3932) for the fiscal year ended December 31, 2015]
10(iii)(ii)	Permanent Employment Contract dated April 1, 2019, between Whirlpool EMEA S.p.A. and Gilles Morel (Z) [Incorporated by reference from Exhibit 10(iii)(ii) to the Company's Annual Report on Form 10-K (Commission file number 1-3932) for the fiscal year ended December 31, 2019]
10(iii)(jj)	Whirlpool Corporation 2018 Omnibus Stock and Incentive Plan Strategic Excellence Program Performance Restricted Stock Unit Award Document (Z) [Incorporated by reference from Exhibit 10.1 to the Company's Form 10-Q (Commission file number 1-3932) for the quarter ended March 31, 2019]
10(iii)(kk)	Whirlpool Corporation 2018 Omnibus Stock and Incentive Plan Strategic Excellence Program Stock Option Grant Document (Z) [Incorporated by reference from Exhibit 10.2 to the Company's Form 10-Q (Commission file number 1-3932) for the quarter ended March 31, 2019]
10(iii)(II)	Whirlpool Corporation 2018 Omnibus Stock and Incentive Plan Strategic Excellence Program Restricted Stock Unit Award Document (Z) [Incorporated by reference from Exhibit 10.3 to the Company's Form 10-Q (Commission file number 1-3932) for the quarter ended March 31, 2019]
10(iii)(mm)	Aircraft Time Sharing Agreement dated as of July 29, 2019 by and between Whirlpool Corporation and Marc Bitzer [Incorporated by reference from Exhibit 10.1 to the Company's Form 10-Q (Commission file number 1-3932) for the quarter ended September 30, 2019]

10(iii)(nn)	Amendment dated February 14, 2022 to the Whirlpool Corporation 2018 Omnibus Stock and Incentive Plan (Z) [Incorporated by reference from Exhibit 10.1 to the Company's Form 10-Q (Commission file number 1-3932) for the guarter ended March 31, 2022]
10(iii)(oo)	Whirlpool Corporation 2018 Omnibus Stock and Incentive Plan Strategic Excellence Program Performance Restricted Stock Unit Award Document (Z) [Incorporated by reference from Exhibit 10.2 to the Company's Form 10-Q (Commission file number 1-3932) for the quarter ended March 31, 2022]
10(iii)(pp)	Whirlpool Corporation 2018 Omnibus Stock and Incentive Plan Strategic Excellence Program Stock Option Award Document (Z) [Incorporated by reference from Exhibit 10.3 to the Company's Form 10-Q (Commission file number 1-3932) for the quarter ended March 31, 2022]
10(iii)(qq)	Amendment dated February 14, 2022 to the Whirlpool Corporation Executive Performance Excellence Plan (Z) [Incorporated by reference from Exhibit 10.4 to the Company's Form 10-Q (Commission file number 1-3932) for the quarter ended March 31, 2022]
10(iii)(rr)	Amendment dated February 14, 2022 to the Whirlpool Corporation Executive Deferred Savings Plan II (Z) [Incorporated by reference from Exhibit 10.5 to the Company's Form 10-Q (Commission file number 1-3932) for the quarter ended March 31, 2022]
10(iii)(ss)	Amendment dated February 14, 2022 to the Whirlpool Corporation Supplemental Executive Retirement Plan (Z) [Incorporated by reference from Exhibit 10.6 to the Company's Form 10-Q (Commission file number 1-3932) for the quarter ended March 31, 2022]
10(iii)(tt)*	Whirlpool Corporation Executive Deferred Savings Plan II (as amended and restated, effective January 1, 2023) (Z)
18.1	Letter from Ernst & Young LLP dated April 22, 2021 [Incorporated by reference from Exhibit 18.1 to the Company's Form 10-Q (Commission file number 1-3932) for the quarter ended March 31, 2021]
21*	List of Subsidiaries
22*	List of Guarantors and Subsidiary Issuers of Guaranteed Securities
23*	Consent of Independent Registered Public Accounting Firm
24*	Power of Attorney
31.1*	Certification of Chief Executive Officer, Pursuant to Section 302 of the Sarbanes-Oxley Act of 2002
31.2*	Certification of Chief Financial Officer, Pursuant to Section 302 of the Sarbanes-Oxley Act of 2002
32*	Certifications Pursuant to 18 U.S.C. Section 1350, as Adopted Pursuant to Section 906 of the Sarbanes-Oxley Act of 2002

- 101.INS* XBRL Instance Document the instance document does not appear in the Interactive Data File because its XBRL tags are embedded within the Inline XBRL document
- 101.SCH* Inline XBRL Taxonomy Extension Schema Document
- 101.CAL* Inline XBRL Taxonomy Extension Calculation Linkbase Document
- 101.DEF* Inline XBRL Taxonomy Extension Definition Linkbase Document
- 101.LAB* Inline XBRL Taxonomy Extension Label Linkbase Document
- 101.PRE* Inline XBRL Taxonomy Extension Presentation Linkbase Document
- 104* Cover Page Interactive Data File (formatted as Inline XBRL and contained in Exhibit 101)

* Filed Herewith

** Schedules (or similar attachments) have been omitted pursuant to Item 601(a)(5) of Regulation S-K. The Company will furnish supplementally copies of such omitted schedules (or similar attachments) to the Securities and Exchange Commission upon request.

SIGNATURES

Pursuant to the requirements of Section 13 or 15(d) of the Securities Exchange Act of 1934, the registrant has duly caused this report to be signed on its behalf by the undersigned, thereunto duly authorized.

WHIRLPOOL CORPORATION (Registrant) By:

/s/ JAMES W. PETERS James W. Peters

February 10, 2023

Executive Vice President and Chief Financial Officer

Pursuant to the requirements of the Securities Exchange Act of 1934, this report has been signed below by the following persons on behalf of the registrant and in the capacities and on the date indicated.

	Signature	Title	
	/s/ MARC R. BITZER	Chairman of the Board, President and Chief Executive Officer	
	Marc R. Bitzer	(Principal Executive Officer)	
	/s/ JAMES W. PETERS	Executive Vice President and Chief Financial Officer	
	James W. Peters	(Principal Financial Officer)	
	/s/ CHRISTOPHER S. CONLEY	Vice President and Corporate Controller	
	Christopher S. Conley	(Principal Accounting Officer)	
	SAMUEL R. ALLEN*	Director	
	Samuel R. Allen		
	GREG CREED*	Director	
	Greg Creed		
	GARY T. DICAMILLO*	Director	
	Gary T. DiCamillo		
	DIANE M. DIETZ*	Director	
	Diane M. Dietz		
	GERRI T. ELLIOTT*	Director	
	Gerri T. Elliott		
	JENNIFER A. LACLAIR*	Director	
	Jennifer A. LaClair		
	JOHN D. LIU*	Director	
	John D. Liu		
	JAMES M. LOREE*	Director	
	James M. Loree		
	HARISH MANWANI*	Director	
	Harish Manwani		
	PATRICIA K. POPPE*	Director	
	Patricia K. Poppe		
	LARRY O. SPENCER*	Director	
	Larry O. Spencer		
	MICHAEL D. WHITE*	Director	
	Michael D. White		
*By:	/s/ JAMES W. PETERS	Attorney-in-Fact	February 10, 2023
	James W. Peters		

REPORT BY MANAGEMENT ON THE CONSOLIDATED FINANCIAL STATEMENTS

The management of Whirlpool Corporation has prepared the accompanying financial statements. The financial statements have been audited by Ernst & Young LLP, an independent registered public accounting firm, whose report, based upon their audits, expresses the opinion that these financial statements present fairly the consolidated financial position, statements of income and cash flows of Whirlpool and its subsidiaries in accordance with accounting principles generally accepted in the United States. Their audits are conducted in conformity with the auditing standards of the Public Company Accounting Oversight Board (United States).

The financial statements were prepared from the Company's accounting records, books and accounts which, in reasonable detail, accurately and fairly reflect all material transactions. The Company maintains a system of internal controls designed to provide reasonable assurance that the Company's books and records, and the Company's assets are maintained and accounted for, in accordance with management's authorizations. The Company's accounting records, compliance with policies and internal controls are regularly reviewed by an internal audit staff.

The audit committee of the Board of Directors of the Company is composed of six independent directors who, in the opinion of the board, meet the relevant financial experience, literacy, and expertise requirements. The audit committee provides independent and objective oversight of the Company's accounting functions and internal controls and monitors (1) the integrity of the Company's financial statements, (2) the Company's compliance with legal and regulatory requirements, (3) the independent registered public accounting firm's qualifications and independence, and (4) the performance of the Company's internal audit function and independent registered public accounting firm. In performing these functions, the committee has the responsibility to review and discuss the annual audited financial statements and quarterly financial statements and related reports with management and the independent registered public accounting firm, including the Company's disclosures under "Management's Discussion and Analysis of Financial Condition and Results of Operations," to monitor the adequacy of financial disclosure. The committee also has the responsibility to review and approve all audit engagement fees and terms and pre-approve the nature, extent, and cost of all non-audit services provided by the independent registered public accounting firm.

/s/ JAMES W. PETERS

James W. Peters Executive Vice President and Chief Financial Officer February 10, 2023

MANAGEMENT'S REPORT ON INTERNAL CONTROL OVER FINANCIAL REPORTING

The management of Whirlpool Corporation is responsible for establishing and maintaining adequate internal control over financial reporting as defined in Rules 13a - 15(f) and 15d - 15(f) under the Securities Exchange Act of 1934. Whirlpool's internal control system is designed to provide reasonable assurance to Whirlpool's management and board of directors regarding the reliability of financial reporting and the preparation and fair presentation of published financial statements.

All internal control systems, no matter how well designed, have inherent limitations. Therefore, even those systems determined to be effective can provide only reasonable assurance with respect to financial statement preparation and presentation.

The management of Whirlpool assessed the effectiveness of Whirlpool's internal control over financial reporting as of December 31, 2022. In making this assessment, it used the criteria set forth by the Committee of Sponsoring Organizations of the Treadway Commission (COSO) in Internal Control —Integrated Framework (2013 Framework). Based on the assessment and those criteria, management believes that Whirlpool maintained effective internal control over financial reporting as of December 31, 2022.

Management's assessment of internal control over financial reporting as of December 31, 2022 excludes the internal control over financial reporting related to InSinkErator (acquired in the fourth quarter of 2022), which is included in the 2022 consolidated financial statements of Whirlpool Corporation. InSinkErator's total assets, excluding goodwill and intangibles, represented approximately 2% of our total assets at December 31. 2022. InSinkErator's total revenues since the acquisition date represented less than 1% of our total consolidated revenues for the year ended December 31, 2022.

Whirlpool's independent registered public accounting firm has issued an audit report on its assessment of Whirlpool's internal control over financial reporting. This report appears on page <u>139</u>.

/s/ MARC R. BITZER

Marc R. Bitzer Chairman of the Board, President and Chief Executive Officer February 10, 2023 /s/ JAMES W. PETERS

James W. Peters Executive Vice President and Chief Financial Officer February 10, 2023

REPORT OF INDEPENDENT REGISTERED PUBLIC ACCOUNTING FIRM

To the Shareholders and Board of Directors of Whirlpool Corporation

Opinion on the Financial Statements

We have audited the accompanying consolidated balance sheets of Whirlpool Corporation (the Company) as of December 31, 2022 and 2021, the related consolidated statements of income (loss), comprehensive income (loss), stockholders' equity and cash flows for each of the three years in the period ended December 31, 2022, and the related notes and financial statement schedule listed in the index at Item 15(a) (collectively referred to as the "consolidated financial statements"). In our opinion, the consolidated financial statements present fairly, in all material respects, the consolidated financial position of the Company at December 31, 2022 and 2021, and the consolidated results of its operations and its cash flows for each of the three years in the period ended December 31, 2022, in conformity with U.S. generally accepted accounting principles.

We also have audited, in accordance with the standards of the Public Company Accounting Oversight Board (United States) (PCAOB), the Company's internal control over financial reporting as of December 31, 2022, based on criteria established in Internal Control-Integrated Framework issued by the Committee of Sponsoring Organizations of the Treadway Commission (2013 framework) and our report dated February 10, 2023 expressed an unqualified opinion thereon.

Basis for Opinion

These financial statements are the responsibility of the Company's management. Our responsibility is to express an opinion on the Company's financial statements based on our audits. We are a public accounting firm registered with the PCAOB and are required to be independent with respect to the Company in accordance with the U.S. federal securities laws and the applicable rules and regulations of the Securities and Exchange Commission and the PCAOB.

We conducted our audits in accordance with the standards of the PCAOB. Those standards require that we plan and perform the audit to obtain reasonable assurance about whether the financial statements are free of material misstatement, whether due to error or fraud. Our audits included performing procedures to assess the risks of material misstatement of the financial statements, whether due to error or fraud, and performing procedures that respond to those risks. Such procedures included examining, on a test basis, evidence regarding the amounts and disclosures in the financial statements. Our audits also included evaluating the accounting principles used and significant estimates made by management, as well as evaluating the overall presentation of the financial statements. We believe that our audits provide a reasonable basis for our opinion.

Critical Audit Matters

The critical audit matters communicated below are matters arising from the current period audit of the consolidated financial statements that were communicated or required to be communicated to the audit committee and that: (1) relate to accounts or disclosures that are material to the consolidated financial statements and (2) involved our especially challenging, subjective or complex judgments. The communication of critical audit matters does not alter in any way our opinion on the consolidated financial statements, taken as a whole, and we are not, by communicating the critical audit matters below, providing separate opinions on the critical audit matters or on the accounts or disclosures to which they relate.



Valuation of Maytag and JennAir Indefinite Lived Intangible Assets

Description of the Matter	At December 31, 2022, the balance of the Maytag and JennAir indefinite lived intangible assets was \$1 billion and \$304 million, respectively. As discussed in Note 1, Note 6, and Note 11 to the consolidated financial statements, indefinite lived intangible assets are tested for impairment at least annually or when impairment indicators are present at the intangible asset level.
	Auditing management's assessment of the estimated fair value of the Maytag and JennAir indefinite lived intangible assets was complex and required the involvement of valuation specialists due to the judgmental nature of the assumptions used in the valuation process. The fair value estimate was sensitive to significant assumptions including future revenue, royalty rate and discount rate.
How We Addressed the Matter in Our Audit	We obtained an understanding, evaluated the design and tested the operating effectiveness of controls over the Company's indefinite lived intangible asset fair value assessment process. This included testing controls over management's review over the projected financial information and significant assumptions used in the valuation model as well as controls over the carrying value of the Maytag and JennAir indefinite lived intangibles.
	To test the estimated fair value of the Maytag and JennAir indefinite lived intangible assets, we performed audit procedures that included, among others, assessing methodologies used in the model and testing the significant assumptions discussed above. This included comparing the significant assumptions used by management to current industry and economic trends, changes to the Company's business model, customer base or product mix and other relevant factors. We assessed the reasonableness of management's projections used in the fair value calculation and obtained support for initiatives supporting these projections. We also compared previous forecasts to actual results to assess management's forecasting process. To assess the discount rate, we reviewed the methodology used by the

Company and considered each input relative to current economic factors.

We involved valuation specialists to assist in evaluating the significant assumptions and methodologies. We performed sensitivity analyses of significant assumptions to evaluate the changes in the fair value of the indefinite lived intangible asset that would result from changes in the assumptions. In addition, we tested the mathematical accuracy of the model.

Valuation of Unrecognized Income Tax Benefits

As of December 31, 2022, the Company has Unrecognized Income Tax Benefits of \$589 million as described in Note 15 to the consolidated financial statements. The Company records the benefits of an uncertain tax position in the consolidated financial statements after determining it is more likely than not that the uncertain tax position will be sustained upon examination based on its technical merits.
Auditing management's accounting and disclosure for these unrecognized tax benefits was complex because the evaluation is based on interpretations of domestic and international tax laws, is subjective, and requires significant judgement.
We identified and tested controls that address the risk of material misstatement relating to the valuation of these income tax matters. This included, among others, testing controls over the Company's process to assess the technical merits and measurement of these positions. We also tested the Company's process to determine the disclosure for these matters.

With the assistance of our income tax professionals, we performed audit procedures that included, among others, evaluating the technical merits, measurement and related disclosure for the Company's positions. For example, we assessed the inputs utilized and the conclusions reached in the assessments performed by management. We also examined the Company's communications with the relevant tax authorities and read the minutes of the meetings of the committees of the board of directors. In addition, we used our knowledge of historical settlement activity, tax laws, and other market information to evaluate the technical merits of the Company's positions.

Revenue Recognition - Completeness and Valuation of Customer Sales Incentives (Promotions Liabilities)

Description of the Matter	As of December 31, 2022, the Company's accrued promotional liability was \$623 million. As discussed in Note 2 to the consolidated financial statements, the Company recognizes a reduction to revenue and a corresponding accrued promotional liability based on the amount of customer sales incentives to be paid to trade customers. This estimate is accounted for as a reduction to revenue in the period incurred and primarily calculated using the expected value method.
	Auditing the accrued promotions liability was complex and subjective due to the large volume of activity, the manual nature of adjustments made to the liability in certain countries, and the inherent estimation uncertainty in the process performed to estimate the reduction to revenue and corresponding promotional liability. In addition, assessing the completeness of the accrual required significant auditor judgment.
How We Addressed the Matter in Our Audit	We obtained an understanding, evaluated the design and tested the operating effectiveness of controls over the completeness and valuation of the reduction to revenue and corresponding promotional liability. For example, we tested controls over management's review of adjustments to the accrual, as well as their review of significant assumptions to the accrual, including the validation of third-party sales data.
	Our audit procedures over completeness and valuation included, among others, testing a sample of key inputs to the promotional liability, including reviewing key customer contractual agreements and third-party sales data. We performed testing over activity subsequent to the balance sheet date to determine the impact, if any, these items have on the 2022 financial statements. In addition, to assess management's estimation accuracy, we perform a lookback analysis which compares the amount accrued in the prior year to the amount subsequently paid.
	We also performed analytical procedures on a disaggregated level and performed inquiries of sales personnel and key finance management personnel.

/s/ Ernst & Young LLP

We have served as the Company's auditor since 1927.

Chicago, Illinois February 10, 2023

REPORT OF INDEPENDENT REGISTERED PUBLIC ACCOUNTING FIRM

To the Shareholders and Board of Directors of Whirlpool Corporation

Opinion on Internal Control over Financial Reporting

We have audited Whirlpool Corporation's internal control over financial reporting as of December 31, 2022, based on criteria established in Internal Control-Integrated Framework issued by the Committee of Sponsoring Organizations of the Treadway Commission (2013 framework) (the COSO criteria). In our opinion, Whirlpool Corporation (the Company) maintained, in all material respects, effective internal control over financial reporting as of December 31, 2022, based on the COSO criteria.

As indicated in the accompanying Management's Report on Internal Control Over Financial Reporting, management's assessment of and conclusion on the effectiveness of internal control over financial reporting did not include the internal controls of InSinkErator, which is included in the 2022 consolidated financial statements of the Company and constituted 2% of total assets as of December 31, 2022, excluding goodwill and intangibles, and less than 1% of revenues for the year then ended. Our audit of internal control over financial reporting of the Company also did not include an evaluation of the internal control over financial reporting of InSinkErator.

We also have audited, in accordance with the standards of the Public Company Accounting Oversight Board (United States) (PCAOB), the consolidated balance sheets of the Company as of December 31, 2022 and 2021, the related consolidated statements of income (loss), comprehensive income (loss), stockholders' equity and cash flows for each of the three years in the period ended December 31, 2022, and the related notes and financial statement schedule listed in the index at Item 15(a) and our report dated February 10, 2023 expressed an unqualified opinion thereon.

Basis for Opinion

The Company's management is responsible for maintaining effective internal control over financial reporting and for its assessment of the effectiveness of internal control over financial reporting included in the accompanying Management's Report on Internal Control over Financial Reporting. Our responsibility is to express an opinion on the Company's internal control over financial reporting based on our audit. We are a public accounting firm registered with the PCAOB and are required to be independent with respect to the Company in accordance with the U.S. federal securities laws and the applicable rules and regulations of the Securities and Exchange Commission and the PCAOB.

We conducted our audit in accordance with the standards of the PCAOB. Those standards require that we plan and perform the audit to obtain reasonable assurance about whether effective internal control over financial reporting was maintained in all material respects.

Our audit included obtaining an understanding of internal control over financial reporting, assessing the risk that a material weakness exists, testing and evaluating the design and operating effectiveness of internal control based on the assessed risk, and performing such other procedures as we considered necessary in the circumstances. We believe that our audit provides a reasonable basis for our opinion.

Definition and Limitations of Internal Control Over Financial Reporting

A company's internal control over financial reporting is a process designed to provide reasonable assurance regarding the reliability of financial reporting and the preparation of financial statements for external purposes in accordance with generally accepted accounting principles. A company's internal control over financial reporting includes those policies and procedures that (1) pertain to the maintenance of records that, in reasonable detail, accurately and fairly reflect the transactions and dispositions of the assets of the company; (2) provide reasonable assurance that transactions are recorded as necessary to permit preparation of financial statements in accordance with generally accepted accounting principles, and that receipts and expenditures of the company are being made only in accordance with authorizations of management and directors of the company; and (3) provide reasonable assurance regarding prevention or timely detection of unauthorized acquisition, use, or disposition of the company's assets that could have a material effect on the financial statements.

Because of its inherent limitations, internal control over financial reporting may not prevent or detect misstatements. Also, projections of any evaluation of effectiveness to future periods are subject to the risk that controls may become inadequate because of changes in conditions, or that the degree of compliance with the policies or procedures may deteriorate.

/s/ Ernst & Young LLP

Chicago, Illinois February 10, 2023

SCHEDULE II—VALUATION AND QUALIFYING ACCOUNTS WHIRLPOOL CORPORATION AND SUBSIDIARIES

Years Ended December 31, 2022, 2021 and 2020 (Millions of dollars)

Description	at Beginning Period	rged to Cost and nd Expenses	Deductions ⁽¹⁾	E	Balance at End of Period
Allowance for doubtful accounts					
Year Ended December 31, 2022:	\$ 97	\$ 7	\$ (55)	\$	49
Year Ended December 31, 2021:	132	6	(41)		97
Year Ended December 31, 2020:	132	42	(42)		132
Deferred tax valuation allowance ⁽²⁾					
Year Ended December 31, 2022:	\$ 195	\$ 222	\$ (5)	\$	412
Year Ended December 31, 2021:	214	(20)	1		195
Year Ended December 31, 2020:	192	12	10		214

(1) With respect to allowance for doubtful accounts, the amounts represent accounts charged off, net of translation adjustments and transfers. Recoveries were nominal for 2022, 2021 and 2020.

(2) For additional information about our deferred tax valuation allowances, refer to Note 15 to the Consolidated Financial Statements.

[THIS PAGE INTENTIONALLY LEFT BLANK]

Whirlpool Corporation Executive Deferred Savings Plan II

(As Amended and Restated Effective January 1, 2023)

Contents

ART	ICLE 1. Establishment and Purpose	1
1.1	Establishment	1
1.2	Purpose	1
ART	ICLE 2. Definitions	1
2.1	Definitions	1
2.2	Gender and Number	4
ART	ICLE 3. Eligibility for Participation	4
3.1	Eligibility	4
3.2	Participation	5
3.3	Suspension of Eligibility	5
ART	ICLE 4. Participant Election to Defer	5
4.1	Base Compensation Deferrals	5
4.2	Bonus Compensation Deferrals	5
4.3	Deferral of Long-Term Incentive Compensation	6
4.4	Deferral Agreements	6
4.5	Cancellation of Deferral Elections	6
ART	ICLE 5. Employer Contribution Credits	7
5.1	Employer Matching Contribution Credits	7
5.2	Automatic Company Contribution Credits	7
5.3	Discretionary Employer Contribution Credits	7
ART	ICLE 6. Deferred Accounts	7
6.1	Participant Account(s)	7
6.2	Vesting of Contribution Credits	8

6.3	Deemed Investment of Accounts	8
6.4	Charges Against Accounts	8
6.5	Contractual Obligation	8
6.6	Unsecured Interest	8
ART	ICLE 7. Payment of Deferred Amounts	9
7.1	Payment of Deferred Amounts	9
7.2	Changes to Payment Elections	9
7.3	Cash-Out of Small Account Balances	10
7.4	Distributions on Account of Death or Disability	10
7.5	Delay of Payment	11
ART	ICLE 8. Beneficiary	11
8.1	Beneficiary	11
ART	ICLE 9. Rights of Employees, Participants	12
9.1	Employment	12
9.2	Nontransferability	12
ART	ICLE 10. Administration	12
10.1	Administration	12
10.2	Conflicting Terms	12
ART	ICLE 11. Claims Procedure	13
11.1	Claims Procedure	13
ART	ICLE 12. Amendment and Termination of the Plan	13
12.1	Amendment	13
12.2	Termination	14
ART	ICLE 13. Change in Control	14

13.1	In General	14
ARTI	CLE 14. Requirements of Law	15
14.1	Requirements of Law	15
14.2	Section 409A Compliance	15
14.3	Governing Law	15
ARTI	CLE 15. Employment, State, Local and Foreign Taxes	15
15.1	Withholding	15
15.2	Acceleration of Payment	15
ARTI	CLE 16. Effective Date of the Plan	16
16.1	Effective Date	16

٠	٠	٠
1	1	1

ARTICLE 1. Establishment and Purpose

1.a Establishment

Whirlpool Corporation (a Delaware corporation hereinafter referred to as the "Company") established this nonqualified deferred compensation plan for executives as described herein, known as THE WHIRLPOOL EXECUTIVE DEFERRED SAVINGS PLAN II (hereinafter called the "Plan") effective January 1, 2005. This Plan is applicable to deferrals of salary and incentives earned on and after January 1, 2005, and amounts deferred under The Executive Deferred Savings Plan, effective September 1, 1990, as amended (the "Grandfathered Plan"), that were not vested as of December 31, 2004. The Plan was amended and restated effective January 1, 2009 to make changes to the Plan as required or permitted by Section 409A of the Internal Revenue Code of 1986, as amended (the "Code"), and applicable guidance issued thereunder. The Plan is hereby amended and restated effective January 1, 2023 to eliminate the linkage to the Whirlpool Corporation 401(k) Retirement Plan (the "401(k) Retirement Plan") and make other desired updates, as set forth herein.

1.b Purpose

The primary purpose of this Plan is to provide a means whereby Participants may elect to defer receipt of salary and certain bonuses, and to receive allocations of Company contributions of match and automatic company contributions to supplement those credited under the 401(k) Retirement Plan.

ARTICLE 2. Definitions

1.a Definitions

Whenever used herein, the following terms shall have the meaning set forth below:

(i)"401(k) Retirement Plan" means the Whirlpool Corporation 401(k) Retirement Plan, as amended.

(ii)"Annual Compensation Limit" means the dollar amount set forth in Code Section 401(a)(17), as adjusted by the Commissioner of Internal Revenue for increases in the cost-of-living.

(iii)"Automatic Company Contribution Credit" means the contributions described in Section 5.2 of the Plan.

(iv)"Automatic Company Contribution Credit Subaccount" means the bookkeeping subaccount established to reflect the allocation of Automatic Company Contribution Credits hereunder.

(v)"**Base Compensation**" means an Employee's elements of compensation that would be eligible for deferral under the 401(k) Retirement Plan to the extent that such compensation for any Year is in excess of the Annual Compensation Limit, provided that it will exclude any bonus or incentive elements.

(vi)"Board" means the Board of Directors of the Company.

(vii)"Bonus Compensation" means short-term bonus or incentive payments designated by the Committee and subject to taxation in the United States of America, provided, however, that



such short-term bonus or incentive payments shall be considered Bonus Compensation in the year earned and not in the year paid.

(viii)"**Change in Control**" means an event that would constitute a change in ownership or effective control of the Company, or a change in the ownership of a substantial portion of the assets of the Company, within the meaning of Section 409A.

(ix)"Committee" means the Human Resources Committee of the Board empowered to take actions as stated in this Plan.

(x)"Company" means Whirlpool Corporation.

(xi)"**Contribution Credits**" means Participant Deferrals, Automatic Company Contribution Credits, Employer Matching Contribution Credits, and Discretionary Employer Contribution Credits.

(xii)"**Deferral Agreement**" means the written agreement submitted to the Committee by an eligible Employee (which may take the form of an electronic transmission if required or permitted by the Committee) that indicates:

- (1) whether the Employee wishes to make Participant Deferrals;
- (2) the percentage of Base Compensation and/or Bonus Compensation to be deferred, if any; and

(3) the time at which, and if applicable, the form in which the Employee wants his or her Participant Contributions and associated Employer Matching Contributions (and earnings thereon) to be distributed in accordance with Article 7.

In the event that the Committee determines to make class year elections available, the Deferral Agreement shall provide for the time and form of payment for Participant Deferrals for that particular year.

(xiii)"**Disability**" or "**Disabled**" means the Participant is, by reason of any medically determinable physical or mental impairment that can be expected to result in death or can be expected to last for a continuous period of not less than twelve (12) months, receiving income replacement benefits for a period of not less than three (3) months under an accident and health plan covering employees of the Company. The Participant will be deemed to be Disabled if he or she is determined to be totally disabled by the Social Security Administration or if he or she is determined to be disabled in accordance with the Company's (or Subsidiary's, if applicable) disability insurance program, provided that the definition of disability applied under such disability insurance program complies with the foregoing definition of Disability.

(xiv)"Discretionary Employer Contribution Credit" means the contributions described in Section 5.3 of the Plan.

(xv)"Discretionary Employer Contribution Credit Subaccount" means the bookkeeping subaccount established to reflect the allocations of Discretionary Employer Contribution Credits hereunder.



(xvi)"**Employee**" means a regular salaried employee (including executives and directors who are also employees) of the Company or its Subsidiaries, or any branch or division thereof, whose income from the Company or Subsidiary is subject to taxation by the United States of America.

(xvii)"Employer Matching Contribution Credit" means the contributions described in Section 5.1 of the Plan.

(xviii)"Employer Matching Contribution Credit Subaccount" means the bookkeeping subaccount established to reflect the allocation of Employer Matching Contribution Credits hereunder.

(xix)"**Long-Term Incentive Compensation**" means such long-term incentives as the Committee may approve from time to time, including long-term incentive compensation that may qualify as performance-based compensation, as described in Section 409A.

(xx)"**Participant**" means an Employee who is designated by the Committee to participate in this Plan after satisfying the eligibility provisions of Section 3.1.

(xxi)"Participant Deferrals" means amounts deferred by a Participant in accordance with Article 4.

(xxii)"**Participant Deferral Subaccount**" means the bookkeeping subaccount established to reflect the allocations of Participant Deferrals hereunder, together with any earnings or losses thereon.

(xxiii)"Section 409A" means Code section 409A, the final regulations issued under Code section 409A, and all other Internal Revenue Service guidance that may be issued thereunder.

(xxiv)"Separation from Service" has the meaning given to such term in Section 409A.

(xxv)**"Stock Award"** means an award granted under a Plan or program maintained by the Company, including but not limited to the Whirlpool Executive Stock Appreciation and Performance Program, and the Whirlpool Strategic Excellence Program, which provides for the settlement of the award in stock of the Company and which has been deferred in accordance with the provisions of this Plan.

(xxvi)"Subsidiary" means any corporation, a majority of the total combined voting power of all the classes of stock of which is directly or indirectly owned by the Company.

(xxvii)"**Total Compensation**" means a Participant's Base Compensation, without regard to the Annual Compensation Limit, plus Bonus Compensation for a Year.

(xxviii)"**Unforeseeable Emergency**" means (i) a severe financial hardship to the Participant resulting from an illness or accident of the Participant, the Participant's spouse, the Participant's beneficiary, or a dependent (as defined in Section 152 of the Code, without regard to Section 152(b)(1), Section 152(b)(2) and Section 152(d)(1)(B) of the Code) of the Participant; (ii) loss of the Participant's property due to casualty (including the need to rebuild the Participant a home following damage to a home not otherwise covered by insurance); or (iii) other similar extraordinary and unforeseeable circumstances arising as a result of events beyond the control of the Participant. Whether an Unforeseeable Emergency exists will be determined by the Committee, in its discretion, in accordance with Section 409A.

(xxix)"Year" means the 12-month period beginning January 1 and ending December 31.

1.b Gender and Number

Except when otherwise indicated by the context, any masculine terminology when used in the Plan shall also include the feminine gender, and the definition of any term herein in the singular shall also include the plural.

ARTICLE 3. Eligibility for Participation

1.a Eligibility

An Employee shall be eligible to participate in this Plan as follows:

(i)*Participant Deferrals*. For purposes of Participant Deferrals under Article 4, participation shall be limited to an Employee who: (i) is in Level E1 or above, or its current equivalent under the Company's position grading system, (ii) has U.S. source taxable income, and (iii) makes an irrevocable election to defer to the Plan for the Year in accordance with the Plan's administrative rules.

(ii)*Employer Matching Contribution Credits.* For purposes of Employer Matching Contribution Credits under Section 5.1, participation shall be limited to an Employee who:

(1) is in Level E1 or above, or its current equivalent under the Company's position grading system, for purposes of Base Compensation deferrals described in Section 4.1,

(2) is in Level E1 or its current equivalent under the Company's position grading system, for purposes of Bonus Compensation deferrals described in Section 4.2,

- (3) has Total Compensation that exceeds the Annual Compensation Limit, and
- (4) is participating in the 401(k) Retirement Plan.

(iii)*Automatic Company Contribution Credits*. For purposes of Automatic Company Contributions under Section 5.2, for any given Year, participation shall be limited to an Employee who: (a) is in Level E1 or above, or its current equivalent under the Company's position grading system, (b) has Total Compensation that exceeds the Annual Compensation Limit, and (c) is participating in the 401(k) Retirement Plan.

(iv)*Discretionary Employer Contribution Credits.* For purposes of employer allocations under Section 5.3, participation for any given Year shall be limited to those Employees of the Company or any Subsidiary eligible for such a contribution at the time the credit is declared.

1.b Participation

An Employee who is eligible to participate in the Plan shall become a Participant as of the first day of the Year next following the Year during which such person meets the eligibility conditions of the Company's position grading system described above, provided however, that the Chief Executive Officer of the Company, or his designee, may in his discretion establish administrative procedures which are consistent with the requirements of Section 409A of the Code pursuant to which a person may become a Participant immediately upon meeting that eligibility condition.

4

1.c Suspension of Eligibility

In the event an Employee no longer meets the requirements for participation in this Plan, as determined by the Committee in its discretion, he shall become an inactive Participant, retaining all the rights described under this Plan, except the right to make deferrals under the Plan, until the time that he again becomes an active Participant. Notwithstanding the foregoing, nothing in this Plan shall be construed as requiring or permitting the cancellation of a Participant's valid deferral election if such Participant's ineligibility to continue as an active Participant in the Plan results from such Participant's transfer to a position that is otherwise not eligible to participate in the Plan, except as permitted by Section 409A.

ARTICLE 4. Participant Election to Defer

1.a Base Compensation Deferrals

At any time prior to December 31 of each Year, and subject to the approval of the Committee, a Participant may elect, on a Deferral Agreement and in accordance with such other procedures as may be established by the Committee, to defer any part (in 1% increments up to 15%) of his Base Compensation to be earned during the immediately following calendar Year. The deductions will begin as of the first payroll of the Year following the payroll in which Base Compensation first exceeds the Annual Compensation Limit.

1.b Bonus Compensation Deferrals

At any time prior to December 31 of each Year, and subject to the approval of the Committee, a Participant may elect, in accordance with such procedures as may be established by the Committee, to defer any part (in 5% increments up to 75%) of any Bonus Compensation payable with respect to services to be performed in the immediately following Year.

1.c Deferral of Long-Term Incentive Compensation

(i)Long-Term Incentive Compensation. With respect to Long-Term Incentive Compensation that qualifies as performance-based compensation as described in Section 409A, the Committee may permit eligible Participants to defer any part (in 5% increments up to 75%) of the amount of Long-Term Incentive Compensation to be paid for such performance period provided that the election to defer is made no later than the date that is six months before the end of the performance period. In no event will an election to defer Long-Term Incentive Compensation has become both substantially certain to be paid and readily ascertainable. With respect to Long-Term Incentive Compensation that does not qualify as performance-based compensation as described in Section 409A, the Committee may establish procedures for the deferral of such compensation provided such procedures comply with the provisions imposed by Section 409A.

(ii)*Elections with respect to unvested amounts.* With respect to awards of Long-Term Incentive Compensation that require the Participant's continued performance of services for at least twelve months from grant of an award thereunder before the Participant vests in the award, the Committee may permit eligible Participants to defer any part (in 5% increments up to 75%) of the payment of the award, provided that the election to defer such compensation is made on or before the thirtieth (30th) day after grant of the award and the election is made at least twelve months in advance of the earliest possible vesting date.

(iii)*Stock Awards*. Stock Awards shall have no voting rights. Dividend equivalents declared with respect to a Participant's Stock Awards in accordance with the underlying program governing the terms of the Stock Award shall be credited to the Participant's account(s) under the Plan and paid in accordance with the provisions of Article 7.

5

1.d Deferral Agreements

The amount of a Participant's Base Compensation, Bonus Compensation or Long-Term Incentive Compensation eligible for deferral in a given Year shall not exceed the amount of such compensation reduced by any other required withholdings. All Deferral Agreements must be timely filed, recorded or otherwise made in the manner specified by the Committee. If no election to defer is made for a given Year, no deferrals shall be made for that Year. A Deferral Agreement will be irrevocable for a Year except as otherwise provided in Section 4.5. A Deferral Agreement for a Year will not apply to subsequent Years.

1.e Cancellation of Deferral Elections

The elections in Sections 4.1, 4.2 and 4.3 are irrevocable once made and may not be modified or terminated by the Participant or his beneficiary, except a deferral election may be cancelled due to an Unforeseeable Emergency or a hardship distribution pursuant to Section 1.401(k)-1(d)(3) of the Treasury Regulations. In the event of cancellation of a Participant's deferral election under this Section, any later deferral election must comply with the provisions of Sections 4.1, 4.2 or 4.3, as applicable.

ARTICLE 5. Employer Contribution Credits

1.a Employer Matching Contribution Credits

For each Year the Company shall make an Employer Matching Contribution Credit to the account of each Participant in an amount equal to the following percentages of Base Compensation and Bonus Compensation that such eligible Participant, pursuant to Section 3.1, has elected to defer for the Year under this Plan and under the 401(k) Retirement Plan: (a) one hundred percent (100%) of the first three percent (3%) of such deferrals, and (b) fifty percent (50%) of the next two percent (2%) of such deferrals. The amount of the Employer Matching Contribution Credit for a Participant under the Plan for a Year shall be reduced by the amount of employer matching contributions that has been (or will be) made for the Participant under the 401(k) Retirement Plan for such Year. Employer Matching Contribution Credits for any Year shall be made after the end of such Year, provided, however, that in the Year of a Participant's Separation from Service, such Employer Matching Contribution Credits shall be made as soon as administratively practicable after the Participant's Separation from Service.

1.b Automatic Company Contribution Credits

For each Year the Company shall make an Automatic Company Contribution Credit for each eligible Participant, pursuant to Section 3.1, in an amount equal to 3% of such Participant's Total Compensation in excess of the Annual Compensation Limit for such Year. Automatic Company Contribution Credits for any Year shall be made after the end of such Year, provided, however, that in the Year of a Participant's Separation from Service, such Contribution Credits shall be made as soon as administratively practicable after the Participant's Separation from Service.

1.c Discretionary Employer Contribution Credits

For any Year the Company, in its sole discretion, may determine to make a discretionary contribution credit for an eligible Participant, pursuant to Section 3.1, in an amount determined by the Company at such time. Discretionary Employer Contribution Credits declared for any Year shall be made during or after the end of such Year in the Company's sole discretion.

ARTICLE 6. Deferred Accounts

1.a Participant Account(s)

The Company shall establish and maintain bookkeeping account(s) for each Participant, to be credited as of the date each contribution is deemed to be made. The Company shall establish separate subaccounts for each Participant to reflect allocations of Participant Deferrals, Employer Matching Contribution Credits, Automatic Company Contribution Credits, and Discretionary Employer Contribution Credits, if any, made for the Participant's benefit together with any adjustments for income, gain or loss, expenses attributable thereto, and any distributions made. In the event that there are class-year deferrals, a Participant's subaccounts shall further be divided into accounts for each Year's Deferral Agreement. Such accounts and subaccounts shall be used solely for the purpose of tracking such credits, and any income adjustments thereto.

1.b Vesting of Contribution Credits

A Participant shall at all times be vested in his or her Participant Deferral Subaccount, Employer Matching Contribution Credit Subaccount, and Automatic Company Contribution Subaccount. A Participant will attain a fully vested interest in the portion of his or her Discretionary Employer Contribution Subaccount attributable to Discretionary Employer Contribution Credits after the Participant has earned five years of vesting service with the Company or a Subsidiary subsequent to the date he or she first becomes a Participant in the Plan.

1.c Deemed Investment of Accounts

The Company shall, from time to time, in its sole discretion, select one or more investment options (which may, but need not, be comparable to the investment options offered under the 401(k) Retirement Plan) to be made available as the measuring standards for crediting earnings and losses to a Participant's account(s). A Participant may select from such investment options, in a manner established by the Company, the investment option or options to apply to his or her account(s) and may change such selections, all in accordance with such rules as the Company may establish. If a Participant fails to make an investment election under this Section, his account(s) will be invested in a default investment fund designated by the Company.

Accounts shall be adjusted for investment earnings or losses as of each business day. The earnings or losses to be credited to the portion of any Participant's account(s) under this Section for any period shall be equivalent to the amount of earnings or losses which would have been credited to the account(s) if such portion of such account(s) had actually been invested in such investment options during such period in the manner selected by the Participant.

1.d Charges Against Accounts

There shall be charged against each Participant's account any payments made to the Participant or to his beneficiary in accordance with Article 8 hereof. Accounts may also be adjusted for any expenses attributable thereto.

1.e Contractual Obligation

It is intended that the Company is under a contractual obligation to make payments from a Participant's account when due. Account balances shall not be financed through a trust fund or insurance contracts or otherwise unless owned by the Company. Payment of account balances shall be made out of the general assets of the Company.

1.f Unsecured Interest

No Participant or beneficiary shall have any interest whatsoever in any specific asset of the Company. To the extent that any person acquires a right to receive payments under this Plan, such right shall be no greater than the right of any unsecured general creditor of the Company.



ARTICLE 7. Payment of Deferred Amounts

1.a Payment of Deferred Amounts

Subject to Sections 7.2, 7.3, 7.4, and 7.5, payment of the amounts deferred and contributed under the Plan shall be made to a Participant as follows:

(i)in a lump sum payment on the first regular Company payroll date for salaried exempt employees to occur in the seventh calendar month following such Participant's Separation from Service; or

(ii)if elected by the Participant in accordance with procedures adopted by the Committee,

- (a) in a lump sum payment on the first regular Company payroll date for salaried exempt employees to occur in the seventh calendar month following such Participant's Separation from Service, or
- (b) in a lump sum payment on the first regular Company payroll date for salaried exempt employees to occur in April of the calendar year following the first anniversary of the Participant's Separation from Service, or
- (c) in ten (10) substantially equal annual installments (based on a declining balance method) with the first installment payable on the first regular Company payroll date for salaried exempt employees in the seventh calendar month next following the Participant's Separation from Service and the second through the tenth installments payable in each successive tax year of the Participant on the first regular Company payroll date for salaried exempt employees after the anniversary of the first installment payment.

All payments of deferred compensation hereunder shall be made in cash, except that all Stock Awards which would have been paid in stock if not deferred shall be paid in stock. In the case of a distribution in stock to a Participant who has elected installment payments, any installment that would consist of fractional shares of stock will be rounded down to the next lower number of whole shares of stock.

1.b Changes to Payment Elections

The time and form of payment determined under Section 7.1 are irrevocable once made and may not be modified or terminated by the Participant, except as provided below:

(i)Subsequent Deferral Election Affecting the Time and Form of Payment. Subject to Sections 7.3, 7.4 and 7.5, a Participant may make a subsequent election to defer the time of payment of the amounts deferred under the Plan on his or her behalf, provided that:

- (a) the election shall not become effective until at least twelve (12) months after the date on which the election is made;
- (b) the election is made at least twelve (12) months before the date that payment would otherwise have occurred (or in the case of installment payments, at least twelve months before the date the first installment would otherwise have been paid); and

(c) payment of the amounts deferred on the Participant's behalf shall be made in a lump sum on the date that is five (5) years from the date such payment would otherwise have occurred (or in the case of a participant who had previously elected installment payments, five years from the date the first installment would otherwise have been paid).

(ii)*Payment due to Unforeseeable Emergency.* Notwithstanding any provision in the Plan to the contrary, upon a finding that the Participant has suffered an Unforeseeable Emergency, the Committee may, in its sole discretion, allow payment of the Participant's deferred amounts prior to the time otherwise specified for payment of benefits under the Plan. Whether a Participant is faced with an Unforeseeable Emergency permitting a payment under this Section shall be determined by the Committee based on the relevant facts and circumstances of each case, but, in any case, a distribution on account of an Unforeseeable Emergency shall not be made to the extent that such emergency is or may be relieved through reimbursement or compensation from insurance or otherwise, by liquidation of the Participant's assets (to the extent the liquidation of such assets would not cause severe financial hardship), or by cessation of deferrals under the Plan. Distributions because of an Unforeseeable Emergency shall be limited to the amount reasonably necessary to satisfy the emergency need (which may include amounts necessary to pay any Federal, state, or local income taxes or penalties reasonably anticipated to result from the distribution).

1.c Cash-Out of Small Account Balances

The Company shall disregard a Participant's election regarding the time and form of payment and any subsequent deferral election if the amounts deferred on behalf of the Participant (including earnings) under this Plan and all other nonqualified deferred compensation plans maintained by the Company which are aggregated with this Plan pursuant to Treasury Regulation Section 1.409A-1(c)(2) upon such Participant's Separation from Service do not exceed \$100,000. In such case, the amounts deferred under the Plan on behalf of the Participant will be paid in a lump sum cash payment on the first regular Company payroll date for salaried exempt employees to occur in the seventh calendar month following such Participant's Separation from Service.

1.d Distributions on Account of Death or Disability

Notwithstanding any other provision in this Article 7, in the event a Participant dies or becomes Disabled before all amounts deferred on his or her behalf under the Plan are distributed, all remaining amounts deferred on the Participant's behalf (including all amounts remaining in the Plan on behalf of a Participant who had commenced to receive installment payments) will be paid in a lump sum payment on the first Company payroll date for salaried exempt employees in the month following the Participant's death or Disability, as applicable.

1.e Delay of Payment

Notwithstanding any other provision in the Plan, payment of the amounts deferred under the Plan will be delayed as follows:

(i)If any Participant is a Specified Employee (as defined in Section 409A), upon a Separation from Service for any reason other than death, commencement of payment to such Participant shall not be made before the date that is six (6) months after the date of his or her Separation from Service (or, if earlier, the date of death of the Participant). Payments to which a Specified Employee would otherwise be entitled during this period shall be accumulated and paid, together with earnings that have accrued during this six-month delay, on the first Company payroll date for salaried exempt employees in the seventh calendar month following the date of his Separation from Service.

(ii)If the Company reasonably anticipates that any portion of the benefit payable under the Plan to any Participant could be limited or nondeductible under Code section 162(m) (or cause other amounts payable by the Company to be nondeductible under Code section 162(m)), then the payment of such portion of the benefit to such Participant shall be delayed until the earliest date on which the Company reasonably anticipates that the deduction will not be limited or eliminated by application of Code section 162(m).

(iii)Payment of the amounts deferred under the Plan may be delayed as permitted under Section 409A, as if stated in the Plan, for example, if the making of a payment would jeopardize the ability of the Company to continue as a going concern, or the Company reasonably anticipates that the making of the payment will violate Federal securities or other applicable laws.

If the payment of any deferred amount hereunder is delayed for any reason beyond the Participant's date of Separation from Service, the portion so delayed will be credited with earnings, if any, from the date of the Participant's Separation from Service until paid.

ARTICLE 8. Beneficiary

1.a Beneficiary

A Participant may designate a primary beneficiary or beneficiaries who, upon his death, are to receive the distributions that otherwise would have been paid to him. In addition, the Participant may designate a contingent beneficiary or beneficiaries who shall receive distributions should the primary beneficiary or beneficiaries predecease the Participant. All designations shall be submitted, and shall be effective only, in accordance with rules established by the Committee.

The designation of a spouse as a beneficiary shall automatically be revoked upon divorce or legal separation.

In the absence of a beneficiary designation or in the event that all of the named beneficiaries predecease the Participant, or if there is doubt as to the right of any beneficiary, the Company shall make payments to the surviving spouse of the Participant, or if deceased, then to the Participant's estate.

ARTICLE 9. Rights of Employees, Participants

1.a Employment

Nothing in this Plan shall interfere with or limit in any way the right of the Company or any of its Subsidiaries to terminate any Employee's or Participant's employment at any time, nor confer upon any Employee or Participant any right to continue in the employ of the Company or any of its Subsidiaries.

1.b Nontransferability

No right or interest of any Participant in this Plan shall be assignable or transferable, or subject to any lien, directly, by operation of law, or otherwise, including execution, levy, garnishment, attachment, pledge and bankruptcy. In the event of a Participant's death, payment of any amounts due under this Plan shall be made to the Participant's designated beneficiary, or in the absence of such designation, to the classes of beneficiaries as stated in Section 8.1 herein.



ARTICLE 10. Administration

1.a Administration

(i)The Chairman of the Board and Chief Executive Officer (the "Chairman") shall be responsible for the day-to-day administration of the Plan, subject to the control and direction of the Committee. The Chairman is authorized to interpret the Plan; to prescribe, amend, and rescind rules and regulations relating to the Plan; provide for conditions and assurances deemed necessary or advisable to protect the interests of the Company; and to make all other determinations necessary or advisable for the administration of the Plan, but only to the extent not contrary to the express provisions of the Plan or the directions of the Committee and only to the extent any such action does not operate to disproportionately advantage the Chairman in the event the Chairman is a Participant in the Plan.

(ii)The Committee shall determine within the limits of the express provisions of the Plan the Employees to whom, and the time or times at which, participation shall be extended and the amount which may be deferred. In making such determinations, the Committee may take into account the nature of the services rendered by such Employees or classes of Employees, their present and potential contributions to the Company's or its Subsidiaries' success, and such other factors as the Committee in its discretion shall deem relevant. The determination, interpretation, or other action of the Committee made or taken pursuant to the provisions of the Plan shall be final and shall be binding and conclusive for all purposes and upon all persons or other interested parties.

(iii)Actions with respect to the administrative of the Plan hereunder may be performed by a duly authorized delegate of the Committee.

1.b Conflicting Terms

To the extent that the terms of this Plan conflict with the written terms of any annual or long-term incentive plan or program maintained by the Company with respect to the deferral of amounts under those plans or programs, the terms of this Plan shall control.

ARTICLE 11. Claims Procedure

1.a Claims Procedure

Benefits shall be paid in accordance with the provisions of this Plan.

(i) The Participant, or a designated recipient or any other person claiming through the Participant, shall make a written request for benefits under this Plan. This written claim shall be mailed or delivered to the Committee. Such claim shall be reviewed by the Committee or a delegate.

(ii)If the claim is denied, in full or in part, the Committee shall provide a written notice within (90) days setting forth the specific reasons for denial, and any additional material or information necessary to perfect the claim, and an explanation of why such material or information is necessary, and appropriate information and explanation regarding the steps to be taken if a review of the denial is desired. However, if special circumstances require an extension of the period of time for considering a claim, the 90-day period can be extended for an additional 90 days by giving the claimant written notice of the extension, the reason why the extension is necessary, and the date a decision is expected.



(iii)If the claim is denied and a review is desired, the Participant (or beneficiary) shall notify the Committee in writing within sixty (60) days after receipt of the written notice of denial. In requesting a review, the Participant or beneficiary may request a review of pertinent documents with regard to the benefits created under this Plan, may submit any written issues and comments, may request an extension of time for such written submission of issues and comments, and may request that a hearing be held, but the decision to hold a hearing shall be within the sole discretion of the Committee.

(iv)The decision on the review of the denied claim shall be rendered by the Committee within sixty (60) days after the receipt of the request for review (if no hearing is held) or within sixty (60) days after the hearing if one is held. However, if special circumstances require an extension of the period of time for considering an appeal, the 60-day period can be extended for an additional 60 days by giving the claimant written notice of the extension, the reason why the extension is necessary, and the date a decision is expected. The decision shall be written and shall state the specific reasons for the decision including references to the specific provisions of this Plan on which the decision is based.

ARTICLE 12. Amendment and Termination of the Plan

1.a Amendment

The Committee, consistent with relevant Board action, may amend or modify the Plan, at any time and from time to time and in any respect, provided, however, that no such action of the Committee, without approval of the Participant, may adversely affect in any way any amounts already deferred pursuant to the Plan.

1.b Termination

The Company reserves the right to terminate the Plan in accordance with this Section.

(i) *Bankruptcy*. The Company may terminate the Plan within twelve months of a corporate dissolution taxed under Code section 331, or with the approval of a bankruptcy court pursuant to 11 U.S.C. section 503(b)(1)(A), provided that the amounts deferred under the Plan are included in the Participants' gross incomes in the latest of: (i) the calendar year in which the Plan termination occurs; (ii) the calendar year in which the amount is no longer subject to a substantial risk of forfeiture; or (iii) the first calendar year in which the payment is administratively practicable.

(ii)*Change in Control.* The Company may terminate the Plan within the thirty days preceding a Change in Control, or the Company, or a successor company that is primarily liable for payment of amounts deferred under the Plan immediately after the Change in Control transaction, may terminate the Plan within the twelve months following a Change in Control. The Plan will be treated as terminated only if all substantially similar arrangements sponsored by the Company (or the successor company, if applicable) and all affiliates are terminated, so that the Participants in the Plan and all participants that experienced the Change in Control event under substantially similar arrangements are required to receive all amounts of compensation deferred under the terminated arrangements within twelve months of the date the Company (or the successor company) irrevocably takes all necessary action to terminate the arrangements.

(iii)Discretionary Termination. The Company may terminate the Plan at any time in its discretion, provided that: (i) the termination does not occur proximate to a downturn in the financial health of the Company; (ii) all arrangements sponsored by the Company and its affiliates that would be aggregated with any terminated arrangement under Section 409A if the



same individual participated in all of the arrangements, are terminated; (iii) no payments other than payments that would be payable under the terms of the arrangements if the termination had not occurred are made within twelve months of the termination of the arrangements; (iv) all payments are made within twenty-four months of the termination of the arrangements; and (v) the Company and its affiliates do not adopt a new arrangement that would be aggregated with any terminated arrangement under Section 409A if the same individual participated in both arrangements, at any time within three years following the date of termination of the Plan.

(iv)*Other*. The Company may terminate the Plan upon such other events and in such other conditions as the Commissioner of Internal Revenue may prescribe in generally applicable published guidance.

ARTICLE 13. Change in Control

1.a In General

In the event of a Change in Control of the Company, all amounts due to Participants under this Plan shall continue to be deferred, and shall continue to be credited with deemed investment earnings and losses, until scheduled payments would otherwise be made in accordance with the provisions of the Plan, provided that the Company (or a successor company) may take action to terminate the Plan and provide for payment of all amounts deferred under the Plan in a lump sum payment in accordance with Section 12.2(b).

ARTICLE 14. Requirements of Law

1.a Requirements of Law

The Plan is intended to be an unfunded deferred compensation plan maintained for a select group of management or highly-compensated employees under sections 201(2), 301(a)(3) and 401(a)(1) of the Employee Retirement Income Security Act of 1974, as amended ("ERISA"). The payment of cash pursuant to this Plan shall be subject to all applicable laws, rules, and regulations, and shall not be made except upon approval of proper government agencies as may be required.

1.b Section 409A Compliance

It is intended that any income to a Participant deferred pursuant to this Plan will not be subject to interest and additional tax under Section 409A. The provisions of the Plan will be interpreted and construed in favor of the Plan meeting any applicable requirements of Section 409A. To the extent that any provision of the Plan would cause a conflict with the requirements of Section 409A, or would cause the administration of the Plan to fail to satisfy Section 409A, such provision shall be deemed null and void to the extent permitted by applicable law. The Company, in its absolute discretion, may amend (including retroactively) this Plan to conform to Section 409A, including amendments to facilitate the ability of a Participant to avoid the imposition of interest and additional tax under Section 409A. However, nothing herein shall be construed as a guaranty by the Company of any particular tax effect on any income deferred under the terms of the Plan pursuant to a Participant's election. In any event, the Company will have no responsibility for the payment of any applicable taxes on income deferred by the Participant pursuant to the provisions of this Plan.

1.c Governing Law

This Plan shall be governed by, construed and administered in accordance with the applicable provisions of ERISA, and any other applicable Federal law, including Section 409A, and to the



extent not preempted by Federal law, this Plan shall be governed by, construed and administered under the laws of the State of Michigan, other than its laws respecting choice of law.

ARTICLE 15. Employment, State, Local and Foreign Taxes

1.a Withholding

The Company shall deduct from all payments under this Plan an amount necessary to satisfy any Federal, state, local, or foreign withholding tax requirements.

1.b Acceleration of Payment

The time and schedule of payments that would otherwise occur pursuant to Article 4, may be accelerated as follows:

(i)A payment may be made to pay the Federal Insurance Contribution Act (FICA) tax imposed by Code Sections 3101, 3121(a), and 3121(v)(2) on amounts deferred under the Plan (the FICA amount).

(ii)A payment may be made to pay state, local, or foreign tax obligations arising from participation in the Plan that apply to amounts deferred under the Plan before the amounts are paid or made available to the Participant (the state, local, or foreign tax amount). Such payment may not exceed the amount of such taxes due as a result of participation in the Plan. Such payment may be made by distributions to the Participant in the form of withholding pursuant to provisions of the applicable state, local, or foreign law or by distribution directly to the Participant.

(iii)A payment may be made to pay the Federal income tax at the source on wages imposed under Code Section 3401, or the corresponding withholding provisions of applicable state, local, or foreign tax laws, as a result of payment of the FICA amount and/or the state, local, or foreign tax amount, and to pay the additional income tax at source on wages attributable to the pyramiding under Code Section 3401 wages and taxes.

However, the total payment to or on behalf of the Participant pursuant to this acceleration provision may not exceed the aggregate of the FICA, state, local, and/or foreign tax amount, and the Federal income tax withholding related to such FICA, state, local and/or foreign tax amounts.

ARTICLE 16. Effective Date of the Plan

1.a Effective Date

The Plan was originally effective as of January 1, 2005. The Plan as amended and restated herein is effective as of January 1, 2023.

IN WITNESS WHEREOF, **WHIRLPOOL CORPORATION** has caused this Plan to be executed below by its duly authorized representatives this <u>21st</u> day of December, 2022.



WHIRLPOOL CORPORATION

By: <u>/s/Carey Martin</u> Carey Martin Chief Human Resources Officer

ATTEST:

By: <u>/s/ Scott Dorfman</u> Scott Dorfman Assistant Corporate Secretary

WHIRLPOOL CORPORATION List of Subsidiaries

Subsidiary Name

1900 Holdings Corporation B. Blend Máguinas e Bebidas S.A. BUD Comércio de Eletrodomésticos Ltda. Bauknecht AG Bauknecht Hausgeräte GmbH Bill Page Orchestra, Inc. Brasmotor Ltda. Brunson Place Properties, LLC Centro de Desarrollo Tecnologico e Innóvación WHM, S. de R.L de C.V. Chieri Italia S.r.l. Comercial Acros Whirlpool, S. de R.L. de C.V. **Consumer Appliances Service Limited** Elera Delaware, Inc. Elera Holdings Corporation Elica PB Whirlpool Kitchen Appliances Private Limited Emerson InSinkErator Appliance (Nanjing) Co., Ltd. Emerson Trading (Shanghai) Co., Ltd. General Domestic Appliances Holdings Ltd Haceb Whirlpool Industrias S.A.S. Hoover Comercial Limitada Indesit Argentina S.A. Indesit Company International Business S.A. Indesit Company Luxembourg S.A. Indesit Company UK Holdings Ltd. IRE Beteiligungs GmbH Industrias Acros Whirlpool, S. de R.L. de C.V. InSinkErator (Australia) Pty. Ltd. InSinkErator Canada Co. InSinkErator LLC InSinkErator UK Ltd. KitchenAid Australia, Pty Ltd KitchenAid Delaware, Inc. KitchenAid Europa, Inc. KitchenAid, Inc. KitchenAid Global, Inc. KitchenAid Korea Limited KitchenAid Promotions. LLC KitchenAid Trading Co., Ltd. LAWSA S.A. MLOG Armazém Geral Ltda. Maytag Limited Maytag Properties, LLC

Jurisdiction in Which Organized Delaware Brazil Brazil Switzerland Germany California Brazil Michigan Mexico Italy Mexico Hong Kong Delaware Delaware India China China UK Colombia Brazil Argentina Switzerland Luxembourg UK Germany Mexico Australia Nova Scotia Delaware UK Australia Delaware Delaware Ohio Delaware S Korea Michigan China Argentina Brazil Ontario Michigan

Subsidiary Name Maytag Sales, Inc. Maytag Worldwide N.V. Nineteen Hundred Corporation Parex Industries Ltd. South American Sales Partnership **THC Assets Corporation** WCGP Nova Scotia Co. Whirlpool (Australia) Pty. Limited Whirlpool (B.V.I.) Limited Whirlpool (China) Investment Co., Ltd. Whirlpool (Hefei) Trading Co., Ltd Whirlpool (Hong Kong) Limited Whirlpool (Japan) Co., Ltd. Whirlpool (Thailand) Limited Whirlpool America Holdings Corp. Whirlpool Argentina S.r.l. Whirlpool ASEAN Co. Whirlpool Asia B.V. Whirlpool Asia Holdings S.à r.l. Whirlpool Asia Inc. Whirlpool Asia LLP Whirlpool Bangladesh Limited Whirlpool Belux N.V./S.A. Whirlpool Bermuda Euro Ltd. Whirlpool Bulgaria Ltd. Whirlpool CR, spol. s.r.o. Whirlpool Canada Co. Whirlpool Canada Holding Co. Whirlpool Canada Investments S.à r.l. Whirlpool Canada LP Whirlpool Canada Luxembourg Holdings Whirlpool Chile Limitada Whirlpool Colômbia S.A.S. Whirlpool Comercial Ltda. Whirlpool Company Polska Sp. z o.o. Whirlpool Company Ukraine LLC Whirlpool Costa Rica SRL Whirlpool Croatia Ltd. Whirlpool CSA Holdings S.à r.l. Whirlpool do Brasil Investements B.V. Whirlpool do Brasil Ltda. Whirlpool Ecuador S.A. Whirlpool Eesti OU Whirlpool El Salvador, S.A. de C.V. Whirlpool Electrodomésticos S.A. Whirlpool Eletrodomésticos AM S.A.

Jurisdiction in Which Organized Delaware Curaçao New York New Zealand Florida Delaware Nova Scotia Australia Virgin Islands (British) China China Hong Kong Japan Thailand Delaware Argentina Delaware Netherlands (The) Luxemboura Delaware India Bangladesh Belgium Bermuda Bulgaria Czech Republic Nova Scotia Nova Scotia Luxembourg Ontario Luxembourg Chile Colombia Brazil Poland Ukraine Costa Rica Croatia Luxembourg Netherlands (The) Brazil Ecuador Estonia El Salvador Spain Brazil

Subsidiary Name Whirlpool EMEA S.p.A. Whirlpool EMEA Finance S.à r.l. Whirlpool EMEA Holdings S.C.S. Whirlpool Enterprises, LLC Whirlpool Europe B.V. Whirlpool Europe Holdings Limited Whirlpool Finance Center Corp. Whirlpool Finance Luxembourg S.à r.l. Whirlpool Finance Overseas Ltd. Whirlpool Financial Corporation Whirlpool Financial Corporation International Whirlpool Floor Care Corp. Whirlpool France SAS Whirlpool France Holdings SAS Whirlpool Germany GmbH Whirlpool Global B.V. Whirlpool Global Holdings Whirlpool Global Investments B.V. Whirlpool Greater China Inc. Whirlpool Guatemala, S.A. Whirlpool Hellas S.A. Whirlpool Holdings Corporation Whirlpool Home Appliances B.V. Whirlpool India Holdings Limited Whirlpool of India Limited Whirlpool Insurance Company, Ltd. Whirlpool Internacional S. de R.L. de C.V. Whirlpool International GmbH Whirlpool International Holdings S.à r.l. Whirlpool International Manufacturing S.à r.l. Whirlpool Ireland Appliances Limited Whirlpool Italia S.r.l. Whirlpool Japan Inc. Whirlpool Latin America Corporation Whirlpool Latin America Holding, S. de R.L. de C.V. Whirlpool Latvia S.I.A. Whirlpool Lietuva UAB Whirlpool Ltd Belgrade Whirlpool Luxembourg Holdings S.à r.l. Whirlpool Luxembourg Investments S.à r.l. Whirlpool Luxembourg Whirlpool Luxembourg Ventures S.à r.l. Whirlpool Magyarország Kereskedelmi Korlátolt Felelosségu Társaság Whirlpool Management EMEA S.r.l. Whirlpool Management Services S.a.g.l. Whirlpool Maroc S. à r.l.

Jurisdiction in Which Organized Italy Luxembourg Luxembourg Delaware Netherlands (The) Delaware Delaware Luxembourg Bermuda Delaware Delaware Delaware France France Germany Netherlands (The) Luxembourg Netherlands (The) Delaware Guatemala Greece Delaware Netherlands (The) Delaware India Bermuda Mexico Switzerland Luxembourg Luxembourg Ireland Italy Delaware Delaware Mexico Latvia Lithuania Serbia Luxembourg Luxembourg Luxemboura Luxembourg Hungary Italy Switzerland Morocco

Subsidiary Name Whirlpool Mauritius Limited Whirlpool MEEA DMCC Whirlpool Mexico, S. de R.L. de C.V. Whirlpool Mexico Holdings LLC Whirlpool Mexico Ventures LLC Whirlpool Microwave Products Development Limited Whirlpool NAR Holdings, LLC Whirlpool Nederland B.V. Whirlpool Nordic A/S Whirlpool Nordic AB Whirlpool Nordic AS Whirlpool Nordic OY Whirlpool Oceania Inc. Whirlpool Österreich GmbH Whirlpool Overseas Holdings, LLC Whirlpool Overseas Hong Kong Limited Whirlpool Overseas Manufacturing S.ár.I. Whirlpool Peru S.R.L. Whirlpool Polska Appliances Sp. z o.o. Whirlpool Portugal, S.A. Whirlpool Product Development (Shenzhen) Company Limited Whirlpool Properties, Inc. Whirlpool Puntana S.A. Whirlpool R&D S.r.l. Whirlpool Realty Corporation Whirlpool Romania S.r.l. Whirlpool S.A. Whirlpool SSC Limited Whirlpool Slovakia spol. s.r.o. Whirlpool Slovakia Home Appliances spol. s.r.o. Whirlpool South Africa (Proprietary) Limited Whirlpool Southeast Asia Pte Whirlpool Sweden Aktiebolag Whirlpool Taiwan Co., Ltd. Whirlpool Technologies, LLC Whirlpool UK Appliances Limited Whirlpool Uruguay S.R.L. Whirlpool WW Holdings B.V. Whirlpool Worldwide Enterprises S.ár.I. Yummly Canada Ltd. Yummly, Inc.

Jurisdiction in Which Organized Mauritius United Arab Emirates Mexico Delaware Delaware Hong Kong Delaware Netherlands (The) Denmark Sweden Norway Finland Delaware Austria Delaware Hong Kong Luxembourg Peru Poland Portugal China Michigan Argentina Italy Delaware Romania Brazil Ireland Slovak Republic Slovak Republic South Africa Singapore Sweden Taiwan Michigan UK Uruguay Netherlands (The) Luxembourg British Columbia Delaware

EXHIBIT 22

LIST OF SUBSIDIARY ISSUERS OF GUARANTEED SECURITIES

The Company has fully, unconditionally and irrevocably guaranteed debt securities on a senior unsecured basis from the following 100%-owned indirect finance subsidiaries of the Company: Whirlpool EMEA Finance S.à r.l., a Luxembourg company, and Whirlpool Finance Luxembourg S.à r.l., a Luxembourg company.

Name of Subsidiary Issuer

Whirlpool EMEA Finance S.à r.l.

Whirlpool Finance Luxembourg S.à r.l.

Luxembourg

Jurisdiction

Luxembourg

CONSENT OF INDEPENDENT REGISTERED PUBLIC ACCOUNTING FIRM

We consent to the incorporation by reference in the following Registration Statements:

Registration Statements of Whi	rlpool Corporation	
33-34037	333-166484	
333-77167	333-181339	
333-125260	333-187948	
333-143372	333-203704	
333-150942	333-228927	
Registration Statement of Whirl 333-203704-1	pool Finance Luxembourg S.a.r.l	
Registration Statement of Whirl 333-224381	pool Corporation, Whirlpool Finance Luxembour	J S.a.r.I, and Whirlpool EMEA Finance S.a.r.I
Registration Statements of Whi pertaining to the Whirlpool Savi		
33-26680	33-53196	
Registration Statements of Whi pertaining to the Whirlpool 401(rlpool Corporation k) Retirement Plan	
333-66163	333-138711	333-179695
Compensation Plan and Mayta	pool Corporation ration Salary Savings Plan, Maytag Corporation I g Corporation Deferred Compensation Plan II	Deferred
333-132875		
Registration Statements of May pertaining to the Maytag Corpo	rtag Corporation ration Deferred Compensation and Salary Saving	is Plans
333-102002	333-101995	333-121368
, , ,		ancial statements and schedule of Whirlpool Corporation and th on, included in this Annual Report (Form 10-K) for the year ende

/s/ Ernst & Young LLP

Chicago, Illinois

February 10, 2023

December 31, 2022.

POWER OF ATTORNEY

KNOW ALL MEN BY THESE PRESENTS, that each of the undersigned, being a director or officer, or both, of WHIRLPOOL CORPORATION, a Delaware corporation (hereinafter called the "Corporation"), does hereby constitute and appoint MARC R. BITZER and JAMES W. PETERS, with full power to each of them to act alone, as the true and lawful attorneys and agents of the undersigned, with full power of substitution and resubstitution to each of said attorneys, to execute, file or deliver any and all instruments and to do all acts and things which said attorneys and agents, or any of them, deem advisable to enable the Corporation to comply with the Securities Act of 1933, as amended, the Securities Exchange Act of 1934, as amended, and any requirements of the Securities and Exchange Commission in respect thereof, in connection with the filing under said Securities Exchange Act of the Corporation's Annual Report on Form 10-K for the year ended December 31, 2022, including specifically, but without limitation of the general authority hereby granted, the power and authority to sign his name as a director or officer, or both, of the Corporation, to the Annual Report on Form 10-K, or any amendment, post-effective amendment, or papers supplemental thereto to be filed in respect of said Annual Report on Form 10-K; and each of the undersigned does hereby fully ratify and confirm all that said attorneys and agents, or any of them, or the substitute of any of them, shall do or cause to be done by virtue hereof.

IN WITNESS WHEREOF, each of the undersigned has subscribed these presents, as of the 10th day of February, 2023.

<u>Signature</u>	<u>Title</u>
/s/ MARC R. BITZER	Chairman of the Board, President and Chief Executive Officer
Marc R. Bitzer	(Principal Executive Officer)
/s/ JAMES W. PETERS	Executive Vice President and Chief Financial Officer
James W. Peters	(Principal Financial Officer)
/s/ CHRISTOPHER S. CONLEY	Vice President and Corporate Controller
Christopher S. Conley	(Principal Accounting Officer)
/s/ SAMUEL R. ALLEN	Director
Samuel R. Allen	
/s/ GREG CREED	Director
Greg Creed	
/s/ GARY T. DICAMILLO	Director
Gary T. DiCamillo	
/s/ DIANE M. DIETZ	Director
Diane M. Dietz	
/s/ GERRI T. ELLIOTT	Director
Gerri T. Elliott	
/s/ JENNIFER A. LACLAIR	Director
Jennifer A. LaClair	
/s/ JOHN D. LIU	Director
John D. Liu	
/s/ JAMES M. LOREE	Director
James M. Loree	
/s/ HARISH MANWANI	Director
Harish Manwani	
/s/ PATRICIA K. POPPE	Director
Patricia K. Poppe	
/s/ LARRY O. SPENCER	Director
Larry O. Spencer	
/s/ MICHAEL D. WHITE	Director
Michael D. White	

CERTIFICATION PURSUANT TO SECTION 302 OF THE SARBANES-OXLEY ACT OF 2002

I, Marc R. Bitzer, certify that:

- 1. I have reviewed this annual report on Form 10-K of Whirlpool Corporation;
- 2. Based on my knowledge, this report does not contain any untrue statement of a material fact or omit to state a material fact necessary to make the statements made, in light of the circumstances under which such statements were made, not misleading with respect to the period covered by this report;
- 3. Based on my knowledge, the financial statements, and other financial information included in this report, fairly present in all material respects the financial condition, results of operations and cash flows of the registrant, as of, and for, the periods presented in this report;
- 4. The registrant's other certifying officer and I are responsible for establishing and maintaining disclosure controls and procedures (as defined in Exchange Act Rules 13a-15(e) and 15d-15(e)) and internal control over financial reporting (as defined in Exchange Act Rule 13a-15(f) and 15d-15(f)) for the registrant and have:
 - (a) Designed such disclosure controls and procedures, or caused such disclosure controls and procedures to be designed under our supervision, to ensure that material information relating to the registrant, including its consolidated subsidiaries, is made known to us by others within those entities, particularly during the period in which this report is being prepared;
 - (b) Designed such internal control over financial reporting, or caused such internal control over financial reporting to be designed under our supervision, to provide reasonable assurance regarding the reliability of financial reporting and the preparation of financial statements for external purposes in accordance with generally accepted accounting principles;
 - (c) Evaluated the effectiveness of the registrant's disclosure controls and procedures and presented in this report our conclusions about the effectiveness of the disclosure controls and procedures, as of the end of the period covered by this report based on such evaluation; and
 - (d) Disclosed in this report any change in the registrant's internal control over financial reporting that occurred during the registrant's most recent fiscal quarter (the registrant's fourth fiscal quarter in the case of an annual report) that has materially affected, or is reasonably likely to materially affect, the registrant's internal control over financial reporting; and
- 5. The registrant's other certifying officer and I have disclosed, based on our most recent evaluation of internal control over financial reporting, to the registrant's auditors and the audit committee of the registrant's board of directors (or persons performing the equivalent functions):
 - (a) All significant deficiencies and material weaknesses in the design or operation of internal control over financial reporting which are reasonably likely to adversely affect the registrant's ability to record, process, summarize and report financial information; and
 - (b) Any fraud, whether or not material, that involves management or other employees who have a significant role in the registrant's internal control over financial reporting.

Date: February 10, 2023

/s/ MARC R. BITZER

 Name:
 Marc R. Bitzer

 Title:
 Chairman of the Board, President and Chief Executive Officer

CERTIFICATION PURSUANT TO SECTION 302 OF THE SARBANES-OXLEY ACT OF 2002

I, James W. Peters, certify that:

- 1. I have reviewed this annual report on Form 10-K of Whirlpool Corporation;
- 2. Based on my knowledge, this report does not contain any untrue statement of a material fact or omit to state a material fact necessary to make the statements made, in light of the circumstances under which such statements were made, not misleading with respect to the period covered by this report;
- 3. Based on my knowledge, the financial statements, and other financial information included in this report, fairly present in all material respects the financial condition, results of operations and cash flows of the registrant, as of, and for, the periods presented in this report;
- 4. The registrant's other certifying officer and I are responsible for establishing and maintaining disclosure controls and procedures (as defined in Exchange Act Rules 13a-15(e) and 15d-15(e)) and internal control over financial reporting (as defined in Exchange Act Rule 13a-15(f) and 15d-15(f)) for the registrant and have:
 - (a) Designed such disclosure controls and procedures, or caused such disclosure controls and procedures to be designed under our supervision, to ensure that material information relating to the registrant, including its consolidated subsidiaries, is made known to us by others within those entities, particularly during the period in which this report is being prepared;
 - (b) Designed such internal control over financial reporting, or caused such internal control over financial reporting to be designed under our supervision, to provide reasonable assurance regarding the reliability of financial reporting and the preparation of financial statements for external purposes in accordance with generally accepted accounting principles;
 - (c) Evaluated the effectiveness of the registrant's disclosure controls and procedures and presented in this report our conclusions about the effectiveness of the disclosure controls and procedures, as of the end of the period covered by this report based on such evaluation; and
 - (d) Disclosed in this report any change in the registrant's internal control over financial reporting that occurred during the registrant's most recent fiscal quarter (the registrant's fourth fiscal quarter in the case of an annual report) that has materially affected, or is reasonably likely to materially affect, the registrant's internal control over financial reporting; and
- 5. The registrant's other certifying officer and I have disclosed, based on our most recent evaluation of internal control over financial reporting, to the registrant's auditors and the audit committee of the registrant's board of directors (or persons performing the equivalent functions):
 - (a) All significant deficiencies and material weaknesses in the design or operation of internal control over financial reporting which are reasonably likely to adversely affect the registrant's ability to record, process, summarize and report financial information; and
 - (b) Any fraud, whether or not material, that involves management or other employees who have a significant role in the registrant's internal control over financial reporting.

Date: February 10, 2023

/s/ JAMES W. PETERS

Name: James W. Peters Title: Executive Vice President and Chief Financial Officer Certifications Pursuant to 18 U.S.C. Section 1350, as Adopted Pursuant to Section 906 of the Sarbanes-Oxley Act of 2002

In connection with the Annual Report on Form 10-K of Whirlpool Corporation ("Whirlpool") for the period ended December 31, 2022 as filed with the Securities and Exchange Commission on the date hereof (the "Report"), Marc R. Bitzer, as Chief Executive Officer of Whirlpool, and James W. Peters, as Chief Financial Officer of Whirlpool, each hereby certifies, pursuant to 18 U.S.C. Section 1350, as adopted pursuant to Section 906 of the Sarbanes-Oxley Act of 2002, that, to his knowledge:

- 1. The Report fully complies with the requirements of Section 13(a) or 15(d) of the Securities Exchange Act of 1934; and
- 2. The information contained in the Report fairly presents, in all material respects, the financial condition and results of operations of Whirlpool.

/s/ MARC R	BITZER
Name:	Marc R. Bitzer
Title:	Chairman of the Board, President and Chief Executive Officer
Date:	February 10, 2023
/s/ JAMES V	V. PETERS
/s/ JAMES V Name:	V. PETERS James W. Peters